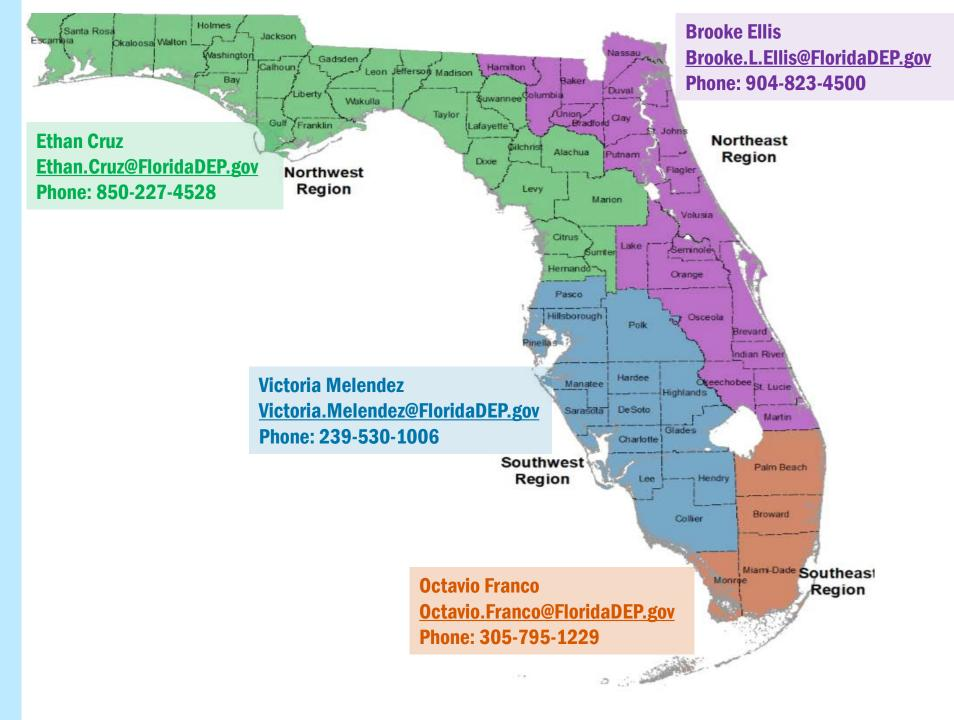




Our Coordinators





Clean Boating Programs



Clean Boating Programs promote a clean marine environment and help improve water quality. These programs encourage the prevention and reduction of water pollution.



- Clean Vessel Act
- Clean Marina
- Clean & Resilient
- Clean Boater

Provides funds to marinas for pumpout equipment

Assist marinas with implementing Best Management Practices

Builds on the Clean Marina and promotes resilient operations

Educational program for the boating community



What is the Clean Marina Program?

A voluntary designation program that stresses environmental and managerial best management practices (BMPs) that exceed regulatory requirements. Marinas, boatyards and retailers are encouraged to incorporate these BMPs at their facilities to:

- ✓ Reduce pollution and improve waterways
- ✓ Protect fish and wildlife habitat
- **✓** Promote environmentally sound practices



What are BMPs?

Activities and strategies that help prevent or reduce water pollution. Examples:











Emergencies

- Hurricane plan
- Review hurricane procedures with staff
- Post up-to-date emergency numbers
- Keep fire extinguishers available
- Train staff

Storage Tanks

- Promote use of fuel guards
- Provide collection site for used absorbents
- Inspect tanks regularly
- Prohibit detergents and emulsifiers on fuel spills

Hazardous Waste

- Keep records for three years
- Keep hazardous waste in drums or containers that are clearly label
- Do not store large amounts of hazardous materials

Fish Waste

- Educate boaters
- Establish fishcleaning stations with trash receptacles
- Encourage boaters to dispose fish guts offshore

Sewage

- Install pumpout connections at convenient locations
- Develop regular inspections
- Post signage for proper disposal
- Encourage boaters to use shore-side facilities



Criteria Needed for Designation



Environmental Management

- Compliance with all regulatory requirements
- Trains marina staff
- Protects sensitive habitats
- Initiates and promotes sustainability



Environmental Quality

- Marina is clean with no signs of oil sheen, sewage or litter
- Discharge of raw sewage prohibited
- Promote eco-friendly cleaner
- Educate Boaters



Environmental Services

- Clean restrooms
- Docks and grounds well-maintained
- Provide pumpout services
- Distribute educational materials to boaters



What is Clean & Resilient?

This Gulf of Mexico Alliance (GOMA) initiative program complements Clean Marina practices already in place and provides additional recommendations to strengthen local marinas' ability to withstand natural and human-made disasters.

"Resilience is the capacity of human and natural/physical systems to adapt to and recover from change."

Gulf of Mexico Alliance's Coastal Community Resiliency Team



Resiliency at Marinas

- Emergency planning
- Evacuation procedures
- Design and siting
- Floating docks
- Concrete docks
- Removable docks
- Reinforced dry stack



- Removable equipment
- Natural shorelines
- Underground fuel tanks
- Underground utilities
- Trained dedicated staff
- Stormwater management
- Sewage handling



Clean & Resilient Goals

To achieve designation, Clean & Resilient Marinas selectively implement a set of criteria designed to:

- 1. Protect human life and safety
- 2. Reduce exposure of structures on water and land to damage
- 3. Reduce exposure of boats to damage
- 4. Minimize damage to property that cannot be relocated
- 5. Resume business operations as quickly as possible





Clean & Resilient BMPs











Marina Siting

- Piers and docks extend into naturally deep waters
- Fuel tanks are located onshore
- Dry storage racks are adequately anchored to bear hurricane winds

Emergency Preparedness

- Have active Emergency Preparedness Team
- Boat owners' requirements defined in case of emergency
- Require boaters to carry insurance

Evacuation

- Have active evacuation plan for hurricanes
- Ability to mobilize large number of boats in short amount of time
- Established wet slip evacuation procedures

Stormwater & Erosion

- Stormwater treated for pollutant removal onsite
- Natural erosion protection is used where possible to limit damage to shoreline

Education & Outreach


- No-wake zones are clearly defined
- Provide boaters educational materials on proper boat cleaning
- Post clearly labeled facility and vicinity maps with evacuation routes




Florida Clean & Resilient Marinas



Florida encourages currently designated facilities to add the extra level of resiliency to their certification. We have designed a flag specific for it. The designation process is the same as the Clean Marina, but with additional levels of Best Management Practices the facility must implement. These are listed in Part 3 of our CMAP.





The GOMA team created resilient guidebooks. For a more detailed review of the resilient steps, visit our website:

- Guidebook "At A Glance"
- Policy Guide
- Volume I Marina Guidebook
- Volume II: Appendices



Benefits to Being Designated

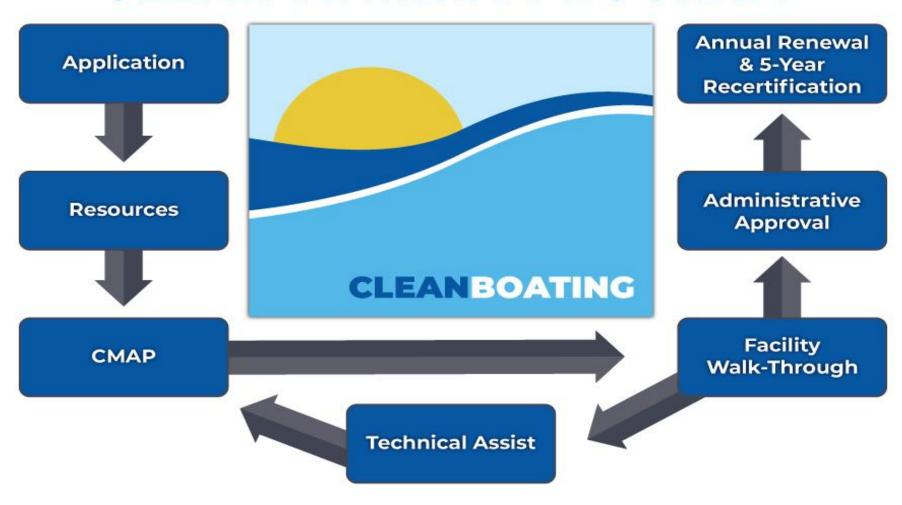
- ✓ State Lands discount
- ✓ Certificate & flag to display
- ✓ Grant funds for pumpouts
- **✓** Spill clean-up supplies
- ✓ Listed on DEP website
- ✓ Attract and keep customers

- ✓ Technical Assistance
- **✓** Compliance Assistance
 - Stormwater regulations
 - Wastewater regulations
 - Hazardous waste
 - Storage tanks



Designation Process

CLEAN MARINA PROGRAM





For Designation, Facilities Must ...

Complete an application.

Provides the applicant contact information and permit numbers.

Complete a Clean Marina Action Plan (CMAP).

A self-assessment of your facility, verifying what activities are performed at the property.

- Clean Marina completes Parts 1 & 2
- Clean & Resilient completes Parts 1, 2 & 3

Incorporate BMPs.

- Must implement 60% of BMPs; 50% for Resilient
- Site visit will be conducted to verify





For Designation be 100% Compliance

Prior to designation, the program will send a request to DEP regulatory staff to conduct a file review with:

- State Lands
- Storage Tanks
- National Pollutant Discharge Eliminations System (NPDES)
- Hazardous Waste
- Environmental Resource Permit (ERP)




What is Compliance?

Compliance is verification that all leases, fees, reporting, registrations, and permits are current.

- ✓ State Lands Lease Must pass inspection and be current with fees and reporting.
- ✓ Storage tanks Must pass inspection and be current with fees.
- ✓ NPDES Must pass inspection and be current with reporting if applicable
- ✓ Hazardous waste Must be maintain records for at least three consecutive years
- **✓** ERP For current construction must have valid permit on file



Designated Facilities Receive







Educational Signs

MARINA ENVIRONMENTAL **POLICIES**

Marina management encourages all vessel owners to follow the marina's environmental policies and best management practices provided below.

ENGINE & BILGES

- · Use absorbent bilge pads to soak up oil and fuel.
- Dispose of oil, gasoline and diesel according to marina policies.
- Do not discharge bilge water if there is sheen in it.
- Do not dispose of any fuels, used oil or oil filters in marina waste containers.
- Contact management for the nearest recycling locations for authorized disposal containers.
- · Dispose of used batteries according to marina policies.
- · Do not dispose of batteries in marina waste containers.

PAINT, VARNISH & CHEMICALS

- · Limit the amount of open solvents or paints on dock.
- Always mix paints and epoxy over tarp.
- · Always use drip pan and drop cloth.
- · Spray painting is not allowed within the marina.
- · Purchase paint or chemicals only in quantities needed for a specific project. Do not dispose of paints or solvents in marina waste
- Contact management for nearest recycling and disposal
- · Do not store fuels or solvents on docks or finger piers.

SURFACE PREPARATION

- Use biodegradable cleaners and teak cleaners.
- Use tarps to capture all scrapings, debris and drips.
- · Stretch tarps between side of boat and dock when working over the water.
- · Vacuum dust and debris every time you move the tarp
- Reverse the boat in the slip to work on the far side.

- Never discharge untreated sewage directly overboard.
- Store sewage in holding tanks and dispose of properly at the pumpout station.
- · Ensure MSD Type I or Type II systems work properly and discharge only when underway.
- · Do not discharge any sewage, even treated sewage, while moored in the marina.

SOLID WASTE DISPOSAL

- · Recycle aluminum, plastic, paper and glass.
- Dispose of all garbage in proper shoreside receptacles.
- Let empty paint cans dry thoroughly before placing in waste containers
- · Do not throw fish remains overboard.

ALL HAZARDOUS WASTE MUST BE DISPOSED OF PROPERLY. CONTACT MARINA MANAGEMENT FOR MORE INFORMATION.







PREVENT WATER POLLUTION BY **KEEPING YOUR BILGES CLEAN**

- Never drain engine oil into the bilge.
- Repair engine and tank leaks immediately.
- Disable automatic bilge pumps while completing repairs.
- Use bilge socks or other absorbent material to ensure all oil is removed from bilge before discharging.
- Always dispose of used oil at an approved waste reception facility.

You are responsible for any pollution from your vessel, including fines and cleanup costs.





percent.

FUELING

When Fueling Remember Your

Best Management Practices

Always monitor your fueling operation.

Block spill access to water with buckets,

Clean up any spills immediately with

Don't top off your tank - only fill to 90

separators and whistling vents.

WARNING: It is illegal to discharge oil or hazardous

substances into U.S. waters. (33 U.S.C. 1321 (b) (3))

absorbent pads and rings.

Equip your vessel with fuel/air

You can incur a substantial civil penalty for each

incident, regardless of the amount spilled.

absorbent materials.







Environmental Spill Materials



Spill Kits



Bilge Socks



Containment Boom



Boater Education and Outreach Events


- We attend boat shows to educate the boating community.
- We conduct workshops to help the marinas.
- We attend and encourage the boating community to attend cleanup events to help collect and properly dispose of marine debris.
- We participate and publicize other environmental events such as National Estuaries Day and Florida Oceans Day.



Boater Outreach Materials









WHAT IS THE CLEAN VESSEL ACT?

The primary goal of the federal Clean Vessel Act{CVA} is to reduce sewage discharge from recreational boats that can foul water and seriously affect human and aquatic health. Congress passed the CVA in 1992 after determining there were too few onshore sewage disposal facilities to accommodate recreational boaters.

The CVA provides funds to states to construct, renovate, operate and maintain pumpout stations and pumpout boats. Since 1994, the Florida Department of Environmental Protection has awarded millions of dollars in CVA grants, creating more than 500 pumpout facilities throughout the state.


WHAT CAN I DO TO REDUCE SEWAGE DISCHARGE INTO WATERS?

- Use marina pumpout facilities and waste dump receptacles.
- Use onshore public restrooms and showers whenever possible.
- Make sure that waste does not go directly into the
 waster
- If you have a flow-through treatment system Type I or Type II Marine Sanitation Device (MSD) – ensure it is working properly and that all waste goes through the system.
- Install a holding tank Type III MSD and pump it out at one of hundreds of pumpout stations available throughout the state.
- If you have a Type III MSD, make sure the Y-valve is securely connected to the holding tank so there is no discharge of raw sewage.
- Do not dispose of fats, solvents, oil, emulsifiers, disinfectants, paints, poisons, phosphates or diapers in your MSD.
- Use enzyme-based products in your holding tank instead of deodorizers and disinfectants, which can harm a quatic life.
- Encourage marinas to provide convenient pumpout stations or pumpout vessels.


FloridaDEP.gov/CleanVessel




Educational Books for Youth



Future Boaters



Invasives



Water Pollution



Clean Boating Programs Successes

- 323 Clean Marinas
- 48 Clean Boatyards
- 23 Clean Marine Retailers
- 27 Clean & Resilient Marinas

- 601 Pumpout Projects
- 38 million gallons sewage pumpout
- > 80,000 boater habits distributed



























Marina Industries





Our Partners

Partners help with:

- Outreach and education
- Mentoring marina staff
- Providing environmental clean-up materials

- Providing pumpout equipment
- Distributing educational publications
- Site visits for marina designations
- Technical assistance

