Florida Forever Program Funding Status *

As of October 31, 2021

Agency		Percent Distribution [6]	A	Appropriation [3]		Expenditures as of 10/31/21	Acres	Co	Approved ommitments [1]	Acres		Anticipated Acquisitions	Acres
DEP-State Lands	[7][8]	35.00%	\$	1,216,656,172.00	\$	1,074,609,810.76	398,708.95	\$	42,235,057.57	14,624.85	\$	171,770,693,76	87,088.31
Surplus Land Sales Proceeds (Non-	[-][-]	22,0070	Ψ	1,210,000,172100	_	1,071,002,010170	2,0,,,,,,,,	Ψ	12,200,007107	11,021100	Ψ.	171,770,000	07,000.01
Conservation)	[8]		\$	40,000,000.00	\$	40,000,000.00	35,962.44						
DACS-Rural and Family Lands	[~]		-	,,	Ť	,,	00,200111						
Protection Program			\$	40,000,000.00	\$	40,000,000.00	27,423.35						
Surplus Land Sales Proceeds													
(Conservation)	[7]												
Babcock Ranch	[4]		\$	309,404,572.05	\$	309,404,572.05	67,618.81						
Harbor Branch	[5]		\$	18,000,000.00	\$	18,000,000.00	135.77						
Florida Communities Trust		21.00%	\$	628,972,664.00	\$	611,663,050.19	50,649.86	\$	-	-	\$	5,648,005.60	407.91
Working Waterfronts Program	[6]	2.50%	\$	13,369,100.00	\$	7,064,020.09	8.18	\$	-	-	\$	650,000.00	2.02
DED D & Dl.		1.500/	•	40 722 571 77	•	40 722 571 77	7 700 05						
DEP-Rec & Parks FRDAP		1.50% 2.00%	\$ \$	40,722,571.77 64,348,784.49	\$ \$	40,722,571.77 49,987,423.57	7,780.05	\$	12,717,750.00		e.	798,600.00	
Greenways and Trails		1.50%	\$	40,725,000.00	\$	49,587,423.57	2,573.33	\$	12,/1/,/50.00	-	\$ \$	/98,000.00	-
Greenways and Trans		1.30 70	Þ	40,723,000.00	Þ	40,376,230.30	2,373.33	J	-	-	Þ	-	-
DEP-Office of Water Policy	[8]		\$	20,000,000.00	\$	20,000,000.00	-						
FWCC		1.50%	\$	41,122,275.00	\$	41,122,275.00	13,324.86						
DACS-Florida Forest Service		1.50%	\$	41,091,185.51	\$	40,609,894.59	19,776.57	\$	-	-	\$	332,975.00	163.40
Rural and Family Lands													
Protection Program	[6]	3.50%	\$	11,025,000.00	\$	11,025,000.00	5,599.41						
DEP-Aid to WMD		30.00%	\$	934,500,000.00	\$	933,352,241.90	255,331.40	\$	_	_	\$	1,147,758.10	654.00
NWFWMD		7.50%	\$	70,087,500.00	\$	70,087,500.00	21,593.48					, , ,	
SFWMD	[2]	35.00%	\$	277,075,000.00	\$	277,075,000.00	15,231.94						
SJRWMD		25.00%	\$	233,625,000.00	\$	233,625,000.00	89,584.82						
SRWMD		7.50%	\$	70,087,500.00	\$	70,087,500.00	68,809.62						
SWFWMD		25.00%	\$	233,625,000.00	\$	232,477,241.90	60,111.54	\$	-	_	\$	1,147,758.10	654.00
SFWMD- Everglades	[2]		\$	50,000,000.00	\$	50,000,000.00							
TOTAL		100.00%	\$	3,459,937,324.82	\$	3,278,139,096.42	884,892.98	\$	54,952,807.57	14,624.85	\$	180,348,032.46	88,315.64

^{*} Includes Florida Forever appropriations funded in the Florida Forever Trust Fund, General Revenue and Land Acquisition Trust Fund

Remaining Florida Forever Appropriation as of October 31, 2021 is \$181,798,228.40

\$40M of the appropriation amount was spending authority supported by the proceeds from surplus land sales as referenced in note [8]

Please Note: Pursuant to F.S. 259.105 (3)(a)-(h), some of the expenditures above include capital project expenditures as well as expenditures for the acquisition of land.

Numbered footnote references above can be found on the following page.

Production Date: 11/12/2021



Florida Forever Status

As of October 31, 2021

Footnotes:

- [1] Projects approved by the Board of Trustees, Water Management District Boards, approved grant awards by the Florida Communities Trust Board or DEP/Division of Recreation & Parks/FRDAP.
- [2] SFWMD \$50M reduction is for transfer to the Save Our Everglades Trust Fund. Additionally, SFWMD-Everglades \$50M does not reflect acres as transaction was a transfer to the Save Our Everglades Trust Fund.
- [3] The appropriation for each agency is based on the life to date amount appropriated by the Legislature each fiscal year, as well as adjustments to appropriation. A breakdown of adjustments to appropriation is reflected on the individual sheets for each Fiscal Year Appropriation.
- [4] 2006-2007 Special Appropriation for Babcock Ranch.
- [5] 2008-2009 Special Appropriation used for Harbor Branch
- [6] Beginning 2008-2009 Percent Distribution adjusted and the addition of the Rural and Family Lands Protection Program and Stan Mayfield Working Waterfronts Program.
- [7] 2013-2014 Division of State Lands received a \$60M Florida Forever Trust Fund Appropriation (\$50M is funded with cash proceeds from the sale of surplus conservation lands and \$10M is funded with cash from the Land Acquisition Trust Fund) and a \$10M General Revenue Appropriation. GAA 1544. The Legislature reverted the \$10M in GR the following year and appropriated \$10M in Florida Forever for the Water Management Districts (Appropriated in the Office of Water Policy). In addition, \$49M of the \$50M Appropriation was reverted in March 2015 and the remaining \$1M Appropriation was reverted in June 2016 as there were no surplus conservation lands sold to support the appropriation.
- [8] 2014-2015 Division of State Lands received a \$42.5M Florida Forever Trust Fund Appropriation (\$40M is funded with cash proceeds from the sale of surplus non-conservation lands, \$2.5M is funded with cash from the Conservation and Recreation Lands Trust Fund and the Land Acquisition Trust Fund) and a \$10M General Revenue Appropriation. GAA 1583; In addition, the Office of Water Policy received a \$20M Florida Forever Trust Fund Appropriation provided to the Water Management Districts for land acquisitions. Section 56.

Production Date: 11/12/2021

Actual Cash Expenditures As of October 31, 2021

						Annua	l Actual Cash I	Expenditures						
Agency	Jul-01 to Jun-0	2 Jul-02 to	Jun-03	Jul-03 to Jun-04	Jul-04 to Jun-05	Jul-05 to Jun-06	Jul-06 to Jun-07	Jul-07 to Jun-08	Jul-08 to Jun-09	Jul-09 to Jun-10	Jul-10 to Jun-11	Jul-11 to Jun 12	Jul-12 to Jun-13	Jul-13 to Jun-14
DEP - State Lands	\$ 83,192,58	4.04 \$ 162,8	95,292.01	\$ 50,898,924.40	\$ 91,662,704.30	\$ 116,705,240.69	\$ 127,615,626.98	\$ 126,898,317.60	\$ 42,077,562.17	\$ 12,521,858.35	\$ 4,061,718.37	\$ 10,078,291.27	\$ 6,773,426.01	\$ 14,527,529.58
Surplus Land Sales Proceeds (Non- Conservation)														
DACS-Rural and Family Lands Protection Program														
Surplus Land Sales Proceeds (Conservation)														s _
Babcock Ranch							S 309,404,572,05							
Harbor Branch							,,			\$ 18,000,000.00				
Florida Communities Trust	s 6,782,34	3.88 S 97.5	26,066,44	S 73,292,771.84	s 61,993,563,67	s 79,468,914,05	S 90,277,121,85	s 50,355,295,27	S 72,816,156,83	S 24,463,251,48	S 17,589,725,32	S 4,740,203,80	\$ 7,119,698,75	S 2,794,649,50
Working Waterfronts Program								, , , , , , , , , , , , , , , , , , , ,	\$ 3,039.25	\$ 5,233,672.18	S 12,200.00	s -	\$ 4,250.25	\$ 6,699.00
DEP - Rec & Parks	\$ 2,678,86	0.46 \$ 7,7	76,545.90	\$ 4,825,100.97	\$ 6,911,530.17	\$ 661,868.46	\$ 5,263,088.35	S 80,232.61	\$ 140,465.20	\$ 3,008,330.45	\$ 3,226,431.32	\$ 893,620.21	\$ 57,190.15	\$ 19,711.84
FRDAP	S	- S 2,0	99,265.92	\$ 4,238,044.91	\$ 3,746,559.34	\$ 4,961,622.54	\$ 5,027,700.63	\$ 10,370,726.65	\$ 6,114,772.25	\$ 5,006,530.24	\$ 3,667,373.13	S -	\$ 300,000.00	
Greenways and Trails	S	- \$ 5,5	71,369.96	\$ 1,801,068.69	\$ 666,330.66	s 1,541,937.62	\$ 2,364,508.75	\$ 21,307,874.36	\$ 1,256,455.09	\$ 697,504.60	\$ 3,071,051.20	\$ 24,235.70	\$ 6,884.60	s 4,450.31
DEP - Office of Water Policy														
FWCC	\$ 568,44	0.35 \$ 1,7	59,423.88	\$ 9,289,723.58	\$ 356,184.19	\$ 451,186.83	\$ 8,504,965.19	\$ 12,092,802.26	\$ 1,000,957.41	\$ 5,317,506.11	\$ 49,540.05	\$ 742,640.89	\$ 13,523.13	s -
DACS - Florida Forest Service	\$ 970,28	2.53 S 4,9	41,951.80	\$ 1,369,789.06	\$ 10,410,254.42	\$ 1,597,364.27	\$ 1,330,003.98	\$ 4,391,910.20	\$ 6,060,064.24	\$ 6,178,506.28	\$ 629,331.90	\$ 1,718,966.59	\$ 16,298.40	\$ 158,117.50
Rural & Family Lands Protection Program									s -	s 1,420,466.75	\$ 7,507,118.09	s 13,871.21	s -	\$ 83,159.01
NWFWMD	s 6,393,11	5.81 S 3	90,428.78	\$ 1,603,594.00	\$ 4,037,957.77	\$ 16,639,324.42	\$ 4,146,405.24	\$ 10,715,955.83	S 10,998,676,60	\$ 9,601,797.09	S 3,620,103.01	\$ 889,109.36	S 96,500,00	\$ 328,440.00
SFWMD	\$ 25,000,00		63,453.33	\$ 3,138,291.69	\$ 67,644,223.17	\$ 73,202,503.22	\$ 42,720,465.61	\$ 19,601,624.96	\$ 44,184,049.27	\$ 620,221.06	\$ 14,505,327.06	\$ 5,250.00	\$ 74,425.00	s -
SJRWMD	\$ 12,195,16	6.62 \$ 11,2	59,349.97	\$ 9,378,753.57	\$ 22,714,850.07	\$ 6,360,269.17	\$ 55,729,213.66	\$ 64,895,596.63	\$ 32,096,058.13	\$ 12,413,115.85	\$ 6,099,357.63	\$ 368,501.40	\$ 114,767.30	
SRWMD	\$ 9,512,32	9.88 \$ 4,7	53,675.35	\$ 3,207,622.96	\$ 5,874,703.81	\$ 592,192.00	\$ 14,375,943.15	\$ 8,640,324.90	\$ 11,357,254.96	\$ 2,309,784.70	\$ 7,242,213.60	\$ 138,000.00	\$ 20,825.08	s -
SWFWMD	\$ 2,818,82	6.45 \$ 4,9	72,254.26	\$ 47,245,827.39	\$ 27,730,713.04	\$ 26,931,575.76	\$ 4,827,147.42	\$ 55,215,654.25	\$ 11,727,510.65	\$ 677,068.11	\$ 28,268,137.69	\$ 7,723,921.86	\$ 2,006,646.38	\$ 15,957.89
Actual Expenditures	s 150,111,95	0.02 \$ 340,3	09,077.60	\$ 210,289,513.06	\$ 303,749,574.61	\$ 329,113,999.03	\$ 671,586,762.86	s 384,566,315.52	\$ 239,833,022.05	\$ 107,469,613.25	\$ 99,549,628.37	\$ 27,336,612.29	\$ 16,604,435.05	s 17,938,714.63
LTD Cumulative Expenditures	\$ 150,111,95	0.02 \$ 490,4	21,027.62	\$ 700,710,540.68	\$ 1,004,460,115.29	\$ 1,333,574,114.32	\$ 2,005,160,877.18	\$ 2,389,727,192.70	\$ 2,629,560,214.75	\$ 2,737,029,828.00	\$ 2,836,579,456.37	\$ 2,863,916,068.66	\$ 2,880,520,503.71	\$ 2,898,459,218.34

Agency	Į	Jul-14 to Jun-15		Jul-15 to Jun-16		Jul-16 to Jun-17		Jul-17 to Jun-18		Jul-18 to Jun-19		Jul-19 to Jun-20		Jul-20 to Jun-21		Jul-21 to Jun-22	E	Life To Date spenditures Total
DEP - State Lands	S	18,652,238.17	S	4,608,111.06	S	27,892,825.00	\$	10,056,162.34	S	4,864,855.18	S	50,952,546.07	S	105,961,673.71	\$	1,712,323.46	S	1,074,609,810.76
Surplus Land Sales Proceeds (Non- Conservation)	s	_	s	-	s	300.00	s	15,756,411.07	s	13,569,288.41	s	10,674,000.52					s	40,000,000.00
DACS-Rural and Family Lands Protection Program	s	-	s		s	7,917,212.33	\$	27,256,481.01	s	4,826,306.66							s	40,000,000.00
Surplus Land Sales Proceeds (Conservation)	s	_	s	-														
Babcock Ranch																	S	309,404,572.05
Harbor Branch																	S	18,000,000.00
Florida Communities Trust	S	1,250,066.25	S	1,539.25	\$	2,343,890.00	\$	3,939,462.37	s	8,291,775.40	S	699,776.24	s	5,916,778.00	\$	-	S	611,663,050.19
Working Waterfronts Program	S	317,540.00	\$	(39.25)	\$	23,500.00	\$	=	\$	825.00	\$	1,453,648.66	\$	8,685.00	\$	-	S	7,064,020.09
DEP - Rec & Parks	S	509,481.79	S	772,651.41	S	2,516,686.05	S	943,838.23	\$	158,881.79	S	278,056.41	S	-			S	40,722,571.77
FRDAP									\$	99,962.14	\$	100,000.00	\$	3,230,376.74	\$	974,489.08	s	49,937,423.57
Greenways and Trails	\$	643,123.00	\$	29,283.94	\$	143,447.66	S	1,422,275.27	\$	-	S	56,877.09	S	-	\$	19,558.00	S	40,628,236.50
DEP - Office of Water Policy	S	16,984,718.00	\$	344,954.19	\$	-	\$	=	\$	-	\$	2,670,327.81	\$	-	\$	-	S	20,000,000.00
FWCC	s	-	\$	7,425.00	S	-	\$	713,806.25	\$	219,635.37	S	34,514.51	\$	-			s	41,122,275.00
DACS - Florida Forest Service	S	187,341.19	s	56,435.72	\$	3,240.00	S	39,111.88	\$	505,157.05	S	44,907.38	s	860.20	\$	-	S	40,609,894.59
Rural & Family Lands Protection Program	s	1,534,107.72	s	466,277.22	s	-	\$	-	s	-			s	-			s	11,025,000.00
NWFWMD	S	253,612.00	S		S	-	\$	-	S	250.00	S	238,354.59	\$	73,110.49	\$	60,765.01	S	70,087,500.00
SFWMD	S	-	S	-	s	-	\$	-	s	15,165.63							S	327,075,000.00
SJRWMD																	S	233,625,000.00
SRWMD	s	2,062,629.61															S	70,087,500.00
SWFWMD	s	3,038,766.87	s	92,942.17	S	5,745,148.19	S	135,245.40	s	201,623.00	s	622,733.60	s	2,479,541.52	\$	-	s	232,477,241.90
		-				-						-		_				-
Actual Expenditures	s	45,433,624.60	s	6,379,580.71	s	46,586,249.23	s	60,262,793.82	s	32,753,725.63	s	67,825,742.88	s	117,671,025.66	s	2,767,135.55	s	3,278,139,096.42
LTD Cumulative Expenditures	s	2,943,892,842.94	s	2,950,272,423.65	s	2,996,858,672.88	s	3,057,121,466.70	s	3,089,875,192.33	s	3,157,700,935.21	s	3,275,371,960.87	s	3,278,139,096.42	s	3,278,139,096.42

Actual Cash Expenditures As of October 31, 2021

Surplus Land Sales Proceeds (Non- Conservation) DACS-Rural and Family Lands Protection Program Surplus Land Sales Proceeds (Conservation) Baboco Ranch Harbor Branch Florida Communities Trust Working Waterfronts Program DEP - Rec & Parks FRDAP Greenways and Trails DEP - Office of Water Policy S	17,445.64 S 80,385.0		Oct-21 S 61,122,12	Nov-21	Dec-21	Jan-22	Feb-22	Mar-22	Apr-22	May-22	Jun-22	Fiscal Year To Date Expenditures Total S 1,712,323.46	Accounting Adjustments
Surplus Land Sales Proceeds (Non- Conservation) DACS-Raral and Family Lands Protection Program Surplus Land Sales Proceeds (Conservation) Babecck Ranch Harbor Branch Florids Communities Trust Working Waterfronts Program DEP - Rec & Parks FRDAP S 2,008.4 Greenways and Trails DEP - Office of Water Policy S			5 61,122.12										
Conservation) DACS-Raral and Family Lands Protection Program Sarplus Land Sales Proceeds (Conservation) Babcock Ranch Harbor Branch Florida Communities Trust Working Waterfronts Program DEP - Rec & Parks FRDAP S 2,008,4 Greenways and Trails EP - Office of Water Policy S	06 480 M S (24 000 T)											\$ -	
Protection Program Surplus Land Sales Proceeds (Conservation) Babcock Ranch Harbor Branch Florida Communities Trust Working Waterfronts Program DEP - Rec & Parks FRDAP \$ 2.008,4 Greenways and Trails DEP - Office of Water Policy S	AS 400.54 \$ (24.000.7)											S -	
(Conservation) Babacock Ranch Harbor Branch Orrida Communities Trust Forking Waterfronts Program EF - Rec & Parks RDAP S 2,008.4 recenways and Trails S 2,008.4	88 499.8 \$ (24.000.7)											s -	
Harbor Branch Thirdia Communities Trust Vorking Waterfronts Program DEP - Rec & Parks RIADP S 2,008,4 Tercenways and Trails EP - Office of Water Policy S	02 450 24 5 (24 000 7											s -	
Plorida Communities Trust Vorking Waterfronts Program DEP - Rec & Parks RIDAP S 2,008,4 Freenways and Trails DEP - Office of Water Policy S	09 490 94 8 (24 000 7											s -	
Vorking Waterfronts Program DEP - Rec & Parks RDAP S 2,008,4 Treenways and Trails DEP - Office of Water Policy S	09 490 94 \$ (24 000 7											S -	
DEP - Rec & Parks RDAP S 2,008,4 freenways and Trails EP - Office of Water Policy S	09 490 94 \$ (24 000 7												
RDAP \$ 2,008,4 Greenways and Trails DEP - Office of Water Policy \$	00 400 04 6 (24 000 7											S -	
Greenways and Trails DEP - Office of Water Policy \$													
DEP - Office of Water Policy \$	00,402.04 3 (34,000.7	6) \$ (1,000,000.00)										\$ 974,489.08	
			\$ 19,558.00									\$ 19,558.00	
	-	S -	s -	s -	s -	S -		s -	s -	\$ -	s -	S -	
WCC													
OACS - Florida Forest Service		- S	S -	S -	S -	S -	S -	<u> </u>	S -	\$ -	s -	S -	
Rural & Family Lands Protection Program													
	60,765.01											\$ 60,765.01	
FWMD													
JRWMD													
RWMD													
SWFWMD \$	-	S -					S -	s -	S -	s -	s -	S -	
Actual Expenditures \$ 2,186,7	86.700.49 S 46.384.2	6 S 453,370,68	S 80.680.12	s -	s -	s	s -	s -	s -	s	s -	\$ 2,767,135.55	

Florida Forever

Estimated Cash Needs for Real Estate Closings

As of October 31, 2021

	P	rojected Ca	ash	Needs (Base	ed	on Encumb	ra	nces & Anti	cip	ated Contra	ects	s)				Totals	
Agency		November		December		January		February		March		April	I	Beyond 6 Months		Dollars	%
DEP - State Lands	\$	230,463.00	\$	234,063.00	\$	39,624,038.00	\$	663,063.00	\$	230,463.00	\$	247,488.00	\$	172,776,173.33	\$	214,005,751.33	91%
Surplus Land Sales Proceeds (Non- Conservation)																	0%
DACS-Rural and Family Lands Protection Program																	0%
Surplus Land Sales Proceeds (Conservation)																	0%
Babcock Ranch																	0%
Harbor Branch																	0%
Florida Communities Trust	\$	-	s	3,232,241.81	\$	-	S	-	\$	2,415,763.79	S	_	\$	-	s	5,648,005.60	2%
Working Waterfronts Program	\$	-	\$	<u> </u>	\$	-	\$	-	\$	650,000.00	\$	-	\$	-	\$	650,000.00	0%
DEP - Rec & Parks																	0%
FRDAP	\$	250,000.00	\$	-	\$	-	\$	-	\$	-	\$	-	\$	13,266,350.00	\$	13,516,350.00	6%
Greenways and Trails	\$	-	\$	-	\$	-	\$	-	\$	-	\$	-	\$	-	\$	-	0%
DEP - Office of Water Policy															\$	-	0%
FWCC															\$	-	0%
DACS - Florida Forest Service	\$	-	\$	-	\$	-	\$	-	\$	-	\$	-	\$	332,975.00	\$	332,975.00	0%
Rural & Family Lands Protection Program																	0%
NWFWMD																	0%
SFWMD																	0%
SJRWMD																	0%
SRWMD																	0%
SWFWMD	\$	-	\$	1,147,758.10	\$	-	\$	-	\$	-	\$	-	\$	-	\$	1,147,758.10	0%
Cumulative																	
Expenditures	\$	3,278,139,096.42	\$	3,282,753,159.33	\$	3,322,377,197.33	\$	3,323,040,260.33	\$	3,326,336,487.12	\$	3,326,583,975.12	\$	3,512,959,473.45	\$	235,300,840.03	100%
	\$	-															
Projected Expenditures	\$	480,463.00	\$	4,614,062.91	\$	39,624,038.00	\$	663,063.00	\$	3,296,226.79	\$	247,488.00	\$	186,375,498.33	\$	235,300	,840.0

Remaining Florida Forever Appropriation as of October 31, 2021 is \$181,798,228.40

Florida Forever
Fiscal Year 2000-2001 Appropriation

Agency	Percent Distribution	Appropriation	Expenditures	Balance
DEP-State Lands	35.00%	\$ 105,000,000.00	\$ 105,000,000.00	\$ -
Florida Communities				
Trust	22.00%	\$ 72,000,000.00	\$ 72,000,000.00	\$ -
DEP-Rec & Parks	1.50%	\$ 4,500,000.00	\$ 4,500,000.00	\$ -
FRDAP	2.00%	\$ -	\$ -	\$ -
Greenways and Trails	1.50%	\$ 4,500,000.00	\$ 4,500,000.00	\$ -
FWCC	1.50%	\$ 4,500,000.00	\$ 4,500,000.00	\$ -
DACS-Florida Forest				
Service	1.50%	\$ 4,500,000.00	\$ 4,500,000.00	\$ -
DEP-Aid to WMD	35.00%	\$ 105,000,000.00	\$ 105,000,000.00	\$ -
NWFWMD	7.50%	\$ 7,875,000.00	\$ 7,875,000.00	\$ -
SFWMD	35.00%	\$ 11,750,000.00	\$ 11,750,000.00	\$ -
SJRWMD	25.00%	\$ 26,250,000.00	\$ 26,250,000.00	\$ -
SRWMD	7.50%	\$ 7,875,000.00	\$ 7,875,000.00	\$ -
SWFWMD	25.00%	\$ 26,250,000.00	\$ 26,250,000.00	\$ -
SFWMD-Everglades		\$ 25,000,000.00	\$ 25,000,000.00	\$ -
TOTAL	100.00%	\$ 300,000,000.00	\$ 300,000,000.00	\$ -

Florida Forever Fiscal Year 2001-2002 Appropriation

Agency	Percent Distribution		Appropriation		Expenditures	Balance
DEP-State Lands	35.00%	\$	105,000,000.00	\$	105,000,000.00	\$ -
Florida Communities	22.0070	-	100,000,000.00	Ψ	100,000,000	•
Trust	22.00%	\$	66,000,000.00	\$	66,000,000.00	s -
DEP-Rec & Parks [1]	1.50%	\$	4,497,571.77	\$	4,497,571.77	\$ -
FRDAP [1][2][3]	2.00%	\$	5,443,109.29	\$	5,443,109.29	\$ -
Greenways and Trails	1.50%	\$	4,500,000.00	\$	4,500,000.00	\$ -
FWCC	1.50%	\$	4,500,000.00	\$	4,500,000.00	\$ -
DACS-Florida Forest						
Service	1.50%	\$	4,500,000.00	\$	4,500,000.00	\$ -
DEP-Aid to WMD	35.00%	\$	105,000,000.00	\$	105,000,000.00	\$ -
NWFWMD	7.50%	\$	7,875,000.00	\$	7,875,000.00	\$ -
SFWMD	35.00%	\$	11,750,000.00	\$	11,750,000.00	\$ -
SJRWMD	25.00%	\$	26,250,000.00	\$	26,250,000.00	\$ -
SRWMD	7.50%	\$	7,875,000.00	\$	7,875,000.00	\$ -
SWFWMD	25.00%	\$	26,250,000.00	\$	26,250,000.00	\$ -
SFWMD-Everglades		\$	25,000,000.00	\$	25,000,000.00	\$ -
TOTAL	100.00%	\$	299,440,681.06	\$	299,440,681.06	\$ -

^[1] February 2003 Reversion of Appropriation: DRP \$2,428.23 - FRDAP \$5,802.02 (Total \$8,230.25)

TOTAL REVERSION OF APPROPRIATION DRP - \$2,428.23 FRDAP - \$556,890.71

^[2] September 2005 Reversion of Appropriation: FRDAP \$533,475.05[3] September 2006 Reversion of Appropriation: FRDAP \$17,613.64

Florida Forever Fiscal Year 2002-2003 Appropriation

Agency	Percent Distribution	Appropriation	Expenditures	Balance
DEP-State Lands	35.00%	\$ 105,000,000.00	\$ 105,000,000.00	\$ -
Florida Communities Trust	22.00%	\$ 66,000,000.00	\$ 66,000,000.00	\$ -
DEP-Rec & Parks	1.50%	\$ 4,500,000.00	\$ 4,500,000.00	\$ -
FRDAP [1][2][3]	2.00%	\$ 4,635,700.57	\$ 4,635,700.57	\$ -
Greenways and Trails	1.50%	\$ 4,500,000.00	\$ 4,500,000.00	\$ -
FWCC	1.50%	\$ 4,500,000.00	\$ 4,500,000.00	\$ -
DACS-Florida Forest				
Service	1.50%	\$ 4,500,000.00	\$ 4,500,000.00	\$ -
DEP-Aid to WMD	35.00%	\$ 105,000,000.00	\$ 105,000,000.00	\$ -
NWFWMD	7.50%	\$ 7,875,000.00	\$ 7,875,000.00	\$ -
SFWMD	35.00%	\$ 36,750,000.00	\$ 36,750,000.00	\$ -
SJRWMD	25.00%	\$ 26,250,000.00	\$ 26,250,000.00	\$ -
SRWMD	7.50%	\$ 7,875,000.00	\$ 7,875,000.00	\$ -
SWFWMD	25.00%	\$ 26,250,000.00	\$ 26,250,000.00	\$ -
TOTAL	100.00%	\$ 298,635,700.57	\$ 298,635,700.57	\$ -

[1] February 2004 Reversion of Appropriation: FRDAP \$4,662.31
[2] September 2005 Reversion of Appropriation: FRDAP \$791,817.81
[3] September 2006 Reversion of Appropriation: FRDAP \$567,819.31

TOTAL REVERSION OF APPROPRIATION FRDAP - \$1,364,299.43

Florida Forever

Fiscal Year 2003-2004 Appropriation

Agency	Percent Distribution	Appropriation	Expenditures	Balance	
DEP-State Lands [1]	35.00%	\$ 34,072,000.00	\$ 34,072,000.00	\$	-
Florida Communities Trust [4]	22.00%	\$ 65,999,999.70	\$ 65,999,999.70	\$	-
DEP-Rec & Parks	1.50%	\$ 4,500,000.00	\$ 4,500,000.00	\$	-
FRDAP [2][3][4][5][6]	2.00%	\$ 5,464,459.17	\$ 5,464,459.17	\$	-
Greenways and Trails	1.50%	\$ 4,500,000.00	\$ 4,500,000.00	\$	-
FWCC	1.50%	\$ 4,500,000.00	\$ 4,500,000.00	\$	-
DACS-Florida Forest					
Service	1.50%	\$ 4,500,000.00	\$ 4,500,000.00	\$	-
DEP-Aid to WMD	35.00%	\$ 105,000,000.00	\$ 105,000,000.00	\$	-
NWFWMD	7.50%	\$ 7,875,000.00	\$ 7,875,000.00	\$	-
SFWMD	35.00%	\$ 36,750,000.00	\$ 36,750,000.00	\$	-
SJRWMD	25.00%	\$ 26,250,000.00	\$ 26,250,000.00	\$	-
SRWMD	7.50%	\$ 7,875,000.00	\$ 7,875,000.00	\$	-
SWFWMD	25.00%	\$ 26,250,000.00	\$ 26,250,000.00	\$	-
TOTAL	100.00%	\$ 228,536,458.87	\$ 228,536,458.87	\$	-

[1] DSL's Florida Forever 4th Series was appropriated as follows: From Florida Preservation 2000 Trust Fund \$70,928,000; From Florida Forever Trust Fund \$34,072,000 - GAA 1518A

[2] February 2005 Reversion of Appropriation: FRDAP \$251,143.00 $\,$

[3] September 2005 Reversion of Appropriation: FRDAP \$1,497.97

[4] September 2006 Reversion of Appropriation: FRDAP \$5,746.55 - FCT \$.30

[5] August 2007 Reversion of Appropriation: FRDAP \$276,741.91[6] August 2008 Reversion of Appropriation: FRDAP \$411.40

TOTAL REVERSION OF APPROPRIATION

FRDAP - \$535,540.83

DCA - \$.30

Florida Forever Fiscal Year 2004-2005 Appropriation

Agency	Percent Distribution		Appropriation		Expenditures		Balance
DEP-State Lands [1]	25.000/	0	111 000 000 00	•	111 000 000 00	0	
	35.00%	\$	111,900,000.00	\$	111,900,000.00	\$	-
Florida Communities							
Trust	22.00%	\$	66,000,000.00	\$	66,000,000.00	\$	-
DEP-Rec & Parks	1.50%	\$	4,500,000.00	\$	4,500,000.00	\$	-
FRDAP [2]	2.00%	\$	5,908,221.19	\$	5,908,221.19	\$	-
Greenways and Trails	1.50%	\$	4,500,000.00	\$	4,500,000.00	\$	-
FWCC	1.50%	\$	4,500,000.00	\$	4,500,000.00	\$	-
DACS-Florida Forest							
Service	1.50%	\$	4,500,000.00	\$	4,500,000.00	\$	-
DEP-Aid to WMD	35.00%	\$	105,000,000.00	\$	105,000,000.00	\$	-
NWFWMD	7.50%	\$	7,875,000.00	\$	7,875,000.00	\$	-
SFWMD	35.00%	\$	36,750,000.00	\$	36,750,000.00	\$	-
SJRWMD	25.00%	\$	26,250,000.00	\$	26,250,000.00	\$	-
SRWMD	7.50%	\$	7,875,000.00	\$	7,875,000.00	\$	-
SWFWMD	25.00%	\$	26,250,000.00	\$	26,250,000.00	\$	-
TOTAL	100.00%	\$	306,808,221.19	\$	306,808,221.19	\$	-

^[1] DSL's Florida Forever 5th Series consist of the \$105,000,000 - their 35% distribution for Florida Forever and \$6,900,000 for the land sale of Timber Island.

TOTAL REVERSION OF APPROPRIATION FRDAP - \$91,778.81

Appropriation is funded with cash transferred from General Revenue - \$263,100,000 and the P2000 Trust Fund - \$36,900,000 (GAA - 1584A).

^[2] August 2008 Reversion of Appropriation: FRDAP \$91,778.81

Florida Forever
Fiscal Year 2005-2006 Appropriation

Agency	Percent Distribution	Appropriation	Expenditures	Balance
DEP-State Lands	35.00%	\$ 105,000,000.00	\$ 105,000,000.00	\$ -
Florida Communities		, ,		
Trust	22.00%	\$ 66,000,000.00	\$ 66,000,000.00	\$ -
DEP-Rec & Parks	1.50%	\$ 4,500,000.00	\$ 4,500,000.00	\$ -
FRDAP	2.00%	\$ 6,000,000.00	\$ 6,000,000.00	\$ -
Greenways and Trails	1.50%	\$ 4,500,000.00	\$ 4,500,000.00	\$ -
FWCC	1.50%	\$ 4,500,000.00	\$ 4,500,000.00	\$ -
DACS-Florida Forest				
Service	1.50%	\$ 4,500,000.00	\$ 4,500,000.00	\$ -
DEP-Aid to WMD	35.00%	\$ 105,000,000.00	\$ 105,000,000.00	\$ -
NWFWMD	7.50%	\$ 7,875,000.00	\$ 7,875,000.00	\$ -
SFWMD	35.00%	\$ 36,750,000.00	\$ 36,750,000.00	\$ -
SJRWMD	25.00%	\$ 26,250,000.00	\$ 26,250,000.00	\$ -
SRWMD	7.50%	\$ 7,875,000.00	\$ 7,875,000.00	\$ -
SWFWMD	25.00%	\$ 26,250,000.00	\$ 26,250,000.00	\$ -
TOTAL	100.00%	\$ 300,000,000.00	\$ 300,000,000.00	\$ -

Florida Forever

Fiscal Year 2006-2007 Appropriation

Agency	Percent Distribution	Appropriation	Expenditures	Balan	ce
DEP-State Lands	35.00%	\$ 105,000,000.00	\$ 105,000,000.00	\$	-
DSL-Babcock Ranch [1]		\$ 309,404,572.05	\$ 309,404,572.05	\$	-
Florida Communities					
Trust	22.00%	\$ 66,000,000.00	\$ 66,000,000.00	\$	-
DEP-Rec & Parks	1.50%	\$ 4,500,000.00	\$ 4,500,000.00	\$	-
FRDAP [2][3]	2.00%	\$ 5,781,105.39	\$ 5,781,105.39	\$	-
Greenways and Trails	1.50%	\$ 4,500,000.00	\$ 4,500,000.00	\$	-
FWCC	1.50%	\$ 4,500,000.00	\$ 4,500,000.00	\$	-
DACS-Florida Forest					
Service	1.50%	\$ 4,500,000.00	\$ 4,500,000.00	\$	-
DEP-Aid to WMD	35.00%	\$ 105,000,000.00	\$ 105,000,000.00	\$	-
NWFWMD	7.50%	\$ 7,875,000.00	\$ 7,875,000.00	\$	-
SFWMD	35.00%	\$ 36,750,000.00	\$ 36,750,000.00	\$	-
SJRWMD	25.00%	\$ 26,250,000.00	\$ 26,250,000.00	\$	-
SRWMD	7.50%	\$ 7,875,000.00	\$ 7,875,000.00	\$	-
SWFWMD	25.00%	\$ 26,250,000.00	\$ 26,250,000.00	\$	-
TOTAL	100.00%	\$ 609,185,677.44	\$ 609,185,677.44	\$	-

[1] August 2007 Reversion of Appropriation: Babcock Ranch \$595,427.95

[2] August 2008 Reversion of Appropriation: FRDAP \$5,617.99

[3] June 2009 Reversion of Appropriation: FRDAP \$213,276.62

TOTAL REVERSION OF APPROPRIATION DSL - Babcock Ranch - \$595,427.95 FRDAP - \$218,894.61

\$300M Appropriation for statewide land acquisition is funded with cash transferred from the Land Acquisition Trust Fund. 2006/07 GAA - 1696A

\$310M Appropriation for the acquisition of Babcock Ranch is funded with cash transferred from the Land Acquisition Trust Fund (\$15M), Water Management Land Trust Fund (\$245M) and the Conservation and Recreation Lands Trust Fund (\$50M). 2006/07 GAA, Section 31 (1)

Florida Forever Fiscal Year 2007-2008 Appropriation

Agency	Percent Distribution	Appropriation	Expenditures	Balance
DEP-State Lands	35.00%	\$ 105,000,000.00	\$ 105,000,000.00	\$ -
Florida Communities				
Trust	22.00%	\$ 66,000,000.00	\$ 66,000,000.00	\$ -
DEP-Rec & Parks	1.50%	\$ 4,500,000.00	\$ 4,500,000.00	\$ -
FRDAP	2.00%	\$ 6,000,000.00	\$ 6,000,000.00	\$ -
Greenways and Trails	1.50%	\$ 4,500,000.00	\$ 4,500,000.00	\$ -
FWCC	1.50%	\$ 4,500,000.00	\$ 4,500,000.00	\$ -
DACS-Florida Forest Service [1]	1.50%	\$ 4,498,050.00	\$ 4,498,050.00	\$ -
DEP-Aid to WMD	35.00%	\$ 105,000,000.00	\$ 105,000,000.00	\$ -
NWFWMD	7.50%	\$ 7,875,000.00	\$ 7,875,000.00	\$ -
SFWMD	35.00%	\$ 36,750,000.00	\$ 36,750,000.00	\$ -
SJRWMD	25.00%	\$ 26,250,000.00	\$ 26,250,000.00	\$ -
SRWMD	7.50%	\$ 7,875,000.00	\$ 7,875,000.00	\$ -
SWFWMD	25.00%	\$ 26,250,000.00	\$ 26,250,000.00	\$ -
TOTAL	100.00%	\$ 299,998,050.00	\$ 299,998,050.00	\$ -

[1] October 2017 - Accounting Adjustment to Reduce the DACS-FFS Appropriation (\$5.26) in order to balance Life to Date Expenditures with Treasurer Reports.

November 2017 - Accounting Adjustment to Reduce the DACS-FFS Appropriation (\$1944.74)

TOTAL REVERSION OF APPROPRIATION DACS-FFS - \$1,950.00

Florida Forever Fiscal Year 2008-2009 Appropriation As of October 31, 2021

		Percent			Expenditures					Projected	d Cash Needs				
Agency		Distribution	Appro	priation	as of 10/31/21	Nove	mber	December	January	February	March	April	Beyond 6 Months	Total	Balance
				•											
DEP-State Lands	[7]	35.00%	\$ 95,0	,000,000.00	\$ 95,000,000.00								S	95,000,000.00	
DSL-Harbor Branch			\$ 18,0	,000,000.00	\$ 18,000,000.00								S	18,000,000.00	
Florida Communities															
Trust	[2][3][6]	21.00%	\$ 59,	822,664.30	\$ 59,822,664.30								S	59,822,664.30	
Working Waterfronts															
Program	[4][6]	2.50%	\$ 5,4	494,100.00	\$ 5,494,100.00								S	5,494,100.00	
DEP-Rec & Parks		1.50%	\$ 4,	500,000.00	\$ 4,500,000.00								S	4,500,000.00	
FRDAP		2.00%		00.000,000	\$ 6,000,000.00								S	6,000,000.00	
Greenways and Trails		1.50%	S 4.	500,000.00	\$ 4,500,000.00								S	4,500,000.00	
FWCC	[1][5]	1.50%		897,275.00	\$ 4,897,275.00								S	4,897,275.00	
DACS - Florida Forest	1 11-1			, ,	,,,,,,,,,,,,,,,,,,,,,,,,,,,,,,,,,,,,,,,		***************************************		***************************************				***************************************	,,,,,,,,,,,,,,,,,,,,,,,,,,,,,,,,,,,,,,,	
Service	[1][8]	1.50%	s 4.	150,393.89	\$ 3,849,411.31	S	_	s -	s -	s -	s -	s -	\$ 300,982.58 \$	4,150,393.89	s -
Rural and Family Lands				, ,										, ,	-
Protection Program		3.50%	\$ 10,	,500,000.00	\$ 10,500,000.00								S	10,500,000.00	
DEP-Aid to WMD		30.00%	\$ 90,0	,000,000.00	\$ 90,000,000.00								\$	90,000,000.00	
NWFWMD		7.50%	S 6.	750,000.00	\$ 6,750,000.00	-	-						S	6,750,000.00	
SFWMD		35.00%		500,000.00	\$ 31,500,000.00								S	31,500,000.00	
SJRWMD		25.00%		500,000.00	\$ 22,500,000.00								S	22,500,000.00	
SRWMD		7.50%		750,000.00	\$ 6,750,000.00								\$	6,750,000.00	
SWFWMD		25.00%		500,000.00									S	22,500,000.00	
TOTAL		100.00%		864,433.19		\$	-	s -	s -	s -	s -	s -	\$ 300,982.58 \$	302,864,433.19	s -

- [1] April 2010 Accounting Adjustment to Reduce the FWCC (\$100.00) and DOF (\$344,431.11) Appropriation in order to balance Life to Date Expenditures with Treasurer Reports. This is an accounting adjustment due to a processing issue of refunds between agencies.
- [2] Accounting Adjustments (Decrease/Increase) to the FCT Appropriation in order to balance Life to Date Expenditures with Treasurer Reports. This is an accounting adjustment due to a processing issue of refunds between agencies.

April 2010 Accounting Adjustment (\$765,640.60)

May 2010 Accounting Adjustment (\$2,127.10)

August 2010 Accounting Adjustment (\$19,800)

October 2010 Accounting Adjustment (\$3,325)

November 2010 Accounting Adjustment (\$8,900)

January 2011 Accounting Adjustment (\$18,018)

February 2011 Accounting Adjustment (\$22,425) July 2011 Accounting Adjustment (\$343,000)

August 2011 Accounting Adjustment (\$287.20)

November 2011 Accounting Adjustment \$287.20 (Cash on hand received from DCA for refunds, after FCT was moved to DEP)

- [3] July 2010 Accounting Adjustment to Revert \$2,000,000 of the FCT Appropriation as directed in Section 70 of the 2010-2011 GAA.
- [4] July 2010 Accounting Adjustment to Revert \$2,000,000 of the Working Waterfronts Program Appropriation as directed in Section 69 of the 2010-2011 GAA.
- [5] September 2012 Accounting Adjustment to Increase the Appropriation \$397,375 in order to balance the fund. (Expenditure Refund, Recorded as Revenue to balance the fund).
- [6] July-August 2013 Accounting Adjustment to Increase the FCT Appropriation \$5,900 and Decrease the Working Waterfronts Program Appropriation in order to balance the fund.
- [7] July 2014 Accounting Adjustment to Revert \$10,000,000 of the DSL Appropriation as directed in Section 56 of the 2014-2015 GAA.

[8] June 2018 Accounting Admustment to Decrease the DOF Appropriation \$7,750.00 in order to balance the fund.

TOTAL REDUCTION OF APPROPRIATION - \$15,533,954.01

FWCC - \$100.00

DOF - \$352,181.11

FCT - \$3,183,522.90

FCT-WWP - \$2,005,900.00 DSL - \$10,000,000.00

TOTAL INCREASE TO APPROPRIATION - \$403,562.20

FWCC - \$397,375.00

FCT - \$6,187.20

Florida Forever
Fiscal Year 2009-2010 Appropriation

Agency	Percent Distribution	Appropriation	Expenditures	Balance
DEP-State Lands	35.00%			
Florida Communities				
Trust	21.00%			
Working Waterfronts				
Program	2.50%			
DEP-Rec & Parks	1.50%			
FRDAP	2.00%			
Greenways and Trails	1.50%			
FWCC	1.50%			
DACS-Florida Forest				
Service	1.50%			
Rural and Family Lands				
Protection Program	3.50%			
DEP-Aid to WMD	30.00%			
NWFWMD	7.50%			
SFWMD	35.00%			
SJRWMD	25.00%			
SRWMD	7.50%			
SWFWMD	25.00%			
TOTAL	100.00%	\$ -	s -	-

Appropriation was not funded by the legislature in 2009-2010.

Florida Forever Fiscal Year 2010-2011 Appropriation As of October 31, 2021

	Percent		Expenditures				Projected	Cash Needs				
Agency	Distribution	Appropriation	as of 10/31/21	November	December	January	February	March	April	Beyond 6 Months	Total	Balance
DEP-State Lands	35.00%	\$ 5,250,000.00	\$ 5,250,000.00								\$ 5,250,000.00	
Florida Communities Trust [1]	21.00%	\$ 5,150,000.00	\$ 5,150,000.00								\$ 5,150,000.00	
Working Waterfronts												
Program [2]	2.50%	\$ 2,375,000.00	\$ 1,536,565.09	s -	\$ -	\$ -	\$ -	\$ 650,000.00	\$ -	\$ -	\$ 2,186,565.09	\$ 188,434.91
DEP-Rec & Parks	1.50%	\$ 225,000.00	\$ 225,000.00								\$ 225,000.00	
FRDAP	2.00%	\$ 300,000.00	\$ 300,000.00								\$ 300,000.00	
Greenways and Trails	1.50%	\$ 225,000.00	\$ 78,236.50	S -	\$ -	\$ -	\$ -	S -	\$ -	\$ -	\$ 78,236.50	\$ 146,763.50
FWCC	1.50%	\$ 225,000.00	\$ 225,000.00								\$ 225,000.00	
DACS-Florida Forest												
Service	1.50%	\$ 225,000.00	\$ 44,691.66	s -	\$ -	\$ -	\$ -	s -	\$ -	\$ 31,992.42	\$ 76,684.08	\$ 148,315.92
Rural and Family Lands												
Protection Program	3.50%	\$ 525,000.00									\$ 525,000.00	
DEP-Aid to WMD	30.00%	\$ 4,500,000.00	\$ 3,352,241.90	\$ -	\$ 1,147,758.10	\$ -	\$ -	\$ -	\$ -	\$ -	\$ 4,500,000.00	\$ -
NWFWMD	7.50%	\$ 337,500.00	\$ 337,500.00								\$ 337,500.00	
SFWMD	35.00%	\$ 1,575,000.00	\$ 1,575,000.00								\$ 1,575,000.00	
SJRWMD	25.00%	\$ 1,125,000.00	\$ 1,125,000.00								\$ 1,125,000.00	
SRWMD	7.50%	\$ 337,500.00									\$ 337,500.00	
SWFWMD	25.00%	\$ 1,125,000.00	\$ (22,758.10)	s -	\$ 1,147,758.10	\$ -	\$ -	\$ -	\$ -	\$ -	\$ 1,125,000.00	s -
TOTAL	100.00%	\$ 19,000,000.00	\$ 16,686,735.15	s -	\$ 1,147,758.10	s -	\$ -	\$ 650,000.00	s -	\$ 31,992.42	\$ 18,516,485.67	\$ 483,514.33

[1] July 2010 Accounting Adjustment to Appropriate \$2,000,000 to FCT (from the 2008-09 Working Waterfronts Program Appropriation) as directed in Section 69 of the 2010-2011 GAA. [2] July 2010 Accounting Adjustment to Appropriate \$2,000,000 to Working Waterfronts Program (from the 2008-09 FCT Appropriation) as directed in Section 70 of the 2010-2011 GAA.

Appropriation is funded with cash transferred from the Land Acquisition Trust Fund - \$8,000,000 and the Water Management Lands Trust Fund - \$7,000,000 (GAA - 1686B).

Florida Forever Fiscal Year 2011-2012 Appropriation

Agency	Percent Distribution	Appropriation	Expenditures	Balance
DEP-State Lands	35.00%			
Florida Communities Trust	21.00%			
Working Waterfronts Program	2.50%			
DEP-Rec & Parks	1.50%			
FRDAP	2.00%			
Greenways and Trails	1.50%			
FWCC	1.50%			
DACS - Florida Forest Service [1][2]	1.50%	\$ 717,741.62	\$ 717,741.62	\$ -
Rural and Family Lands				
Protection Program	3.50%			
DEP-Aid to WMD	30.00%			
NWFWMD	7.50%			
SFWMD	35.00%			
SJRWMD	25.00%			
SRWMD	7.50%			
SWFWMD	25.00%			
TOTAL	100.00%	\$ 717,741.62	\$ 717,741.62	\$ -

^[1] The \$744,000 Appropriation is funded with fees collected from an electrical line easement through Point Washington State Forest.

Appropriation was not funded by the legislature in 2011-2012.

^[2] September 2014 Accounting Adjustment to Reduce the FFS (\$26,258.38) Appropriation in order to balance Life to Date Expenditures with Treasurer Reports.

Florida Forever Fiscal Year 2012-2013 Appropriation

Agency	Percent Distribution	Appropriation	Expenditures	Balance
DEP-State Lands [1]	35.00%	\$ 8,377,966.00	\$ 8,377,966.00	\$ -
Florida Communities Trust	21.00%			
Working Waterfronts Program	2.50%			
DEP-Rec & Parks	1.50%			
FRDAP	2.00%			
Greenways and Trails	1.50%			
FWCC	1.50%			
DACS - Florida Forest Service	1.50%			
Rural and Family Lands				
Protection Program	3.50%			
DEP-Aid to WMD	30.00%			
NWFWMD	7.50%			
SFWMD	35.00%			
SJRWMD	25.00%			
SRWMD	7.50%			
SWFWMD	25.00%			
TOTAL	100.00%	\$ 8,377,966.00	\$ 8,377,966.00	\$ -

[1] From the funds in Specific Appropriation 1589, an amount not to exceed the approved conservation easement value shall be provided to the Board of Trustees of the Internal Improvement Trust for the acquisition of the West Aucilla River Buffer Florida Forever project as identified on the Board of Trustees Florida Forever Priority List dated May 17, 2011, for the purpose of providing hunting access for those identified and designated as handicap hunters by the Florida Fish and Wildlife Commission. The balance of the appropriation shall be used for land acquisitions that are less-than-fee interest or for partnerships where the state's portion of the acquisition cost is no more than 50 percent.

Appropriation is funded with excess cash in the Florida Forever Trust Fund.

Florida Forever Fiscal Year 2013-2014 Appropriation

Agency	Percent Distribution	Available Appropriation	Expenditures	Balance
DEP-State Lands [1]	35.00%	\$ 10,000,000.00	\$ 10,000,000.00	\$ -
DSL - Surplus Land Sales Proceeds [2][3][(Conservation) 4]				
Florida Communities Trust	21.00%			
Working Waterfronts Program	2.50%			
DEP-Rec & Parks	1.50%			
FRDAP	2.00%			
Greenways and Trails FWCC	1.50% 1.50%			
DACS - Florida Forest Service Rural and Family Lands Protection Program	1.50%			
DEP-Aid to WMD	30.00%			
DEI-AIU (U WIVID	30.00 /0			
NWFWMD	7.50%			
SFWMD	35.00%			
SJRWMD	25.00%			
SRWMD	7.50%			
SWFWMD	25.00%			
TOTAL	100.00%	\$ 10,000,000.00	\$ 10,000,000.00	\$ -

^[1] From the funds in Specific Appropriation 1544, \$10M from the Florida Forever Trust Fund is provided for land acquisitions from the most recent list of the Board of Trustees of the Internal Improvement Trust Fund Florida Forever Priority List that protect Florida's military installations against encroachment. The Division of State Lands shall coordinate the prioritization of land acquisitions with the Department of Economic Opportunity for this purpose.

TOTAL REVERSION OF APPROPRIATION

DSL - \$50,000,000

Appropriation is funded with funds transferred from the Land Acquisition Trust Fund (\$10M) and with cash proceeds from the sale of surplus lands (\$50M) - GAA 1544 Section 53.

^[2] The remaining \$50,000,000 from the Florida Forever Trust Fund is provided from the proceeds of surplus lands identified by this assessment and determined to no longer be needed for conservation purposes by the Board of Trustees of the Internal Improvement Trust Fund. The assessment in this proviso was halted in February 2014 and funding was later reverted as noted in [3] and [4] below.

^[3] March 2015 Reversion of Appropriation: DSL \$49,000,000 (Unfunded Appropriation)

^[4] June 2016 Reversion of Appropriation: DSL \$1,000,000 (Unfunded Appropriation)

Florida Forever

Fiscal Year 2014-2015 Appropriation

A	Percent Distribution	A	F	Balance
Agency	Distribution	Appropriation	Expenditures	Datance
DEP-State Lands [1]	35.00%	\$ 12,500,000.00	\$ 12,500,000.00	
DSL - Surplus Land Sales Proceeds (Non-Conservation) [2]		\$ 40,000,000.00	\$ 40,000,000.00	
DACS-Rural and Family Lands Protection Program [4]		\$ 5,000,000.00	\$ 5,000,000.00	
Florida Communities Trust	21.00%			
Working Waterfronts Program	2.50%			
DEP-Rec & Parks	1.50%			
FRDAP	2.00%			
Greenways and Trails	1.50%			
DEP-Office of Water Policy [3]		\$ 20,000,000.00	\$ 20,000,000.00	
FWCC	1.50%			
DACS - Florida Forest Service	1.50%			
Rural and Family Lands				
Protection Program	3.50%			
DEP-Aid to WMD	30.00%			
NWFWMD	7.50%			
SFWMD	35.00%			
SJRWMD	25.00%			
SRWMD	7.50%			
SWFWMD	25.00%			
TOTAL	100.00%	\$ 77,500,000.00	\$ 77,500,000.00	\$ -

[1] From the funds in Specific Appropriation 1583, \$2.5M from the Florida Forever Trust Fund is provided for land acquisitions that are less-than-fee interest, partnerships where the state's portion of the acquisition cost is no more than 50 percent and for conservation lands needed for springs protection, military buffering or water resource protection, and [2] \$40M from the Florida Forever Trust Fund is provided from the proceeds of surplus non-conservation lands determined to no longer be needed by the Board of Trustees of the Internal Improvement Trust Fund.

[3] The sum of \$10M from non-bond proceed funds in Specific Appropriation 1657 of chapter 2008-152, Laws of Florida, and \$10M from unexpended general revenue funds in Specific Appropriation 1544 of chapter 2013-40, Laws of Florida, shall revert immediately and are appropriated for Fiscal Year 2014-15 in nonrecurring funds from the Florida Forever Trust Fund to the Department of Environmental Protection for the purpose of providing funds to water management districts for land acquisitions, including less-than-fee that provide water resource protection or ecosystem restoration. These funds are in addition to the funds provided in Specific Approriation 1583.

[4] From the funds in Specific Appropriation 1583, \$5M from the portion of funds not associated with non-conservation land sales is provided for the Rural and Family Lands Protection program in the Department of Agriculture and Consumer Services.

Appropriation is funded with funds transferred from the Conservation and Recreation Lands Trust Fund (\$2M), Land Acquisition Trust Fund (\$2M), Cash from interest earnings in the Florida Forever Trust Fund (\$4M) and with cash proceeds from the sale of surplus non conservation lands (\$40M) - GAA 1583. In addition Cash from 2008 Non-bond proceeds (\$10M) and Cash from 2013 unexpended General Revenue funds (\$10M) is transferred to the Florida Forever Trust Fund - Section 56.

Florida Forever Fiscal Year 2015-2016 Appropriation

Agency	Percent Distribution	Appropriation	Expenditures	Balance
DEP-State Lands [1]	35.00%	\$ 17,400,000.00	\$ 17,400,000.00	\$ -
Florida Communities Trust	21.00%			
Working Waterfronts Program	2.50%			
DEP-Rec & Parks	1.50%			
FRDAP	2.00%			
Greenways and Trails	1.50%			
FWCC	1.50%			
DACS - Florida Forest Service	1.50%			
Rural and Family Lands				
Protection Program	3.50%			
DEP-Aid to WMD	30.00%			
NWFWMD	7.50%			
SFWMD	35.00%			
SJRWMD	25.00%			
SRWMD	7.50%			
SWFWMD	25.00%			
TOTAL	100.00%	\$ 17,400,000.00	\$ 17,400,000.00	\$ -

[1] Funds in Specific Appropriation 1570 shall be used for land acquisition for projects on the approved Acquisition and Restoration Council's priority list pursuant to section 259.105, Florida Statutes.

Appropriation is funded with funds transferred from General Revenue (\$2,243,794) and the Land Acquisition Trust Fund (\$15,156,206)

Florida Forever Fiscal Year 2016-2017 Appropriation As of October 31, 2021

	Percent		Expenditures				Projected	Cash Needs				
Agency	Distribution	Appropriation	as of 10/31/21	November	December	January	February	March	April	Beyond 6 Months	Total	Balance
DEP-State Lands [1]	35.00%	\$ 15,156,206.00	\$ 15,156,206.00								\$ 15,156,206.00	
DACS-Rural and Family Lands												
Protection Program [2]		\$ 35,000,000.00	7 7								\$ 35,000,000.00	
Florida Communities Trust [3]	21.00%	\$ 10,000,000.00	\$ 6,767,758.19	s -	\$ 3,232,241.81	\$ -	S -	\$ -	\$ -	S -	\$ 10,000,000.00	S -
Working Waterfronts												
Program	2.50%											
DEP-Rec & Parks	1.50%											
FRDAP	2.00%											
Greenways and Trails	1.50%											
FWCC	1.50%											
DACS - Florida Forest Service	1.50%											
Rural and Family Lands												
Protection Program	3.50%											
DEP-Aid to WMD	30.00%											
NWFWMD	7.50%											
SFWMD	35.00%											
SJRWMD	25.00%											
SRWMD	7.50%											
SWFWMD	25.00%											
TOTAL	100.00%	\$ 60,156,206.00	\$ 56,923,964.19	s -	\$ 3,232,241.81	s -	s -	s -	s -	s -	\$ 60,156,206.00	s -

- [1] Funds provided in Specific Appropriation 1583, (\$15,156,206) are also provided for land acquisition projects for projects on the approved Acquisition and Restoration Council's priority list pursuant to section 259.105, Florida Statutes. Funds from Specific Appropriation 1533 may also be provided to the water management districts as provided in section 259.105 (12), Florida Statutes, to fund water resource development projects intended to achieve the goal of ensuring that sufficient quantities of water are available to meet current and future needs of natural systems and the citizens of the state as specified in section 259.105 (2) (a) 5., Florida Statutes.
- [2] From the funds in Specific Appropriation 1533, \$35M in nonrecurring funds from the Florida Forever Trust Fund is provided to the Department of Agriculture and Consumer Services for the acquisition of agricultural lands through perpetual conservation easements and other perpetual less-than-fee techniques, which will achieve the objectives of Florida Forever and section 570.71, Florida Statutes.
- [3] Funds in Specific Appropriation 1534 (\$10M) are provided for the Florida Communities Trust Program.

Appropriation is funded with funds transferred from General Revenue (\$2,831,162), Land Acquisition Trust Fund (\$53,939,817) and Cash from interest earnings in the Florida Forever Trust Fund (\$3,385,227)

Florida Forever Fiscal Year 2017-2018 Appropriation

Agency	Percent Distribution	Appropriation	Expenditures	Balance
DEP-State Lands	35.00%			
Florida Communities Trust	21.00%			
Working Waterfronts	21.0076			
Program	2.50%			
DEP-Rec & Parks	1.50%			
FRDAP	2.00%			
Greenways and Trails	1.50%			
FWCC	1.50%			
DACS - Florida Forest Service	1.50%			
Rural and Family Lands				
Protection Program	3.50%			
DEP-Aid to WMD	30.00%			
NWFWMD	7.50%			
SFWMD	35.00%			
SJRWMD	25.00%			
SRWMD	7.50%			
SWFWMD	25.00%			
TOTAL	100.00%	\$ -	\$ -	\$ -

Appropriation was not funded by the legislature in 2017-2018

Florida Forever

Fiscal Year 2018-2019 Appropriation As of October 31, 2021

	Percent		Expenditures		Projected Cash Needs												
Agency	Distribution	Appropriation	as of 10/31/21	November	Decembe	r	January		February		March		April	Bey	ond 6 Months	Total	Balance
DEP-State Lands	35.00%	\$ 77,000,000.00	\$ 77,000,000.00													\$ 77,000,000.00	
Florida Communities Trust	21.00%	\$ 10,000,000.00	\$ 5,922,628.00	\$ -	s	_	s -	\$	-	\$	2,415,763.79	s	-	s	-	\$ 8,338,391.79	\$ 1,661,608.21
Working Waterfronts Program	2.50%	\$ 2,000,000.00	\$ 32,530.00	\$ -	s	_	s -	\$	_	\$	-	s	_	\$	-	\$ 32,530.00	\$ 1,967,470.00
DEP-Rec & Parks	1.50%																
FRDAP (Grants) [1]	2.00%	\$ 4,475,338.88	\$ 4,204,827.96	\$ 250,000.00	S	-	s -	\$	-	\$	-	\$	-	\$	20,510.92	\$ 4,475,338.88	\$ -
Greenways and Trails	1.50%																
FWCC	1.50%																
DACS - Florida Forest Service	1.50%																
Rural and Family Lands Protection Program	3.50%																
DEP-Aid to WMD	30.00%																
NWFWMD	7.50%																
SFWMD	35.00%																
SJRWMD	25.00%																
SRWMD	7.50%																
SWFWMD	25.00%																
TOTAL	100.00%	\$ 93,475,338.88	\$ 87,159,985.96	\$ 250,000.00	\$	-	s -	\$	-	\$	2,415,763.79	\$	-	\$	20,510.92	\$ 89,846,260.67	\$ 3,629,078.21

[1] February 2020 Reversion of Appropriation: FRDAP \$305,037.86; June 2020 Reversion of Appropriation: FRDAP \$350,000; June 2021 Reversion of Appropriation of Approp

Appropriation is funded with funds transferred from General Revenue (\$71,964,756), the Land Acquisition Trust Fund (\$13,035,244) and Cash from interest earnings in the Florida Forever Trust Fund (\$10M) GAA 1548-A

Florida Forever Fiscal Year 2019-2020 Appropriation As of October 31, 2021

	Percent		Expenditures		Projected Cash Needs							
Agency	Distribution	Appropriation	as of 10/31/21	November	December	January	February	March	April	Beyond 6 Months	Total	Balance
DEP-State Lands	35.00%	\$ 33,000,000.00	\$ 33,000,000.00								\$ 33,000,000.00	
Florida Communities Trust	21.00%											
Working Waterfronts												
Program	2.50%	\$ 1,500,000.00	\$ 825.00	\$ -	s -	\$ -	s -	\$ -	S -	\$ -	\$ 825.00	\$ 1,499,175.00
DEP-Rec & Parks	1.50%											
FRDAP (Grants)	2.00%											
Greenways and Trails	1.50%											
FWCC	1.50%											
DACS - Florida Forest Service	1.50%											
Rural and Family Lands Protection Program	3.50%											
DEP-Aid to WMD	30.00%											
NWFWMD	7.50%											
SFWMD	35.00%											
SJRWMD	25.00%											
SRWMD	7.50%											
SWFWMD	25.00%											
TOTAL	100.00%	\$ 34,500,000.00	\$ 33,000,825.00	\$ -	S -	s -	s -	\$ -	s -	\$ -	\$ 33,000,825.00	\$ 1,499,175.00

Appropriation is funded with funds transferred from the Land Acquisition Trust Fund (\$29M) and Cash in the Florida Forever Trust Fund (\$4M) GAA 1607 In addition, the Legislature appropriated and funded \$1.5M to the Stan Mayfield Working Waterfronts Program in General Revenue for Florida Forever..

Florida Forever Fiscal Year 2020-2021 Appropriation As of October 31, 2021

		Expenditures						Projected	Cas	sh Needs							
Agency	Appropriation	as of 10/31/21	November		December	January		February		March		April	В	eyond 6 Months	Total		Balance
DEP-State Lands [1]	\$ 67,000,000.00	\$ 24,953,638.76	\$ 230,463.00	\$	234,063.00	\$ 39,624,038.00	\$	663,063.00	\$	230,463.00	\$	245,488.00	\$	818,783.24	\$ 67,000,000.00	\$	-
Florida Communities Trust [1]	\$ 10,000,000.00	s -	\$ -	\$	-	\$ -	s	-	\$	-	s	-	\$	-	\$ -	\$	10,000,000.00
Working Waterfronts Program [1]	\$ 2,000,000.00	s -	\$ _	s	_	\$ _	s	_	\$	_	\$	_	\$	_	\$ _	s	2,000,000.00
DEP-Rec & Parks																	
FRDAP (Grants) [2]	\$ 12,342,750.00	\$ 250,000.00	\$ -	\$	-	\$ -	\$	-	\$	-	\$	-	\$	12,092,750.00	\$ 12,342,750.00	\$	-
Greenways and Trails																	
FWCC																	
DACS - Florida Forest Service																	
Rural and Family Lands Protection Program																	
DEP-Aid to WMD																	
NWFWMD																	
SFWMD																	
SJRWMD																	
SRWMD																	
SWFWMD																	
TOTAL	\$ 91,342,750.00	\$ 25,203,638.76	\$ 230,463.00	\$	234,063.00	\$ 39,624,038.00	\$	663,063.00	\$	230,463.00	\$	245,488.00	\$	12,911,533.24	\$ 79,342,750.00	\$	12,000,000.00

^[1] The Legislature appropriated \$79M in the Land Acquisition Trust Fund

Each appropriation is funded with cash in the respective fund: Land Acquisition Trust Fund (\$79M) GAA 1583,1583A,1584, Florida Forever Trust Fund (\$6M), and General Revenue (\$6,342,750) GAA 1729

^[2] The Legislature appropriated \$6,342,750 in General Revenue and \$6M n the Florida Forever Trust Fund

Florida Forever Fiscal Year 2021-2022 Appropriation As of October 31, 2021

		Expenditures						Projected	Cash l	Needs				
Agency	Appropriation	as of 10/31/21	Nover	mber	December	January		February	N	March	April	Beyond 6 Months	Total	Balance
DEP-State Lands [1]	\$ 100,000,000.00	s -	\$	- 5	-	\$	- \$	-	\$	-	\$ 2,000.00	\$ 171,957,390.09	\$ 171,959,390.09	\$ (71,959,390.09)
Florida Communities Trust														
Working Waterfronts Program														
DEP-Rec & Parks														
FRDAP (Grants) [2]	\$ 1,998,100.00	S -	\$	- 8	s -	\$	- \$	-	\$	-	\$ -	\$ 1,153,089.08	\$ 1,153,089.08	\$ 845,010.92
Greenways and Trails														
FWCC														
DACS - Florida Forest Service														
Rural and Family Lands Protection Program														
DEP-Aid to WMD														
NWFWMD														
SFWMD														
SJRWMD														
SRWMD														
SWFWMD														
TOTAL	\$ 101,998,100.00	S -	\$	- 8	s -	\$	- \$	-	\$	-	\$ 2,000.00	\$ 173,110,479.17	\$ 173,112,479.17	\$ (71,114,379.17)

- [1] The Legislature appropriated \$100M in the Land Acquisition Trust Fund
- [2] The Legislature appropriated \$1,998,100 in the Florida Forever Trust Fund

Each appropriation is funded with cash in the respective fund: Land Acquisition Trust Fund (\$100M) GAA 1557, Florida Forever Trust Fund (\$1,998,100) GAA 1692A



DEPARTMENT OF ENVIRONMENTAL PROTECTION Division of State Lands



Florida Forever Expenditure Acres

Expenditure Type	Acres Acquired
Fee Acquisitions	274,077.91
Conservation Easements	124,630.58
TOTAL DSL	398,708.49
Fee Acquisitions (Funded with Non-Conservation Surplus Proceeds)	9,553.77
Conservation Easements (Funded with Non-Conservation Surplus Proceeds)	26,408.67
TOTAL DSL - NC PROCEEDS	35,962.44

GRAND TOTAL	434,670.93

^{*} In accordance with F.S. 259.105 (3)



DEPARTMENT OF ENVIRONMENTAL PROTECTION Division of State Lands



Florida Forever Approved Commitments

					urchase Price/	Anticipated Board	Anticipated Closing/
Project	Parcel/Capital Project Title	County	Acres	Co	ntract Amount	Approval/Contract Date	Expenditure Date
DSL - Land Acquisition							
Appraisals, Surveys, Title and Closing Services				\$	230,463.00	November 1, 2021	November 30, 2021
		Sub-Total		\$	230,463.00		
Lake Wales Ridge Ecosystem	Thomas L. Sanders & Joanne M. Sanders	Highlands	0.23	\$	1,800.00	September 2, 2021	December 31, 2021
Lake Wales Ridge Ecosystem	Darryl S. Fritts	Highlands	0.24	\$	1,800.00	November 4, 2019	December 31, 2021
Appraisals, Surveys, Title and Closing Services	•			\$	230,463.00	December 1, 2021	December 31, 2021
		Sub-Total	0.47	\$	234,063.00		
Fakahatchee Strand	The Estate of Frieda Hanover, deceased	Collier	3.13	\$	3,100.00	September 10, 2021	January 8, 2022
Coupon Bight/Key Deer	Gahm, Sarah Estate/ Moroni, Kristina Personal Rep	Monroe	0.15	\$	31,500.00	September 13, 2021	January 11, 2022
Millstone Plantation	Millstone Institute for Preservation	Leon	64.10	\$	1,500,000.00	September 21, 2021	January 19, 2022
D 31 C 1	Alico, Inc. f/k/a Alico Land Development Company, Inc., a	- II 1	1.620.00		5.655.000.00	G . 1 21 2021	10 2022
Devil's Garden	Florida Corporation	Hendry	1,638.00	\$	5,675,000.00	September 21, 2021	January 19, 2022
Hardee Flatwoods	Walco Leasing, LLC	Hardee	1,661.15	\$	4,125,000.00	September 21, 2021	January 19, 2022
Corrigan Ranch	J. Pat Corrigan Family Limited Partnership	Okeechobee	4,381.00	\$	12,998,200.00	September 21, 2021	January 19, 2022
Kissimmee-St. Johns River Connector	Wedgworth Farms Inc.	Okeechobee	6,665.00	\$	15,000,000.00	September 21, 2021	January 19, 2022
Lake Wales Ridge Ecosystem	Felipe Castro	Highlands	0.18	\$	3,150.00	September 22, 2021	January 20, 2022
Lake Wales Ridge Ecosystem	Guilermo Miguel and Nancy Miguel	Highlands	0.18	\$	3,150.00	September 22, 2021	January 20, 2022
Lake Wales Ridge Ecosystem	Janet V. Franceschi-Riquelme, Jennie V. Francheschi and Edd V. Fanceschi	ie Highlands	1.12	\$	19,800.00	September 22, 2021	January 20, 2022
Appraisals, Surveys, Title and Closing Services	v. r ancescin	Highlands	1.12	<u>\$</u>	265,138.00	January 1, 2022	January 31, 2022
rapprussus, surveys, The and closing services		Sub-Total	14,414.01		39,624,038.00	Junuary 1, 2022	Junuary 31, 2022
Charlotte Harbor Flatwoods	Jefferson A. Parnell, Trustee	Charlotte	205.24	\$	420,000.00	October 7, 2021	February 4, 2022
Belle Meade	Estate of Brigida Gargiulo Green, deceased	Collier	5.13	\$	12,600.00	October 11, 2021	February 8, 2022
Appraisals, Surveys, Title and Closing Services				\$	230,463.00	February 1, 2022	February 28, 2022
		Sub-Total	210.37	\$	663,063.00		•
Appraisals, Surveys, Title and Closing Services				\$	230,463.00	March 1, 2022	March 31, 2022
		Sub-Total	-	\$	230,463.00		
Appraisals, Surveys, Title and Closing Services				\$	247,488.00	April 1, 2022	April 30, 2022
		Sub-Total	-	\$	247,488.00		
	Settlement of Eminent Domain Cases - Stipulated Final						
Save Our Everglades - Eminent Domain	Judgments, etc.	Collier	N/A	\$	438,834.57	June 15, 2004	2021-2022
Appraisals, Surveys, Title and Closing Services				\$	566,645.00	May 1, 2022	June 30, 2022
		Sub-Total		\$	1,005,479.57		
		Grand Total	14,624.85	\$	42,235,057.57		

DEPARTMENT OF ENVIRONMENTAL PROTECTION Division of State Lands





Florida Forever Anticipated Acquisitions, Capital Project Expenditures, Incidentals Cost by Board Approval or Contract Date

				Purchase Price/	Anticipated Board	Anticipated Closing/
Project	Parcel/Capital Project Title	County	Acres	Contract Amount	Approval/Contract Date	Expenditure Date
DSL - Land Acquisition	, and the second	•				
Bluefield to Cow Creek	Joseph Miller Trust	St. Lucie	513.00		2021-2022	2021-2022
Bluefield to Cow Creek	Junior Lewis Ranch, LLC	St. Lucie	422.00		2021-2022	2021-2022
Bluefield to Cow Creek	Ru-Mar, Inc.	St. Lucie	3,260,00		2021-2022	2021-2022
Charlotte Harbor Estuary	Associated Real Estate Southwest, LLC.	Charlotte	10.70		2021-2022	2021-2022
Coupon Bight/Key Deer	Carbonell, Paula	Monroe	5.14		2021-2022	2021-2022
Etoniah/Cross Florida Greenway	Wetland Preserve, LLC	Putnam	960.00		2021-2022	2021-2022
Fakahatchee Strand	Small Holdings (Mega)	Collier	18.12		2021-2022	2021-2022
Fisheating Creek	Archbold Expeditions, Inc.	Highlands	4,690.00		2021-2022	2021-2022
Fisheating Creek	Lykes Brothers, Inc.	Glades	6,864.00		2021-2022	2021-2022
Florida Keys Ecosystem	Messera, James and Joanne	Monroe	2.85		2021-2022	2021-2022
Florida Keys Ecosystem	Brophy/Ragen	Monroe	16.25		2021-2011	2021-2022
Florida Keys Ecosystem	Loia Estate	Monroe	7.75		2021-2022	2021-2022
Florida Keys Ecosystem	Barkett Thomas Rev Trust (Parcel 2)	Monroe	6.12		2021-2022	2021-2022
Florida Keys Ecosystem	Godfrey, Dale Eric c/o Amy Wentworth Godfrey	Monroe	1.03		2021-2022	2021-2022
Florida Keys Ecosystem	Rodriguez, Juan and Zaalia	Monroe	0.16		2021-2022	2021-2022
Florida Keys Ecosystem	O'Brien Christopher and Elizabeth	Monroe	20.58		2021-2022	2021-2022
Kissimmee-St. Johns River Connector	Durando Okeechobee Partners, LLC	Okeechobee	12,000.00		2021-2022	2021-2022
Lake Wales Ridge Ecosystem	Miller, Douglas Jr & Sarah	Highlands	137.09		2021-2022	2021-2022
Lake Wales Ridge Ecosystem	Miller, Douglas Sr & Catherine	Highlands	217.14		2021-2022	2021-2022
Lake Wales Ridge Ecosystem	William Brantley II and Denise L. Brantley	Highlands	43.70		2021-2022	2021-2022
Lake Wales Ridge Ecosystem	Multiple Parcels (1,242 Lots)	Highlands	292.87		2021-2022	2021-2022
Lake Wales Ridge Ecosystem	Multiple Parcels (96 Lots)	Highlands	110.40		2021-2022	2021-2022
Lake Wales Ridge Ecosystem	Multiple Parcels (159 Lots)	Highlands	38.92		2021-2022	2021-2022
North Waccasassa Flats	Lyme Gilchrist Forest Co LLC	Gilchrist	14,153.00		2021-2022	2021-2022
Osceola Pine Savannas	Monts De Oca	Osceola	2,288.00		2021-2022	2021-2022
Pinhook Swamp	Chasteen	Hamilton	147.50		2021-2022	2021-2022
Pumpkin Hill Creek	Ogilvie, George L. Trust et al	Duval	241.00		2021-2022	2021-2022
Rainbow River Corridor	Gissy Rainbow River Ranch LLC	Marion	134.00		2021-2022	2021-2022
Rainbow River Corridor	Gissy Springs LLC	Marion	111.00		2021-2022	2021-2022
Red Hills Conservation	Gem Land Company	Jefferson and Leon	4,195,00		2021-2022	2021-2022
San Pedro Bay	Lyme Gilman Forest Co LLC	Madison	16,290.10		2021-2022	2021-2022
San Pedro Bay	Lyme Gilman Forest Co LLC	Taylor	3,124.00		2021-2022	2021-2022
South Goethe	Cool Springs Farm LLC	Marion	5,600.00		2021-2022	2021-2022
Strategic Managed Area Lands List	Compton and Smith Trust	Palm Beach	22.00		2021-2022	2021-2022
Strategic Managed Area Lands List	Alachua Conservation Trust	Columbia	160.00		2021-2022	2021-2022
Wakulla Springs Protection Zone	Boudreau, Alycia & Gallian	Wakulla	98.60		2021-2022	2021-2022
Wakulla Springs Protection Zone	Buford, Albert L Jr. & Buford, Albert L III	Wakulla	22,50		2021-2022	2021-2022
Wakulla Springs Protection Zone	Doyle, Jacquelyn Tate	Wakulla	130.90		2021-2022	2021-2022
Wakulla Springs Protection Zone	Lanvers Ventures, LLC	Wakulla	115.00		2021-2022	2021-2022
Wakulla Springs Protection Zone	Pillow, Patricia O.	Wakulla	412.00		2021-2022	2021-2022
Wakulla Springs Protection Zone	Proch, Brian Gregory	Wakulla	20.00		2021-2022	2021-2022
Wakulla Springs Protection Zone	Tall Timbers Investment Corp	Wakulla	20.49		2021-2022	2021-2022
Wekiva-Ocala Greenway	Thomas Recicar Trust	Volusia	168.00		2021-2022	2021-2022
Wolfe Creek	Kingfisher Timber, LLC	Santa Rosa	3,603.00		2021-2022	2021-2022
Charlotte Harbor Flatwoods	Stephen Hollis	Charlotte	3.40		2021-2022	2022-2023
Devil's Garden	Alico, Inc.	Hendry	6,391.00		2021-2022	2022-2023
Devilo Gardell	rmeo, me.	i ichui y	0,571.00		ZUZ1-ZUZZ	2022-2023

Grand Total 87,088.31 \$ 171,770,693.76



DEPARTMENT OF ENVIRONMENTAL PROTECTION Division of State Lands - Babcock Ranch

Florida Forever Expenditure Acres



Expenditure Type	Acres Acquired
Fee Acquisitions	67,618.81
Conservation Easements	
TOTAL	67,618.81

TOTAL APPROPRIATED	
FUNDS EXPENDED	\$ 309,404,572.05

^{*}A total of 73,541.51 acres were acquired to preserve the Babcock Ranch. (67,921.15 acres in Charlotte County and 5,620.36 acres in Lee County)

The Department of Environmental Protection acquired 67,618.81 acres with funds appropriated in Florida Forever specifically for the acquisition of Babcock Ranch.

An additional 302.34 acres were acquired as a donation. Lee County acquired the remaining 5,620.36 acres with County funds.

For more details of this purchase, please see the contract for sale and purchase.

^{*} In accordance with F.S. 259.105 (3)



DEPARTMENT OF ENVIRONMENTAL PROTECTION Division of State Lands - Harbor Branch

Florida Forever Expenditure Acres



Expenditure Type	Acres Acquired	
Fee Acquisitions	135.77	Ì
Conservation Easements		1
TOTAL	135.77	

TOTAL APPROPRIATED	
FUNDS EXPENDED	\$ 18,000,000.00

The Department of Environmental Protection acquired 135.77 acres with funds appropriated in Florida Forever specifically for the acquisition of Harbor Branch.

The Florida Communities Trust acquired 247.82 acres with funds from the DCA-FCT Florida Forever appropriation. In addition, St. Lucie County contributed \$1,514,474 to the FCT towards this acquisition.

There is one warranty deed to the Board of Trustees of the Internal Improvement Trust Fund for both of these acquisitions.

For more details of this purchase, please see the contract for sale and purchase.

^{*}This was a two part acquisition, as follows:

^{*} In accordance with F.S. 259.105 (3)



DEPARTMENT OF ENVIRONMENTAL PROTECTION

Division of State Lands Florida Communities Trust Florida Forever Expenditure Acres



Expenditure Type	Acres Acquired
Fee Acquisitions	50,561.16
Conservation Easements	88.70
TOTAL	50,649.86

^{*} In accordance with F.S. 259.105 (3)



DEPARTMENT OF ENVIRONMENTAL PROTECTION Division of State Lands Florida Communities Trust



Florida Forever Approved Commitments

Project		Parcel/Capital Project Title		Acres	Purchase Price/ Contract Amount	Anticipated Board Approval/Contract Date	Anticipated Closing/ Expenditure Date
Lancaster Ranch Park Expansion	16-003-UA17	City of Kissimmee		56.00	\$3,232,241.81	November 10, 2020	December 31, 2021
			Sub-Total _	56.00	\$3,232,241.81		
Tract B	18-011-FF19	City of Fellsmere		351.91	\$2,415,763.79	March 9, 2020	March 1, 2022
			Sub-Total	351.91	\$2,415,763.79		
			Grand Total	407.91	\$5,648,005.60		



DEPARTMENT OF ENVIRONMENTAL PROTECTION

Division of State Lands Florida Communities Trust



Florida Forever Anticipated Acquisitions, Capital Project Expenditures, Incidentals Cost by Board Approval or Contract Date

			Purchase Price/	Anticipated Board	Anticipated Closing/			
Project	Parcel/Capital Project Title	Acres	Contract Amount	Approval/Contract Date	Expenditure Date			
NO ANTICIPATED PROJECTS AT THIS TIME								

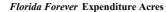
Pursuant to Section 259.041, Florida Statutes appraisal reports are confidential & exempt from Section 119.07(1), Florida Statutes.



DEPARTMENT OF ENVIRONMENTAL PROTECTION

Division of State Lands

Florida Communities Trust STAN MAYFIELD WORKING WATERFRONTS





Expenditure Type	Acres Acquired	
Fee Acquisitions	8.18	
Conservation Easements		
TOTAL	8.18	

* In accordance with F.S. 259.105 (3)

Division of State Lands Florida Communities Trust STAN MAYFIELD WORKING WATERFRONTS





Project	Parcel/Capital Project Title		Acres	Purchase Price/ Contract Amount		Anticipated Board Approval/Contract Date	Anticipated Closing/ Expenditure Date
		Ostego Bay Foundation, Inc. Marine Science					
Pelican Bay Commercial Fishing Facility	19-002-WW20	Center	2.02	\$	650,000.00	October 26, 2020	March 1, 2022
		Grand Total	2.02	\$	650,000.00		



DEPARTMENT OF ENVIRONMENTAL PROTECTION Division of State Lands Florida Communities Trust STAN MAYFIELD WORKING WATERFRONTS



Florida Forever Anticipated Acquisitions, Capital Project Expenditures, Incidentals Cost by Board Approval or Contract Date

			Purchase Price/	Anticipated Board	Anticipated Closing/			
Project	Parcel/Capital Project Title	Acres	Contract Amount	Approval/Contract Date	Expenditure Date			
NO ANTICIPATED PROJECTS AT THIS TIME								

Pursuant to Section 259.041, Florida Statutes appraisal reports are confidential & exempt from Section 119.07(1), Florida Statutes.



DEPARTMENT OF ENVIRONMENTAL PROTECTION Division of Recreation & Parks

Florida Forever Expenditure Acres



Expenditure Type	Acres Acquired
Fee Acquisitions	7,780.05
Conservation Easements	-
TOTAL	7,780.05

APPROPRIATED	
FUNDS EXPENDED	\$ 40,722,571.77

^{*} In accordance with F.S. 259.105 (3)

DEPARTMENT OF THE PARTMENT OF

DEPARTMENT OF ENVIRONMENTAL PROTECTION FRDAP

Florida Forever

Florida Forever Expenditure Acres

Expenditure Type	Acres Acquired
Fee Acquisitions	
Conservation Easements	
TOTAL	

* In accordance with F.S. 259.105 (3)





Parent Parent Parent Capital Project Title Man Dule \$ 2,000,000,00 May 10,2019 November 0,2019 Parkhani, City of Pine, Trais Fath, Plane IV Howard \$ 2,000,000,00 Conbor 8, 2020 June 30, 2023					Purchase Price/	Anticipated Board	Anticipated Closing/
Parkland, City of Pine Trush Park Phase IV Broward \$ 200,000 to Cocker \$, 2020 June 30, 2023 Dania Bench, City of Pine C, "Toole" Achie Park Broward \$ 200,000 to Cocker \$, 2020 June 30, 2023 Dania Bench, City of Dr. ML K. It Park South Shore ADA Improvements Polk \$ 200,000 to Cocker \$, 2020 June 30, 2023 Dania Bench, City of Surfise Park Broward \$ 200,000 to Cocker \$, 2020 June 30, 2023 Dania Bench, City of Surfise Park Broward \$ 200,000 to Cocker \$, 2020 June 30, 2023 Dania Bench, City of Ward Park Considering Pine Cocker \$ 200,000 to Cocker \$, 2020 June 30, 2023 Dania Bench, City of Ward Park Considering Pine Cocker \$ 200,000 to Cocker \$, 2020 June 30, 2023 Dania Dani	Project	Parcel/Capital Project Title	County	Acres C	Contract Amount	Approval/Contract Date	Expenditure Date
Dania Bacek, City of	Village of Pinecrest	Pinecrest ADA Improvements Project	Miami-Dade	\$	250,000.00	May 10, 2019	November 30, 2021
Winter Haven, City of	Parkland, City of	Pine Trails Park Phase IV	Broward	\$	200,000.00	October 8, 2020	June 30, 2023
Palm Basch Crunty	Dania Beach, City of	Frank C. "Tootie" Adler Park	Broward	\$	200,000.00	October 8, 2020	June 30, 2023
Hallandale Besch, City of Samis Park Broward \$ 200,000,00 October 6, 2020 June 30, 2023 Taylor County Taylor County Taylor County Sports Complex Planse 6 Taylor \$ 200,000,00 October 8, 2020 June 30, 2023 Taylor County Taylor County Taylor County Sports Complex Planse 6 Taylor \$ 200,000,00 October 8, 2020 June 30, 2023 Wanchala, City of Crew Park/Parks at Peace Kreer Project Phase III Hardee \$ 200,000,00 October 8, 2020 June 30, 2023 Wanchala, City of Lincoln Poul Lake \$ 200,000,00 October 8, 2020 June 30, 2023 Wanchala, City of Lincoln Poul Lake \$ 200,000,00 October 8, 2020 June 30, 2023 Key Bleeyne, Village of \$ 530 Crandon Planse I Minabode \$ 200,000,00 October 8, 2020 June 30, 2023 Wanchala, City of Turkey Creek Price Water Recreation Use I setting October 8, 2020 June 30, 2023 Union County O.3. Phillips Recreation Park Union S 165,000,00 October 8, 2020 June 30, 2023 Union County O.3. Phillips Recreation Park Union S 165,000,00 October 8, 2020 June 30, 2023 Hamilton County Hamilton County Recreation Park Union S 200,000,00 October 8, 2020 June 30, 2023 Hamilton County Hamilton County Recreation Park Union S 200,000,00 October 8, 2020 June 30, 2023 Hilliand, Town of Oxford Stroet Park Planse IV Nassau S 200,000,00 November 5, 2020 June 30, 2023 Hilliand, Town of Town Hall Park Plase IV Nassau S 200,000,00 November 5, 2020 June 30, 2023 Walson County Chemistry Che	Winter Haven, City of	Dr. MLK Jr. Park South Shore ADA Improvements	Polk	\$	200,000.00	October 8, 2020	June 30, 2023
Casselberry, City of Wheel Park - Casselberry, Planse 2 Seminole S 200,000.00 October 6, 2020 Jane 30, 2023 Taylor County Taylor County Sports Complex Brase 6 Taylor S 200,000.00 October 6, 2020 Jane 30, 2023 Jadian Tail Improvement District Acresse Community Park Palan Baseh S 200,000.00 October 6, 2020 Jane 30, 2023 Jadian Tail Improvement District Acresse Community Park Palan Baseh S 200,000.00 October 6, 2020 Jane 30, 2023 Mosm Dorn, City of Lincoln Pool Lincol	Palm Beach County	Canyon District Park Development Project	Palm Beach	\$	200,000.00	October 6, 2020	June 30, 2023
Taylor County	Hallandale Beach, City of	Sunrise Park	Broward	\$	200,000.00	October 6, 2020	June 30, 2023
Indian Trail Improvement District	Casselberry, City of	Wheel Park - Casselberry - Phase 2	Seminole	\$	200,000.00	October 6, 2020	June 30, 2023
Waschula, City of Crews Park Parks at Pace River Project Phase III Hardee \$ 200,000.00 Cutober 8, 2020 June 30, 2023	Taylor County	Taylor County Sports Complex Phase 6	Taylor	\$	200,000.00	October 8, 2020	June 30, 2023
Mount Down, City of Lincoln Pool	Indian Trail Improvement District	Acreage Community Park	Palm Beach	\$	200,000.00	October 6, 2020	June 30, 2023
Key Biscyme, Village of S30 Cnaton Phase Miami-Dade \$ 200,000.0 October 8, 2020 June 30, 2023	Wauchula, City of	Crews Park/Parks at Peace River Project Phase III	Hardee	\$	200,000.00	October 8, 2020	June 30, 2023
Niewille, City of	Mount Dora, City of	Lincoln Pool	Lake	\$	200,000.00	October 8, 2020	June 30, 2023
Dinion County	Key Biscayne, Village of	530 Crandon Phase I	Miami-Dade	\$	200,000.00	October 8, 2020	June 30, 2023
Arcadia, City of Louis Anderson/MI, Park Decoto S 200,000.00 November 5, 2020 June 30, 2023	Niceville, City of	Turkey Creek Park: Water Recreation Use Facility	Okaloosa	\$	108,750.00	October 8, 2020	June 30, 2023
Hamilton County	Union County	O.J. Phillips Recreation Park	Union	\$	165,000.00	October 8, 2020	June 30, 2023
Hilliard, Town of Oxford Street Park Phase IV	Arcadia, City of	Louis Anderson/MLK Park	Desoto	\$	200,000.00	November 5, 2020	June 30, 2023
Hilliand, Town of Town Hall Park Phase Nassau \$ 200,000.00 November \$, 2020 June \$0, 2023 Walton County Eagle Springs Golf and Recreation Center Improvements Walton \$ 200,000.00 November \$, 2020 June \$0, 2023 Pasco County Crews Lake Wilderness Park Public Use Enhancements Pasco \$ 200,000.00 December 23, 2020 June 30, 2023 Pasco County Crews Lake Wilderness Park Public Use Enhancements Pasco \$ 200,000.00 December 23, 2020 June 30, 2023 Pasco County Beacon Square Park Public Use Enhancements Pasco \$ 100,000.00 December 23, 2020 June 30, 2023 Pasco County Beacon Square Park Public Use Enhancements Pasco \$ 100,000.00 December 22, 2020 June 30, 2023 West Minami, City of West Minami Recreation Facilities Minami-Dade \$ 200,000.00 December 23, 2020 June 30, 2023 Pasco County Beacon Square Park Public Courts Pinellas \$ 200,000.00 December 23, 2020 June 30, 2023 Port St. Lucic, City of Baynead Complex Sand Volleyball Courts Pinellas \$ 200,000.00 December 23, 2020 June 30, 2023 Port St. Lucic, City of Winterlakes Park - Phase II Improvements St. Lucic \$ 200,000.00 December 23, 2020 June 30, 2023 Port St. Lucic, City of Winterlakes Park - Phase II Improvements St. Lucic \$ 200,000.00 December 23, 2020 June 30, 2023 Santa Rosa County Swenson Park Improvements St. Lucic \$ 200,000.00 December 23, 2020 June 30, 2023 Santa Rosa County Swenson Park Improvements Santa Rosa \$ 200,000.00 December 23, 2020 June 30, 2023 Royal Palm Beach, Village of Bob Marcello Park Palm Beach \$ 200,000.00 December 23, 2020 June 30, 2023 Royal Enhance Sundami Park Palm Beach \$ 200,000.00 December 23, 2020 June 30, 2023 Cutler Bay, Town of Franjo Park Restoration Project Minami-Dade \$ 200,000.00 December 23, 2020 June 30, 2023 Bonifay, City of Veterans Memorial Park Improvements St. Johns \$ 200,000.00 November 10, 2020	Hamilton County	Hamilton County Recreational Fields	Hamilton	\$	200,000.00	November 5, 2020	June 30, 2023
Walton County Eagle Springs Golf and Recreation Center Improvements Walton \$ 200,000.00 November \$, 2020 June 30, 2023 Walton County Ghentsville Park Phase I Walton \$ 200,000.00 November \$, 2020 June 30, 2023 Pasco County Crews Lake Wilderness Park Public Use Enhancements Pasco \$ 200,000.00 December 23, 2020 June 30, 2023 Oldsmar, City of Oldsmar Sports Complex Renovation Pinellas \$ 200,000.00 December 23, 2020 June 30, 2023 Pasco County Beacon Square Park Public Use Enhancements Pasco \$ 100,000.00 December 22, 2020 June 30, 2023 Pasco County Beacon Square Park Public Use Enhancements Pasco \$ 100,000.00 December 23, 2020 June 30, 2023 Largo, City of West Miami Recreation Facilities Miami-Dade \$ 200,000.00 December 23, 2020 June 30, 2023 Largo, City of Baynead Complex Sand Volleyball Courts Pinellas \$ 200,000.00 December 23, 2020 June 30, 2023 Horn St. Lucie, City of Winterlakes Park - Phase II Improvements St. Lucie \$ 200,000.00 December 23, 2020 June 30,	Hilliard, Town of	Oxford Street Park Phase IV	Nassau	\$	200,000.00	November 5, 2020	June 30, 2023
Walton County Ghentsville Park Phase I Walton \$ 200,000.00 November 5, 2020 June 30, 2023 Pasco County Crews Lake Wilderness Park Public Use Enhancements Pasco \$ 200,000.00 December 23, 2020 June 30, 2023 Pasco County Beacon Square Park Public Use Enhancements Pinellas \$ 200,000.00 December 23, 2020 June 30, 2023 Pasco County Beacon Square Park Public Use Enhancements Pasco \$ 100,000.00 December 22, 2020 June 30, 2023 West Miami, City of West Miami Recreation Facilities Miami-Dade \$ 200,000.00 December 23, 2020 June 30, 2023 Largo, City of Baynead Complex Sand Volleyball Courts Pinellas \$ 200,000.00 December 23, 2020 June 30, 2023 Horn Sct. Lucie, City of Winterfakes Park - Phase II Improvements St. Lucie \$ 200,000.00 December 23, 2020 June 30, 2023 Homestead, City of Mayor Roscoe Warren Municipal Park Miami-Dade \$ 125,000.00 December 23, 2020 June 30, 2023 Santa Rosa County Swenson Park Improvements Santa Rosa \$ 200,000.00 December 23, 2020 June 30, 2023<	Hilliard, Town of	Town Hall Park Phase I	Nassau	\$	200,000.00	November 5, 2020	June 30, 2023
Pasco County	Walton County	Eagle Springs Golf and Recreation Center Improvements	Walton	\$	200,000.00	November 5, 2020	June 30, 2023
Oldsmar, City of Oldsmar Sports Complex Renovation Pinellas \$ 200,000.00 December 23, 2020 June 30, 2023 Pasco County Beacon Square Park Public Use Enhancements Pasco \$ 100,000.00 December 22, 2020 June 30, 2023 West Miami, City of West Miami Recreation Facilities Miami-Dade \$ 200,000.00 December 23, 2020 June 30, 2023 Largo, City of Baynead Complex Sand Volleyball Courts Pinellas \$ 200,000.00 December 23, 2020 June 30, 2023 Dort St. Lucie, City of Winterlakes Park - Phase II Improvements St. Lucie \$ 200,000.00 December 23, 2020 June 30, 2023 Dort St. Lucie, City of Winterlakes Park - Phase II Improvements St. Lucie \$ 200,000.00 December 23, 2020 June 30, 2023 Dart St. Lucie, City of Mayor Roscoe Warren Municipal Park Miami-Dade \$ 125,000.00 December 23, 2020 June 30, 2023 Dart St. Lucie, City of Mayor Roscoe Warren Municipal Park Miami-Dade \$ 200,000.00 December 23, 2020 June 30, 2023 Dart Boach, Village of Bob Marcello Park Palm Beach \$ 200,000.00 December 23, 2020 June 30, 2023 Dart Boach, Village of Bob Marcello Park Palm Beach \$ 200,000.00 December 23, 2020 June 30, 2023 Dart Boach, Village of Commons Park Palm Beach \$ 200,000.00 December 23, 2020 June 30, 2023 Dart Boach, City of Parajo Park Restoration Project Miami-Dade \$ 200,000.00 December 23, 2020 June 30, 2023 Dart Board, Village of Parajo Park Restoration Project Miami-Dade \$ 200,000.00 December 23, 2020 June 30, 2023 Dart Board, Village of Parajo Park Restoration Project Miami-Dade \$ 200,000.00 December 23, 2020 June 30, 2023 Dart Board, City of North Pompano Hardscape and Landscape Broward \$ 200,000.00 November 10, 2020 June 30, 2023 Dart Board, City of North Pompano Hardscape and Landscape Broward \$ 200,000.00 November 10, 2020 June 30, 2023 Dart Board, City of December 23, 200,000.00 October 8, 2020 June 30, 2023 Dart Boach, City of December 23	Walton County	Ghentsville Park Phase I	Walton	\$	200,000.00	November 5, 2020	June 30, 2023
Pasco Country Beacon Square Park Public Use Enhancements Pasco \$ 100,000.00 December 22, 2020 June 30, 2023	Pasco County	Crews Lake Wilderness Park Public Use Enhancements	Pasco	\$	200,000.00	December 23, 2020	June 30, 2023
West Miami, City of West Miami Recreation Facilities Miami-Dade \$ 200,000.00 December 23, 2020 June 30, 2023 Largo, City of Baynead Complex Sand Volleyball Courts Pinellas \$ 200,000.00 December 23, 2020 June 30, 2023 Homestead, City of Winterlakes Park - Phase II Improvements St. Lucie \$ 200,000.00 December 23, 2020 June 30, 2023 Homestead, City of Mayor Roscoe Warren Municipal Park Miami-Dade \$ 125,000.00 December 23, 2020 June 30, 2023 Homestead, City of Mayor Roscoe Warren Municipal Park Miami-Dade \$ 125,000.00 December 23, 2020 June 30, 2023 Santa Rosa County Swenson Park Improvements Santa Rosa \$ 200,000.00 December 23, 2020 June 30, 2023 Royal Palm Beach, Village of Bob Marcello Park Palm Beach \$ 200,000.00 December 23, 2020 June 30, 2023 Royal Palm Beach, Village of Commons Park Palm Beach \$ 200,000.00 December 23, 2020 June 30, 2023 Royal Palm Beach, Village of Franjo Park Restoration Project Miami-Dade \$ 200,000.00 December 23, 2020 June 30, 2023 Cutler Bay, Town of Franjo Park Restoration Project Miami-Dade \$ 200,000.00 February 15, 2021 June 30, 2023 Pompano Beach, City of North Pompano Hardscape and Landscape Broward \$ 200,000.00 February 15, 2021 June 30, 2023 St. Augustine Beach, City of Veterans' Memorial Park Improvements Holmes \$ 200,000.00 November 15, 2020 June 30, 2023 St. Augustine Beach, City of Gean Hammock Park Phase II Improvements St. Johns \$ 106,500.00 October 8, 2020 June 30, 2023 Brooksville, City of Tom Varn Park Playground Redevelopment Hernando \$ 112,500.00 October 8, 2020 June 30, 2023 Brooksville, City of Tom Varn Park Playground Redevelopment Hernando \$ 112,500.00 October 8, 2020 June 30, 2023 Webster, City of Hawthorne, Little League Orange Creek Nature Park Plase II Sumter \$ 50,000.00 October 8, 2020 June 30, 2023 Webster, City of Hawthorne, City of	Oldsmar, City of	Oldsmar Sports Complex Renovation	Pinellas	\$	200,000.00	December 23, 2020	June 30, 2023
Largo, City of Baynead Complex Sand Volleyball Courts Pinellas \$ 200,000.00 December 23, 2020 June 30, 2023	Pasco County	Beacon Square Park Public Use Enhancements	Pasco	\$	100,000.00	December 22, 2020	June 30, 2023
Port St. Lucie, City of Winterlakes Park - Phase II Improvements St. Lucie \$ 200,000.00 December 23, 2020 June 30, 2023 Homestead, City of Mayor Roscoe Warren Municipal Park Miami-Dade \$ 125,000.00 December 23, 2020 June 30, 2023 Royal Palm Beach, Village of Bob Marcello Park Palm Beach \$ 200,000.00 December 23, 2020 June 30, 2023 Royal Palm Beach, Village of Commons Park Palm Beach \$ 200,000.00 December 23, 2020 June 30, 2023 Royal Palm Beach, Village of Commons Park Palm Beach \$ 200,000.00 December 23, 2020 June 30, 2023 Royal Palm Beach, Village of Commons Park Palm Beach \$ 200,000.00 December 23, 2020 June 30, 2023 Royal Palm Beach, City of Franjo Park Restoration Project Miami-Dade \$ 200,000.00 December 23, 2020 June 30, 2023 Royal Palm Beach, City of North Pompano Hardscape and Landscape Broward \$ 200,000.00 November 10, 2020 June 30, 2023 Bonifay, City of Veterans' Memorial Park Improvements Holmes \$ 200,000.00 November 10, 2020 June 30, 2023 St. Augustine Beach, City of Ocean Hammock Park Phase II Improvements Lafayette \$ 200,000.00 October 8, 2020 June 30, 2023 Archer, City of Wilson Robinson Park Improvements Lafayette \$ 200,000.00 October 8, 2020 June 30, 2023 Broksville, City of Wilson Robinson Park Improvements Alachua \$ 200,000.00 October 8, 2020 June 30, 2023 Broksville, City of Tom Varn Park Playground Redevelopment Hernando \$ 112,500.00 October 8, 2020 June 30, 2023 Broksville, City of Hawthorne Little League Orange Creek Nature Park Phase II Alachua \$ 50,000.00 October 8, 2020 June 30, 2023 Webster, City of Hawthorne Little League Orange Creek Nature Park Phase II Alachua \$ 50,000.00 October 8, 2020 June 30, 2023 Webster, City of Hawthorne Athletic Park Phase I Sumter \$ 50,000.00 October 8, 2020 June 30, 2023 Hawthorne, City of Lone Pine Park Palm Beach \$ 50,000.00	West Miami, City of	West Miami Recreation Facilities	Miami-Dade	\$	200,000.00	December 23, 2020	June 30, 2023
Homestead, City of Mayor Roscoe Warren Municipal Park Miami-Dade \$ 125,000.00 December 23, 2020 June 30, 2023 Santa Rosa County Swenson Park Improvements Santa Rosa \$ 200,000.00 December 23, 2020 June 30, 2023 Royal Palm Beach, Village of Bob Marcello Park Palm Beach \$ 200,000.00 December 23, 2020 June 30, 2023 Royal Palm Beach, Village of Commons Park Palm Beach \$ 200,000.00 December 23, 2020 June 30, 2023 Cutler Bay, Town of Franjo Park Restoration Project Miami-Dade \$ 200,000.00 February 15, 2021 June 30, 2023 Pompano Beach, City of North Pompano Hardscape and Landscape Broward \$ 200,000.00 November 10, 2020 June 30, 2023 Bonifay, City of Veterans' Memorial Park Improvements Holmes \$ 200,000.00 November 10, 2020 June 30, 2023 Bonifay, City of Veterans' Memorial Park Improvements St. Johns \$ 106,500.00 November 5, 2020 June 30, 2023 Lafayette County Edward Perry Sports Complex Improvements Lafayette \$ 200,000.00 November 8, 2020 June 30, 2023 Lafayette County Edward Perry Sports Complex Improvements Lafayette \$ 200,000.00 October 8, 2020 June 30, 2023 Brooksville, City of Wilson Robinson Park Improvements Hemando \$ 200,000.00 October 8, 2020 June 30, 2023 Brooksville, City of Tom Varn Park Playground Redevelopment Hemando \$ 112,500.00 October 8, 2020 June 30, 2023 Brooksville, City of Veterans Community Multi-Generational Play Area Collier \$ 200,000.00 October 8, 2020 June 30, 2023 Hawthorne, City of Hawthorne Little League Orange Creek Nature Park Phase II Alachua \$ 50,000.00 November 5, 2020 June 30, 2023 Hawthorne, City of Hawthorne Athletic Park Phase IV Alachua \$ 50,000.00 November 5, 2020 June 30, 2023 Hawthorne, City of Hawthorne Athletic Park Phase IV Alachua \$ 50,000.00 November 5, 2020 June 30, 2023 Miramar, City of Lone Pine Park Brase IV Alachua \$ 50,000.00 November 5, 2020 June 30, 2023 Miramar, City of Flamingo Estates Park Brown Setates Park Palm Beach \$ 50,000.00 November 5, 2020 June 30, 2023 Miramar, City of Flamingo E	Largo, City of	Baynead Complex Sand Volleyball Courts	Pinellas	\$	200,000.00	December 23, 2020	June 30, 2023
Santa Rosa County Swenson Park Improvements Santa Rosa \$ 200,000.00 December 23, 2020 June 30, 2023 Royal Palm Beach, Village of Bob Marcello Park Palm Beach \$ 200,000.00 December 23, 2020 June 30, 2023 Royal Palm Beach, Village of Commons Park Palm Beach \$ 200,000.00 December 23, 2020 June 30, 2023 Cutler Bay, Town of Franjo Park Restoration Project Miami-Dade \$ 200,000.00 North Pompano Hardscape and Landscape Broward \$ 200,000.00 November 10, 2020 June 30, 2023 Bonifay, City of Veterans' Memorial Park Improvements Holmes \$ 200,000.00 November 10, 2020 June 30, 2023 St. Augustine Beach, City of Ocean Hammock Park Phase II Improvements St. Johns \$ 106,500.00 October 8, 2020 June 30, 2023 Lafayette County Edward Perry Sports Complex Improvements Lafayette \$ 200,000.00 October 8, 2020 June 30, 2023 Brooksville, City of Wilson Robinson Park Improvements Alachua \$ 200,000.00 October 8, 2020 June 30, 2023 Marco Island, City of Veterans Community Multi-Generational Play Area <td>Port St. Lucie, City of</td> <td>Winterlakes Park - Phase II Improvements</td> <td>St. Lucie</td> <td>\$</td> <td>200,000.00</td> <td>December 23, 2020</td> <td>June 30, 2023</td>	Port St. Lucie, City of	Winterlakes Park - Phase II Improvements	St. Lucie	\$	200,000.00	December 23, 2020	June 30, 2023
Royal Palm Beach, Village of Sub Marcello Park Palm Beach \$ 200,000.00 December 23, 2020 June 30, 2023	Homestead, City of	Mayor Roscoe Warren Municipal Park	Miami-Dade	\$	125,000.00	December 23, 2020	June 30, 2023
Royal Palm Beach, Village of Commons Park Palm Beach \$ 200,000.00 December 23, 2020 June 30, 2023 Cutler Bay, Town of Franjo Park Restoration Project Miami-Dade \$ 200,000.00 February 15, 2021 June 30, 2023 Pompano Beach, City of North Pompano Hardscape and Landscape Broward \$ 200,000.00 November 10, 2020 June 30, 2023 Bonifay, City of Veterans' Memorial Park Improvements Holmes \$ 200,000.00 November 5, 2020 June 30, 2023 St. Augustine Beach, City of Ocean Hammock Park Phase II Improvements St. Johns \$ 106,500.00 October 8, 2020 June 30, 2023 Lafayette County Edward Perry Sports Complex Improvements Lafayette \$ 200,000.00 October 8, 2020 June 30, 2023 Archer, City of Wilson Robinson Park Improvements Alachua \$ 200,000.00 October 8, 2020 June 30, 2023 Brooksville, City of Tom Varn Park Playground Redevelopment Hernando \$ 112,500.00 October 8, 2020 June 30, 2023 Marco Island, City of Veterans Community Multi-Generational Play Area Collier \$ 200,000.00 October 8, 2020	Santa Rosa County	Swenson Park Improvements	Santa Rosa	\$	200,000.00	December 23, 2020	June 30, 2023
Cutler Bay, Town of Franjo Park Restoration Project Miami-Dade \$ 200,000.00 February 15, 2021 June 30, 2023 Pompano Beach, City of North Pompano Hardscape and Landscape Broward \$ 200,000.00 November 10, 2020 June 30, 2023 Bonifay, City of Veterans' Memorial Park Improvements Holmes \$ 200,000.00 November 5, 2020 June 30, 2023 St. Augustine Beach, City of Ocean Hammock Park Phase II Improvements St. Johns \$ 106,500.00 October 8, 2020 June 30, 2023 Lafayette County Edward Perry Sports Complex Improvements Lafayette \$ 200,000.00 October 8, 2020 June 30, 2023 Archer, City of Wilson Robinson Park Improvements Alachua \$ 200,000.00 October 8, 2020 June 30, 2023 Brooksville, City of Wilson Robinson Park Improvements Hermando \$ 112,500.00 October 8, 2020 June 30, 2023 Marco Island, City of Veterans Community Multi-Generational Play Area Collier \$ 200,000.00 October 8, 2020 June 30, 2023 Hawthorne, City of Hawthorne Little League Orange Creek Nature Park Phase II Alachua \$ 50,000.00	Royal Palm Beach, Village of	Bob Marcello Park	Palm Beach	\$	200,000.00	December 23, 2020	June 30, 2023
Pompano Beach, City of North Pompano Hardscape and Landscape Broward \$ 200,000.00 November 10, 2020 June 30, 2023 Bonifay, City of Veterans' Memorial Park Improvements Holmes \$ 200,000.00 November 5, 2020 June 30, 2023 St. Augustine Beach, City of Ocean Hammock Park Phase II Improvements St. Johns \$ 106,500.00 October 8, 2020 June 30, 2023 Lafayette County Edward Perry Sports Complex Improvements Lafayette \$ 200,000.00 October 8, 2020 June 30, 2023 Archer, City of Wilson Robinson Park Improvements Alachua \$ 200,000.00 October 8, 2020 June 30, 2023 Brooksville, City of Tom Varn Park Playground Redevelopment Hernando \$ 112,500.00 October 8, 2020 June 30, 2023 Marco Island, City of Veterans Community Multi-Generational Play Area Collier \$ 200,000.00 October 8, 2020 June 30, 2023 Hawthorne, City of Hawthorne Little League Orange Creek Nature Park Phase II Alachua \$ 50,000.00 October 8, 2020 June 30, 2023 Webster, City of B M Hewitt Park Phase I Sumter \$ 50,000.00 November 5, 2020 June 30, 2023 Hawthorne, City of Hawthorne Athletic Park Phase IV Alachua \$ 50,000.00 October 8, 2020 June 30, 2023 Riviera Beach, City of Lone Pine Park Park Phase IV Alachua \$ 50,000.00 November 5, 2020 June 30, 2023 Riviera Beach, City of Flamingo Estates Park Park Palm Servard \$ 50,000.00 November 5, 2020 June 30, 2023	Royal Palm Beach, Village of	Commons Park	Palm Beach	\$	200,000.00	December 23, 2020	June 30, 2023
Bonifay, City of Veterans' Memorial Park Improvements Holmes \$ 200,000.00 November 5, 2020 June 30, 2023 St. Augustine Beach, City of Ocean Hammock Park Phase II Improvements St. Johns \$ 106,500.00 October 8, 2020 June 30, 2023 Lafayette County Edward Perry Sports Complex Improvements Lafayette \$ 200,000.00 October 8, 2020 June 30, 2023 Archer, City of Wilson Robinson Park Improvements Alachua \$ 200,000.00 October 8, 2020 June 30, 2023 Brooksville, City of Tom Varn Park Playground Redevelopment Hernando \$ 112,500.00 October 8, 2020 June 30, 2023 Marco Island, City of Veterans Community Multi-Generational Play Area Collier \$ 200,000.00 October 8, 2020 June 30, 2023 Hawthorne, City of Hawthorne Little League Orange Creek Nature Park Phase II Alachua \$ 50,000.00 October 8, 2020 June 30, 2023 Webster, City of B M Hewitt Park Phase I Sumter \$ 50,000.00 November 5, 2020 June 30, 2023 Hawthorne, City of Hawthorne Athletic Park Phase IV Alachua \$ 50,000.00 November 5, 2020 June 30, 2023 Riviera Beach, City of Lone Pine Park Broward \$ 50,000.00 November 5, 2020 June 30, 2023 Miramar, City of Flamingo Estates Park	Cutler Bay, Town of	Franjo Park Restoration Project	Miami-Dade	\$	200,000.00	February 15, 2021	June 30, 2023
St. Augustine Beach, City of Ocean Hammock Park Phase II Improvements St. Johns \$ 106,500.00 October 8, 2020 June 30, 2023 Lafayette County Edward Perry Sports Complex Improvements Lafayette \$ 200,000.00 October 8, 2020 June 30, 2023 Archer, City of Wilson Robinson Park Improvements Alachua \$ 200,000.00 October 8, 2020 June 30, 2023 Brooksville, City of Tom Varn Park Playground Redevelopment Hernando \$ 112,500.00 October 8, 2020 June 30, 2023 Marco Island, City of Veterans Community Multi-Generational Play Area Collier \$ 200,000.00 October 8, 2020 June 30, 2023 Hawthorne, City of Hawthorne Little League Orange Creek Nature Park Phase II Alachua \$ 50,000.00 October 8, 2020 June 30, 2023 Webster, City of B M Hewitt Park Phase I Sumter \$ 50,000.00 November 5, 2020 June 30, 2023 Hawthorne, City of Hawthorne Athletic Park Phase IV Alachua \$ 50,000.00 October 8, 2020 June 30, 2023 Riviera Beach, City of Lone Pine Park Brownd \$ 50,000.00 November 5, 2020 June 30, 2023 Miramar, City of Flamingo Estates Park Brownd \$ 50,000.00 October 8, 2020 June 30, 2023	Pompano Beach, City of	North Pompano Hardscape and Landscape	Broward	\$	200,000.00	November 10, 2020	June 30, 2023
Lafayette CountyEdward Perry Sports Complex ImprovementsLafayette\$ 200,000.00October 8, 2020June 30, 2023Archer, City ofWilson Robinson Park ImprovementsAlachua\$ 200,000.00October 8, 2020June 30, 2023Brooksville, City ofTom Varn Park Playground RedevelopmentHernando\$ 112,500.00October 8, 2020June 30, 2023Marco Island, City ofVeterans Community Multi-Generational Play AreaCollier\$ 200,000.00October 8, 2020June 30, 2023Hawthorne, City ofHawthorne Little League Orange Creek Nature Park Phase IIAlachua\$ 50,000.00October 8, 2020June 30, 2023Webster, City ofB M Hewitt Park Phase ISumter\$ 50,000.00November 5, 2020June 30, 2023Hawthorne, City ofHawthorne Athletic Park Phase IVAlachua\$ 50,000.00October 8, 2020June 30, 2023Riviera Beach, City ofLone Pine ParkPalm Beach\$ 50,000.00November 5, 2020June 30, 2023Miramar, City ofFlamingo Estates ParkBroward\$ 50,000.00October 8, 2020June 30, 2023		Veterans' Memorial Park Improvements	Holmes	\$	200,000.00	November 5, 2020	June 30, 2023
Archer, City of Wilson Robinson Park Improvements Alachua \$ 200,000.00 October 8, 2020 June 30, 2023 Brooksville, City of Tom Varn Park Playground Redevelopment Hernando \$ 112,500.00 October 8, 2020 June 30, 2023 Marco Island, City of Veterans Community Multi-Generational Play Area Collier \$ 200,000.00 October 8, 2020 June 30, 2023 Hawthorne, City of Hawthorne Little League Orange Creek Nature Park Phase II Alachua \$ 50,000.00 October 8, 2020 June 30, 2023 Webster, City of B M Hewitt Park Phase I Sumter \$ 50,000.00 November 5, 2020 June 30, 2023 Hawthorne, City of Hawthorne Athletic Park Phase IV Alachua \$ 50,000.00 October 8, 2020 June 30, 2023 Riviera Beach, City of Lone Pine Park Brake Broward \$ 50,000.00 November 5, 2020 June 30, 2023 Miramar, City of Flamingo Estates Park Broward \$ 50,000.00 October 8, 2020 June 30, 2023	St. Augustine Beach, City of	Ocean Hammock Park Phase II Improvements	St. Johns	\$	106,500.00	October 8, 2020	June 30, 2023
Brooksville, City of Tom Varn Park Playground Redevelopment Hernando \$ 112,500.00 October 8, 2020 June 30, 2023 Marco Island, City of Veterans Community Multi-Generational Play Area Collier \$ 200,000.00 October 8, 2020 June 30, 2023 Hawthorne, City of Hawthorne Little League Orange Creek Nature Park Phase II Alachua \$ 50,000.00 October 8, 2020 June 30, 2023 Webster, City of B M Hewitt Park Phase I Sumter \$ 50,000.00 November 5, 2020 June 30, 2023 Hawthorne, City of Hawthorne Athletic Park Phase IV Alachua \$ 50,000.00 October 8, 2020 June 30, 2023 Riviera Beach, City of Lone Pine Park Phase IV Solono November 5, 2020 June 30, 2023 Miramar, City of Flamingo Estates Park Broward \$ 50,000.00 October 8, 2020 June 30, 2023	Lafayette County	Edward Perry Sports Complex Improvements	Lafayette	\$	200,000.00	October 8, 2020	June 30, 2023
Marco Island, City of Veterans Community Multi-Generational Play Area Collier \$ 200,000.00 October 8, 2020 June 30, 2023 Hawthorne, City of Hawthorne Little League Orange Creek Nature Park Phase II Alachua \$ 50,000.00 October 8, 2020 June 30, 2023 Webster, City of B M Hewitt Park Phase I Sumter \$ 50,000.00 November 5, 2020 June 30, 2023 Hawthorne, City of Hawthorne Athletic Park Phase IV Alachua \$ 50,000.00 October 8, 2020 June 30, 2023 Riviera Beach, City of Lone Pine Park Phase IV Palm Beach \$ 50,000.00 November 5, 2020 June 30, 2023 Miramar, City of Flamingo Estates Park Broward \$ 50,000.00 October 8, 2020 June 30, 2023	Archer, City of	Wilson Robinson Park Improvements	Alachua	\$	200,000.00	October 8, 2020	June 30, 2023
Hawthorne, City of Hawthorne Little League Orange Creek Nature Park Phase II Alachua \$ 50,000.00 October 8, 2020 June 30, 2023 Webster, City of B M Hewitt Park Phase I Sumter \$ 50,000.00 November 5, 2020 June 30, 2023 Hawthorne, City of Hawthorne Athletic Park Phase IV Alachua \$ 50,000.00 October 8, 2020 June 30, 2023 Riviera Beach, City of Lone Pine Park Park Phase IV Solution Soluti	Brooksville, City of	Tom Varn Park Playground Redevelopment	Hernando	\$	112,500.00	October 8, 2020	June 30, 2023
Webster, City ofB M Hewitt Park Phase ISumter\$ 50,000.00November 5, 2020June 30, 2023Hawthorne, City ofHawthorne Athletic Park Phase IVAlachua\$ 50,000.00October 8, 2020June 30, 2023Riviera Beach, City ofLone Pine ParkPalm Beach\$ 50,000.00November 5, 2020June 30, 2023Miramar, City ofFlamingo Estates ParkBroward\$ 50,000.00October 8, 2020June 30, 2023	Marco Island, City of	Veterans Community Multi-Generational Play Area	Collier	\$	200,000.00	October 8, 2020	June 30, 2023
Hawthorne, City of Hawthorne Athletic Park Phase IV Alachua \$ 50,000.00 October 8, 2020 June 30, 2023 Riviera Beach, City of Lone Pine Park Phase IV Palm Beach \$ 50,000.00 November 5, 2020 June 30, 2023 Miramar, City of Flamingo Estates Park Broward \$ 50,000.00 October 8, 2020 June 30, 2023	Hawthorne, City of	Hawthorne Little League Orange Creek Nature Park Phase II	Alachua	\$	50,000.00	October 8, 2020	June 30, 2023
Riviera Beach, City of Lone Pine Park Palm Beach \$ 50,000.00 November 5, 2020 June 30, 2023 Miramar, City of Flamingo Estates Park Broward \$ 50,000.00 October 8, 2020 June 30, 2023	Webster, City of	B M Hewitt Park Phase I	Sumter	\$	50,000.00	November 5, 2020	June 30, 2023
Miramar, City of Flamingo Estates Park Broward \$ 50,000.00 October 8, 2020 June 30, 2023	Hawthorne, City of	Hawthorne Athletic Park Phase IV	Alachua	\$	50,000.00	October 8, 2020	June 30, 2023
	Riviera Beach, City of	Lone Pine Park	Palm Beach	\$	50,000.00	November 5, 2020	June 30, 2023
Lake Hamilton, Town of Gunter Park Phase II Polk \$ 50,000.00 October 8, 2020 June 30, 2023	Miramar, City of	Flamingo Estates Park	Broward	\$	50,000.00	October 8, 2020	June 30, 2023
	Lake Hamilton, Town of	Gunter Park Phase II	Polk	\$	50,000.00	October 8, 2020	June 30, 2023

Florida Forever Approved Commitments Continued

				Purchase Price/	Anticipated Board	Anticipated Closing/
Project	Parcel/Capital Project Title	County	Acres	Contract Amount	Approval/Contract Date	Expenditure Date
Chipley, City of	Pals Park Phase IX	Washington		\$ 50,000.00	October 8, 2020	June 30, 2023
Tamarac, City of	Caporella Park Enhancement Project	Broward		\$ 50,000.00	November 12, 2020	June 30, 2023
Pierson, Town of	Palmetto Avenue Park Phase I	Volusia		\$ 50,000.00	October 8, 2020	June 30, 2023
Midway, City of	Hilltop East Phase IV	Gadsden		\$ 50,000.00	November 5, 2020	June 30, 2023
Webster, City of	Sam Harris Park Phase III	Sumter		\$ 50,000.00	November 5, 2020	June 30, 2023
Calhoun County	Hugh Creek Park	Calhoun		\$ 50,000.00	October 8, 2020	June 30, 2023
Astatula, Town of	Kirkwood Park Phase II	Lake		\$ 50,000.00	October 8, 2020	June 30, 2023
Wausau, Town of	Possum Palace Park Phase VI	Washington		\$ 50,000.00	October 8, 2020	June 30, 2023
Wausau, Town of	George M. Rogers Recreational Complex Phase IV	Washington		\$ 50,000.00	October 8, 2020	June 30, 2023
Oviedo, City of	Sweetwater Park	Seminole		\$ 50,000.00	October 8, 2020	June 30, 2023
Palm Springs, City of	Sabal Palm Park	Palm Beach		\$ 50,000.00	October 8, 2020	June 30, 2023
Live Oak, City of	John Hale Park Phase III	Suwannee		\$ 50,000.00	October 8, 2020	June 30, 2023
Tequesta, Village of	Remembrance Park	Palm Beach		\$ 50,000.00	November 5, 2020	June 30, 2023
Wilton Manors, City of	Colohatchee Park Expansion Project	Broward		\$ 50,000.00	October 8, 2020	June 30, 2023
Clermont, City of	Waterfront Park	Lake		\$ 50,000.00	October 8, 2020	June 30, 2023
Callahan, Town of	Depot Park Phase I	Nassau		\$ 50,000.00	October 8, 2020	June 30, 2023
Bronson, Town of	James Cobb Park Phase V	Levy		\$ 50,000.00	October 8, 2020	June 30, 2023
Bushnell, City of	MLK Park	Sumter		\$ 50,000.00	October 8, 2020	June 30, 2023
Sebring, City of	Max Long Field Recreational Complex Phase I	Highlands		\$ 50,000.00	November 5, 2020	June 30, 2023
Palm Springs, City of	Sago Palm Park	Palm Beach		\$ 50,000.00	October 8, 2020	June 30, 2023
Waldo, City of	Waldo Canal Park Phase I	Alachua		\$ 50,000.00	October 8, 2020	June 30, 2023
Crescent City, City of	Fletcher Park Phase II	Putnam		\$ 50,000.00	November 5, 2020	June 30, 2023
Tequesta, Village of	Constitution Park	Palm Beach		\$ 50,000.00	November 5, 2020	June 30, 2023
Lake Hamilton, Town of	Detour Road Ball Park Phase I	Polk		\$ 50,000.00	October 8, 2020	June 30, 2023
Suwannee County	Douglass Park Phase II	Suwannee		\$ 50,000.00	October 8, 2020	June 30, 2023
Wellington, Village of	Greenbriar Park	Palm Beach		\$ 50,000.00	November 5, 2020	June 30, 2023
Liberty County	Veterans Park Improvements	Liberty		\$ 50,000.00	November 5, 2020	June 30, 2023
Waldo, City of	Veterans Park Phase III	Alachua		\$ 50,000.00	October 8, 2020	June 30, 2023
Palatka, City of	Hank Bryan Park Phase II	Putnam		\$ 50,000.00	November 5, 2020	June 30, 2023
Davenport, City of	Lewis Mathews Complex Phase II	Polk		\$ 50,000.00	November 5, 2020	June 30, 2023
Grand Ridge, Town of	Grand Ridge City Park Phase II	Jackson		\$ 50,000.00	October 8, 2020	June 30, 2023
Sopchoppy, City of	Myron B. Hodge City Park Phase I	Wakulla		\$ 50,000.00	October 8, 2020	June 30, 2023
Indian Trail Improvement District	Sycamore Park	Palm Beach		\$ 50,000.00	October 8, 2020	June 30, 2023
Calhoun County	Mossy Pond Park	Calhoun		\$ 50,000.00	October 8, 2020	June 30, 2023
Milton, City of	Lucille Johnson Park	Santa Rosa		\$ 50,000.00	October 8, 2020	June 30, 2023
Grand Ridge, Town of	John Thomas Porter Recreation Complex	Jackson		\$ 50,000.00	October 8, 2020	June 30, 2023
Bowling Green, City of	Main Street Park Phase I	Hardee		\$ 50,000.00	October 8, 2020	June 30, 2023
Greenville, Town of	Haffye Hayes Park	Madison		\$ 50,000.00	October 8, 2020	June 30, 2023
Umatilla, City of	Cadwell Park Phase II	Lake		\$ 50,000.00	October 8, 2020	June 30, 2023
Oakland Park, City of	Carter Woodson Park	Broward		\$ 50,000.00	October 8, 2020	June 30, 2023
Jasper, City of	Cypress Park Phase II	Hamilton		\$ 50,000.00	October 8, 2020	June 30, 2023
Apopka, City of	Northwest Recreation Complex	Orange		\$ 50,000.00	October 8, 2020	June 30, 2023
Sebring, City of	Sebring Skateboard Park Phase I	Highlands		\$ 50,000.00	November 5, 2020	June 30, 2023
Taylor County	Southside Park	Taylor		\$ 50,000.00	October 8, 2020	June 30, 2023
Belleair Bluffs, City of	Playground, Picnic, & Exercise Park	Pinellas		\$ 50,000.00	October 8, 2020	June 30, 2023
Alford, Town of	Donald S. Smith Memorial Park Phase V	Jackson		\$ 50,000.00	January 15, 2021	June 30, 2023
Jasper, City of	Buddy Parker Park Phase II	Hamilton		\$ 50,000.00	October 8, 2020	June 30, 2023
Virginia Gardens, Village of	Athletic Complex Phase III	Miami-Dade		\$ 50,000.00	October 8, 2020	June 30, 2023
Oakland Park, City of	Lloyd Estates	Broward		\$ 50,000.00	October 8, 2020	June 30, 2023
•	•					

Florida Forever Approved Commitments Continued

	11		Pi	urchase Price/	Anticipated Board	Anticipated Closing/
Project	Parcel/Capital Project Title	County	Acres Co	ntract Amount	Approval/Contract Date	Expenditure Date
North Palm Beach, Village of	Tennis Court Improvements	Palm Beach	\$	50,000.00	November 5, 2020	June 30, 2023
West Park, City of	Mary Saunders Park Improvements	Broward	\$	50,000.00	October 8, 2020	June 30, 2023
Gadsden County	Pat Thomas Park Improvements	Gadsden	\$	50,000.00	October 8, 2020	June 30, 2023
Umatilla, City of	Larkin Park Phase II	Lake	\$	50,000.00	October 8, 2020	June 30, 2023
Milton, City of	BMX Track	Santa Rosa	\$	50,000.00	October 8, 2020	June 30, 2023
Blountstown, City of	Depot Park Improvements	Calhoun	\$	50,000.00	November 5, 2020	June 30, 2023
Oviedo, City of	Shane Kelly Park	Seminole	\$	50,000.00	October 8, 2020	June 30, 2023
Laurel Hill, City of	Gene Clary Park	Okaloosa	\$	50,000.00	November 5, 2020	June 30, 2023
Pierson, Town of	Chipper Jones Ballfield Park Phase I	Volusia	\$	50,000.00	October 8, 2020	June 30, 2023
Sweetwater, City of	Linear Park Improvements	Miami-Dade	\$	50,000.00	December 23, 2020	June 30, 2023
Kissimmee, City of	Mark Durbin Community Park	Osceola	\$	50,000.00	October 8, 2020	June 30, 2023
Welaka, Town of	James E. King, Jr. Recreational Trail Phase I	Putnam	\$	50,000.00	October 8, 2020	June 30, 2023
Greenville, Town of	James "Tracy" Stephens Recreational Park	Madison	\$	50,000.00	November 5, 2020	June 30, 2023
Cinco Bayou, Town of	Laguna Park	Okaloosa	\$	50,000.00	October 8, 2020	June 30, 2023
Mulberry, City of	Centennial Park Nature Study & Picnicking	Polk	\$	50,000.00	December 1, 2020	June 30, 2023
Mulberry, City of	Spence Field Pool Resurfacing & Health Department Required Work	Polk	\$	50,000.00	December 1, 2020	June 30, 2023
Pembroke Park, Town of	Food Forest Improvements at Ryan Park	Broward	\$	50,000.00	October 8, 2020	June 30, 2023
Cinco Bayou, Town of	Frances Park	Okaloosa	\$	50,000.00	October 8, 2020	June 30, 2023
Barefoot Bay Recreation District	Golf Course Improvements	Indian River	\$	50,000.00	October 8, 2020	June 30, 2023
Jacob, City of	Jacob City Park Improvements	Jackson	\$	50,000.00	November 5, 2020	June 30, 2023
Malone, Town of	Malone Community Park Phase I	Jackson	\$	50,000.00	October 8, 2020	June 30, 2023
Gadsden, County of	East Gadsden Recreational Facility at St. Hebron	Gadsden	\$	50,000.00	October 8, 2020	June 30, 2023
Fanning Springs, City of	Fort Fanning Historical Park Phase I	Gilchrist	\$	50,000.00	October 8, 2020	June 30, 2023
South Miami, City of	South Miami Park Playground & Fitness Outdoor Equipment Project	Miami-Dade	\$	50,000.00	November 5, 2020	June 30, 2023
Chattahoochee, City of	River Landing Park Improvements	Gadsden	\$	50,000.00	December 1, 2020	June 30, 2023
Jay, Town of	Renovation of Bray-Hendricks Park	Santa Rosa	\$	50,000.00	October 8, 2020	June 30, 2023
Hamilton County	Gibson Park Playground	Hamilton	\$	50,000.00	November 5, 2020	June 30, 2023
Brevard County	Mitchell Ellington Playground	Brevard	\$	50,000.00	October 8, 2020	June 30, 2023
North Bay, Village of	North Bay Village Canoe/Kayak Launch Project	Miami-Dade	\$	50,000.00	November 5, 2020	June 30, 2023
Freeport, City of	Freeport City Center Barrier Free Nature Walk Trail	Walton	\$	50,000.00	November 5, 2020	June 30, 2023
Fellsmere, City of	Little League Park	Indian River	\$	50,000.00	February 26, 2021	June 30, 2023
Fort Lauderdale, City of	Hortt Park Playground	Broward	\$	50,000.00	April 9, 2021	June 30, 2023
Village of Wellington	Brampton Cove Park	Palm Beach	\$	50,000.00	September 17, 2021	June 30, 2024
Town of Juno Beach	Dune Walkover Improvements	Palm Beach	\$	50,000.00	September 17, 2021	June 30, 2024
City of St. Cloud	O.P. Johnson Park	Osceola	\$	50,000.00	September 16, 2021	June 30, 2024
City of Longwood	Candyland Park Phase III	Seminole	\$	50,000.00	September 17, 2021	June 30, 2024
City of Longwood	Smallworld Park	Seminole	\$	50,000.00	September 17, 2021	June 30, 2024
Village of Wellington	Margate Park	Palm Beach	\$	50,000.00	September 17, 2021	June 30, 2024
City of Blountstown	Downtown Park Improvements - Phase I	Calhoun	\$	50,000.00	July 1, 2021	June 30, 2024
Village of North Palm Beach	Osborne Park	Palm Beach	\$	50,000.00	July 1, 2021	June 30, 2024
Indian Trail Improvement District	Temple Park	Palm Beach	\$	50,000.00	July 1, 2021	June 30, 2024
City of Kissimmee	Oak Street Park	Osceola	\$	50,000.00	July 1, 2021	June 30, 2024
Town of Astatula	Joe Swaffar Park Phase III	Lake	\$	50,000.00	July 1, 2021	June 30, 2024
City of Vernon	Sportsplex Park Phase III	Washington	\$	50,000.00	July 1, 2021	June 30, 2024
Town of Penney Farms	Town of Penney Farms Playground Park Renovation	Clay	\$	50,000.00	July 1, 2021	June 30, 2024
Gulf County	St. Joseph Bay Golf Club	Gulf	\$	50,000.00	July 1, 2021	June 30, 2024
City of Margate	Winfield Park	Broward	\$	50,000.00	July 1, 2021	June 30, 2024
City of Oviedo	River Woods Park	Seminole	\$	50,000.00	July 1, 2021	June 30, 2024
City of Margate	Coral Gate Park	Broward	\$	50,000.00	July 1, 2021	June 30, 2024
· · · · · · · · · · · · · · · · · · ·					•	

Florida Forever Approved Commitments Continued

Project	Parcel/Capital Project Title	County	urchase Price/ ntract Amount	Anticipated Board Approval/Contract Date	Anticipated Closing/ Expenditure Date
City Port St. Joe	Forest Park South	Gulf	\$ 50,000.00	July 1, 2021	June 30, 2024
City of Cedar Key	City Park Phase III	Levy	\$ 50,000.00	July 1, 2021	June 30, 2024
City of Mount Dora	Forest School Park	Lake	\$ 50,000.00	July 1, 2021	June 30, 2024
City of Mexico Beach	Under the Palms Park Improvements	Bay	\$ 50,000.00	July 1, 2021	June 30, 2024
City of Clewiston	Trinidad Park Play Structure (Phase III)	Hendry	\$ 50,000.00	July 1, 2021	June 30, 2024
Gulf County	White City Park	Gulf	\$ 50,000.00	July 1, 2021	June 30, 2024
Jefferson County	Jefferson County Horse Arena Improvements	Jefferson	\$ 50,000.00	July 1, 2021	June 30, 2024

Grand Total ____ \$ 12,717,750.00





Florida Forever Anticipated Acquisitions, Capital Project Expenditures, Incidentals Cost by Board Approval or Contract Date

				Purchase Price/	Anticipated Board	Anticipated Closing/
Project	Parcel/Capital Project Title	County	Acres	Contract Amount	Approval/Contract Date	Expenditure Date
City of Gretna	Helen Franks Community Center Enhancements	Gadsden	\$	50,000.00	July 1, 2021	June 30, 2024
Calhoun County	Kinard Recreation Park Improvements	Calhoun	\$	50,000.00	July 1, 2021	June 30, 2024
City of Midway	Eugene Lamb Park Improvements	Gadsden	\$	50,000.00	July 1, 2021	June 30, 2024
City of Port St. Joe	Washington Complex	Gulf	\$	50,000.00	July 1, 2021	June 30, 2024
City of Miramar	Lakeshore Park	Broward	\$	50,000.00	July 1, 2021	June 30, 2024
Town of Havana	Havana Community Park Improvements	Gadsden	\$	50,000.00	July 1, 2021	June 30, 2024
Village of North Palm Beach	Community Center Park	Palm Beach	\$	50,000.00	July 1, 2021	June 30, 2024
Liberty County	Hosford Park Improvements	Liberty	\$	50,000.00	July 1, 2021	June 30, 2024
City of Cooper City	Bill Lips Park	Broward	\$	50,000.00	July 1, 2021	June 30, 2024
Putnam County	East Palatka Community Park Redevelopment	Putnam	\$	50,000.00	July 1, 2021	June 30, 2024
City of Riviera Beach	Goodmark Park	Palm Beach	\$	50,000.00	July 1, 2021	June 30, 2024
Baker County	King Ruise Park Improvements	Baker	\$	48,600.00	July 1, 2021	June 30, 2024
Village of Key Biscayne	Hampton Park	Miami-Dade	\$	50,000.00	July 1, 2021	June 30, 2024
City of Largo	Whitesell Complex Improvements	Pinellas	\$	50,000.00	July 1, 2021	June 30, 2024
Village of Key Biscayne	Lake Park	Miami-Dade	\$	50,000.00	July 1, 2021	June 30, 2024
City of Riviera Beach	Monroe Heights Park	Palm Beach	\$	50,000.00	July 1, 2021	June 30, 2024

Grand Total ____ \$ 798,600.00



DEPARTMENT OF ENVIRONMENTAL PROTECTION Office of Greenways & Trails

Florida Forever

Florida Forever Expenditure Acres

Expenditure Type	Acres Acquired
Fee Acquisitions	2,573.33
Conservation Easements	-
TOTAL	2,573.33

^{*} In accordance with F.S. 259.105 (3)



DEPARTMENT OF ENVIRONMENTAL PROTECTION Office of Greenways & Trails

Florida Forever

				Purchase Price/	Anticipated Board	Anticipated Closing/		
Project	Parcel/Capital Project Title	County	Acres	Contract Amount	Approval/Contract Date	Expenditure Date		
NO APPROVED COMMITMENTS AT THIS TIME								



DEPARTMENT OF ENVIRONMENTAL PROTECTION Office of Greenways & Trails



Florida Forever Anticipated Acquisitions, Capital Project Expenditures, Incidentals Cost by Board Approval or Contract Date

				Purchase Price/	Anticipated Board	Anticipated Closing/
Project	Parcel/Capital Project Title	County	Acres	Contract Amount	Approval/Contract Date	Expenditure Date
NO ANTICIPATED PROJECTS AT THIS TIME						

Pursuant to Section 259.041, Florida Statutes appraisal reports are confidential & exempt from Section 119.07(1), Florida Statutes.



DEPARTMENT OF ENVIRONMENTAL PROTECTION Office of Water Policy

Florida Forever Expenditure Acres



TOTAL APPROPRIATED	
FUNDS EXPENDED	\$ 20,000,000.00

Please Note - acres acquired are shown on SFWMD Expenditure Acres Report

* In accordance with F.S. 259.105 (3)

FISH & WILDLIFE CONSERVATION COMMISSION



Florida Forever Expenditure Acres



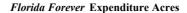
Expenditure Type	Acres	Acquired
Fee Acquisitions		13,324.86
Conservation Easements		-
TOTAL		13,324.86

TOTAL APPROPRIATED	
FUNDS EXPENDED	\$ 41,122,275.00

^{*} In accordance with F.S. 259.105 (3)



DEPARTMENT OF AGRICULTURE & CONSUMER SERVICES Florida Forest Service





Expenditure Type	Acres Acquired
Fee Acquisitions	18,398.91
Conservation Easements	1,377.66
TOTAL	19,776.57

^{*} In accordance with F.S. 259.105 (3)

DEPARTMENT OF AGRICULTURE & CONSUMER SERVICES Florida Forest Service





Project	Parcel/Capital Project Title	County	Acres	Purchase Price/ Contract Amount	Anticipated Board Approval/Contract Date	Anticipated Closing/ Expenditure Date
	NO APPR	OVED CO	MMITMEN	NTS AT THIS T	ME	

DEPARTMENT OF AGRICULTURE & CONSUMER SERVICES Florida Forest Service





Florida Forever Anticipated Acquisitions, Capital Project Expenditures, Incidentals Cost by Board Approval or Contract Date

				Purchase Price/	Anticipated Board	Anticipated Closing/
Project	Parcel/Capital Project Title	County	Acres	Contract Amount	Approval/Contract Date	Expenditure Date
Seminole State Forest	Ann Hunter	Lake	155.90		2021-2022	2021-2022
Seminole State Forest	Fred C. Hunter as Trustee	Lake	5.40		2021-2022	2021-2022
Seminole State Forest	Fred Hunter and Ernest Palmer	Lake	2.10		2021-2022	2021-2022
		Grand Total	163.40	\$ 332,975.00		

Pursuant to Section 259.041, Florida Statutes appraisal reports are confidential & exempt from Section 119.07(1), Florida Statutes.

DEPARTMENT OF AGRICULTURE & CONSUMER SERVICES Florida Forest Service RURAL AND FAMILY LANDS PROTECTION PROGRAM



Florida Forever Expenditure Acres

Expenditure Type	Acres Acquired	
Conservation Easement Acres acquired with funds appropriated in FFS budget for Rural and Family Lands	5,599.41	
Conservation Easement Acres acquired with funds appropriated in DSL budget for Rural and Family Lands	27,423.35	
TOTAL CONSERVATION EASEMENT ACRES ACQUIRED	33,022.76	

Funds expended to acquire Conservation Easements with funds appropriated in FFS budget for Rural and Family Lands	\$ 11,025,000.00
Funds expended to acquire Conservation Easements with funds appropriated in DSL budget for Rural and Family Lands	\$ 40,000,000.00
TOTAL APPROPRIATED FUNDS	
EXPENDED	\$ 51,025,000.00



^{*} In accordance with F.S. 259.105 (3)

NORTHWEST FLORIDA WATER MANAGEMENT DISTRICT







Expenditure Type	Acres Acquired
Fee Acquisitions	15,461.83
Conservation Easements	6,131.65
TOTAL	21,593.48

TOTAL APPROPRIATED	
FUNDS EXPENDED	\$ 70,087,500.00

^{*} In accordance with F.S. 259.105 (3)

SOUTH FLORIDA WATER MANAGEMENT DISTRICT







Expenditure Type	Acres Acquired
Fee Acquisitions	13,341.11
Conservation Easements	1,890.83
TOTAL	15,231.94

TOTAL APPROPRIATED	
FUNDS EXPENDED	\$ 277,075,000.00

^{*} Acres acquired in the Indian River Lagoon South project, with funds appropriated in the Office of Water Policy, are included here.

^{*} In accordance with F.S. 259.105 (3)

ST. JOHNS RIVER WATER MANAGEMENT DISTRICT



Florida Forever Expenditure Acres



Expenditure Type	Acres Acquired
Fee Acquisitions	57,573.03
Conservation Easements	32,011.79
TOTAL	89,584.82

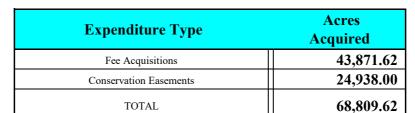
TOTAL APPROPRIATED	
FUNDS EXPENDED	\$ 233,625,000.00

^{*} In accordance with F.S. 259.105 (3)

SUWANNEE RIVER WATER MANAGEMENT DISTRICT







TOTAL APPROPRIATED FUNDS		
EXPENDED	\$	70,087,500.00



^{*} In accordance with F.S. 259.105 (3)

SOUTHWEST FLORIDA WATER MANAGEMENT DISTRICT

Florida Forever Expenditure Acres





Expenditure Type	Acres Acquired
Fee Acquisitions	34,727.88
Conservation Easements	25,383.66
TOTAL	60,111.54

* In accordance with F.S. 259.105 (3)

SOUTHWEST FLORIDA WATER MANAGEMENT DISTRICT





Project	Parcel/Capital Project Title	County	Acres	Purchase Price/ Contract Amount	Anticipated Board Approval/Contract Date	Anticipated Closing/ Expenditure Date
NO APPROVED COMMITMENTS AT THIS TIME						
NO APPROVED COMMITMENTS AT THIS TIME						

SOUTHWEST FLORIDA WATER MANAGEMENT DISTRICT



Florida Forever Anticipated Acquisitions, Capital Project Expenditures, Incidentals Cost by Board Approval or Contract Date



				Purchase Price/	Anticipated Board	Anticipated Board
Project	Parcel/Capital Project Title	County	Acres	Contract Amount	Approval/Contract Date	Closing Date
Weekiwachee Preserve	Southworth	Hernando	654.00		2021-2022	2021-2022
		Grand Total	654.00	\$ 1,147,758,10		

^{*}Remaining fund balance in FFTF will be spent on this acquisition and supplemented with other funds from the SWFWMD as needed.

Pursuant to Section 259.041, Florida Statutes appraisal reports are confidential & exempt from Section 119.07(1), Florida Statutes.