			Florida F	orever Program	Funding St	tatus *			
				As of January 3	1, 2024				
Agency		Percent Distribution [6]	Appropriation [3]	Expenditures as of 1/31/24	Acres	Approved Commitments [1]	Acres	Anticipated Acquisitions	Acres
DEP-State Lands	[7][8]	35.00%	\$ 1,416,656,172.00	\$ 1,145,790,529.3 <sup>7</sup>	418,390.36	\$ 12,153,648.60	1,610.51	\$ 218,624,207.00	58,600.01
Surplus Land Sales Proceeds (Non- Conservation)	[8]		\$ 40,000,000.00				,,,,,,,,,,,,,,,,,,,,,,,,,,,,,,,,,,,,,,,		
DACS-Rural and Family Lands Protection Program			\$ 40,000,000.00	\$ 40,000,000.00	27,423.35				
Surplus Land Sales Proceeds (Conservation)	[7]								
Babcock Ranch	[4]		\$ 309,404,572.05	\$ 309,404,572.05	67,618.81				
Harbor Branch	[5]		\$ 18,000,000.00	\$ 18,000,000.0	135.77				
Florida Communities Trust		21.00%	\$ 643,972,664.00	\$ 619,123,192.0	50,710.06	\$ 9,849,472.00	414.06	\$-	-
Working Waterfronts Program	[6]	2.50%	\$ 13,369,100.00	\$ 7,108,089.09	8.18	\$ 1,402,000.00	0.96	<del>\$</del> -	-
DEP-Rec & Parks		1.50%	\$ 40,722,571.77	\$ 40,722,571.7	7,787.55				
FRDAP		2.00%	\$ 85,357,472.63	\$ 59,690,548.1	l –	\$ 12,630,066.50	-	\$-	-
Greenways and Trails		1.50%	\$ 40,725,000.00	\$ 40,725,000.00	2,573.32				
DEP-Office of Water Policy	[8]		\$ 20,000,000.00	\$ 20,000,000.00	) _				
FWCC		1.50%	\$ 41,122,275.00	\$ 41,122,275.00	13,324.86				
DACS-Florida Forest Service		1.50%	\$ 41,091,185.51	\$ 41,008,713.84	19,926.78	<b>\$</b> -	-	\$ 48,000.00	40.00
Rural and Family Lands Protection Program	[6]	3.50%	\$ 11,025,000.00	\$ 11,025,000.00	) 5,599.41				
DEP-Aid to WMD		30.00%	\$ 934,500,000.00	\$ 934,500,000.00	256,337.40				
NWFWMD		7.50%	\$ 70,087,500.00						
SFWMD	[2]	35.00%	\$ 277,075,000.00	\$ 277,075,000.00	) 15,231.94				
SJRWMD		25.00%	\$ 233,625,000.00	\$ 233,625,000.0					
SRWMD		7.50%	\$ 70,087,500.00	\$ 70,087,500.0	68,809.62				
SWFWMD		25.00%	\$ 233,625,000.00	\$ 233,625,000.00					
SFWMD- Everglades	[2]		\$ 50,000,000.00	\$ 50,000,000.00	)				
TOTAL		100.00%	\$ 3,695,946,012.96	\$ 3,368,220,491.2	905,798.29	\$ 36,035,187.10	2,025.53	\$ 218,672,207.00	58,640.01

\* Includes Florida Forever appropriations funded in the Florida Forever Trust Fund, General Revenue and Land Acquisition Trust Fund

Remaining Florida Forever Appropriation as of January 31, 2024 is \$327,725,521.73

\$40M of the appropriation amount was spending authority supported by the proceeds from surplus land sales as referenced in note [8]

Please Note: Pursuant to F.S. 259.105 (3)(a)-(h), some of the expenditures above include capital project expenditures as well as expenditures for the acquisition of land.



Numbered footnote references above can be found on the following page.

Production Date: 2/15/24

### Florida Forever Status

### As of January 31, 2024

Footnotes:

[1] Projects approved by the Board of Trustees, Water Management District Boards, approved grant awards by the Florida Communities Trust Board or DEP/Division of Recreation & Parks/FRDAP.

[2] SFWMD \$50M reduction is for transfer to the Save Our Everglades Trust Fund. Additionally, SFWMD-Everglades \$50M does not reflect acres as transaction was a transfer to the Save Our Everglades Trust Fund.

[3] The appropriation for each agency is based on the life to date amount appropriated by the Legislature each fiscal year, as well as adjustments to appropriation. A breakdown of adjustments to appropriation is reflected on the individual sheets for each Fiscal Year Appropriation.

[4] 2006-2007 Special Appropriation for Babcock Ranch.

[5] 2008-2009 Special Appropriation used for Harbor Branch

[6] Beginning 2008-2009 Percent Distribution adjusted and the addition of the Rural and Family Lands Protection Program and Stan Mayfield Working Waterfronts Program.

[7] 2013-2014 Division of State Lands received a \$60M Florida Forever Trust Fund Appropriation (\$50M is funded with cash proceeds from the sale of surplus conservation lands and \$10M is funded with cash from the Land Acquisition Trust Fund) and a \$10M General Revenue Appropriation. GAA 1544. *The Legislature reverted the \$10M in GR the following year and appropriated \$10M in Florida Forever for the Water Management Districts (Appropriated in the Office of Water Policy). In addition, \$49M of the \$50M Appropriation was reverted in March 2015 and the remaining \$1M Appropriation was reverted in June 2016 as there were no surplus conservation lands sold to support the appropriation.* 

[8] 2014-2015 Division of State Lands received a \$42.5M Florida Forever Trust Fund Appropriation (\$40M is funded with cash proceeds from the sale of surplus non-conservation lands, \$2.5M is funded with cash from the Conservation and Recreation Lands Trust Fund and the Land Acquisition Trust Fund) and a \$10M General Revenue Appropriation. GAA 1583; In addition, the Office of Water Policy received a \$20M Florida Forever Trust Fund Appropriation provided to the Water Management Districts for land acquisitions. Section 56.

### Actual Cash Expenditures As of January 31, 2024

						Annua	l Actual Cash F	Expenditures						
Agency	Jul-0	11 to Jun-02	Jul-02 to Jun-03	Jul-03 to Jun-04	Jul-04 to Jun-05	Jul-05 to Jun-06	Jul-06 to Jun-07	Jul-07 to Jun-08	Jul-08 to Jun-09	Jul-09 to Jun-10	Jul-10 to Jun-11	Jul-11 to Jun 12	Jul-12 to Jun-13	Jul-13 to Jun-14
DEP - State Lands	\$	83,192,584.04	\$ 162,895,292.01	\$ 50,898,924.40	\$ 91,662,704.30	\$ 116,705,240.69	\$ 127,615,626.98	\$ 126,898,317.60	\$ 42,077,562.17	\$ 12,521,858.35	\$ 4,061,718.37	\$ 10,078,291.27	\$ 6,773,426.01	\$ 14,527,529.58
Surplus Land Sales Proceeds (Non- Conservation)														
DACS-Rural and Family Lands Protection Program														
Surplus Land Sales Proceeds (Conservation)														s -
Babcock Ranch							\$ 309,404,572.05							
Harbor Branch										\$ 18,000,000.00				
Florida Communities Trust	\$	6,782,343.88	\$ 97,526,066.44	\$ 73,292,771.84	\$ 61,993,563.67	\$ 79,468,914.05	\$ 90,277,121.85	\$ 50,355,295.27	\$ 72,816,156.83	\$ 24,463,251.48	\$ 17,589,725.32	\$ 4,740,203.80	\$ 7,119,698.75	\$ 2,794,649.50
Working Waterfronts Program									\$ 3,039.25	\$ 5,233,672.18	\$ 12,200.00	s -	\$ 4,250.25	\$ 6,699.00
DEP - Rec & Parks	\$	2,678,860.46	\$ 7,776,545.90	\$ 4,825,100.97	\$ 6,911,530.17	\$ 661,868.46	\$ 5,263,088.35	\$ 80,232.61	\$ 140,465.20	\$ 3,008,330.45	\$ 3,226,431.32	\$ 893,620.21	\$ 57,190.15	\$ 19,711.84
FRDAP	\$	-	\$ 2,099,265.92	\$ 4,238,044.91	\$ 3,746,559.34	\$ 4,961,622.54	\$ 5,027,700.63	\$ 10,370,726.65	\$ 6,114,772.25	\$ 5,006,530.24	\$ 3,667,373.13	s -	\$ 300,000.00	
Greenways and Trails	\$	-	\$ 5,571,369.96	\$ 1,801,068.69	\$ 666,330.66	\$ 1,541,937.62	\$ 2,364,508.75	\$ 21,307,874.36	\$ 1,256,455.09	\$ 697,504.60	\$ 3,071,051.20	\$ 24,235.70	\$ 6,884.60	\$ 4,450.31
DEP - Office of Water Policy														
FWCC	\$	568,440.35	\$ 1,759,423.88	\$ 9,289,723.58	\$ 356,184.19	\$ 451,186.83	\$ 8,504,965.19	\$ 12,092,802.26	\$ 1,000,957.41	\$ 5,317,506.11	\$ 49,540.05	\$ 742,640.89	\$ 13,523.13	s -
DACS - Florida Forest Service	\$	970,282.53	\$ 4,941,951.80	\$ 1,369,789.06	\$ 10,410,254.42	\$ 1,597,364.27	\$ 1,330,003.98	\$ 4,391,910.20	\$ 6,060,064.24	\$ 6,178,506.28	\$ 629,331.90	\$ 1,718,966.59	\$ 16,298.40	\$ 158,117.50
Rural & Family Lands Protection Program									s -	\$ 1,420,466.75	\$ 7,507,118.09	\$ 13,871.21	s -	\$ 83,159.01
NWFWMD	S	6.393.115.81	\$ 390,428,78	\$ 1,603,594,00	\$ 4,037,957,77	\$ 16,639,324,42	\$ 4,146,405,24	\$ 10,715,955,83	\$ 10,998,676,60	\$ 9,601,797,09	\$ 3,620,103,01	\$ 889,109,36	\$ 96,500,00	\$ 328,440,00
SFWMD	\$	25,000,000.00	\$ 36,363,453.33	\$ 3,138,291.69	\$ 67,644,223.17	\$ 73,202,503.22	\$ 42,720,465.61	\$ 19,601,624.96	\$ 44,184,049.27	\$ 620,221.06	\$ 14,505,327.06	\$ 5,250.00	\$ 74,425.00	s -
SJRWMD	\$	12,195,166.62	\$ 11,259,349.97	\$ 9,378,753.57	\$ 22,714,850.07	\$ 6,360,269.17	\$ 55,729,213.66	\$ 64,895,596.63	\$ 32,096,058.13	\$ 12,413,115.85	\$ 6,099,357.63	\$ 368,501.40	\$ 114,767.30	
SRWMD	\$	9,512,329.88	\$ 4,753,675.35	\$ 3,207,622.96	\$ 5,874,703.81	\$ 592,192.00	\$ 14,375,943.15	\$ 8,640,324.90	\$ 11,357,254.96	\$ 2,309,784.70	\$ 7,242,213.60	\$ 138,000.00	\$ 20,825.08	s -
SWFWMD	\$	2,818,826.45	\$ 4,972,254.26	\$ 47,245,827.39	\$ 27,730,713.04	\$ 26,931,575.76	\$ 4,827,147.42	\$ 55,215,654.25	\$ 11,727,510.65	\$ 677,068.11	\$ 28,268,137.69	\$ 7,723,921.86	\$ 2,006,646.38	\$ 15,957.89
Actual Expenditures	<b>S</b> 1	150,111,950.02	\$ 340,309,077.60	\$ 210,289,513.06	\$ 303,749,574.61	\$ 329,113,999.03	\$ 671,586,762.86	\$ 384,566,315.52	\$ 239,833,022.05	\$ 107,469,613.25	\$ 99,549,628.37	\$ 27,336,612.29	\$ 16,604,435.05	\$ 17,938,714.63
LTD Cumulative Expenditures	\$ 1	150,111,950.02	\$ 490,421,027.62	\$ 700,710,540.68	\$ 1,004,460,115.29	\$ 1,333,574,114.32	\$ 2,005,160,877.18	\$ 2,389,727,192.70	\$ 2,629,560,214.75	\$ 2,737,029,828.00	\$ 2,836,579,456.37	\$ 2,863,916,068.66	\$ 2,880,520,503.71	\$ 2,898,459,218.34

Agency	Jul-14 to Jun-15	Jul-15 to Jun-16	Jul-16 to Jun-17	Jul-17 to Jun-18	Jul-18 to Jun-19	Jul-19 to Jun-20	Jul-20 to Jun-21	Jul-21 to Jun-22	Jul-22 to Jun-23	Jul-23 to Jun-24	Life To Date Expenditures Total
DEP - State Lands	\$ 18,652,238.17	\$ 4,608,111.06	\$ 27,892,825.00	\$ 10,056,162.34	\$ 4,864,855.18	\$ 50,952,546.48	\$ 105,904,649.80	\$ 42,229,601.46	\$ 24,155,847.06	\$ 6,564,617.05	\$ 1,145,790,529.37
Surplus Land Sales Proceeds (Non-											
Conservation)	s -	s -	\$ 300.00	\$ 15,756,411.07	\$ 13,569,288.41	\$ 10,674,000.52					\$ 40,000,000.00
DACS-Rural and Family Lands Protection Program	s -	s -	\$ 7,917,212.33	\$ 27,256,481.01	\$ 4,826,306.66						\$ 40,000,000.00
Surplus Land Sales Proceeds (Conservation)	s -	s -									s -
Babcock Ranch											\$ 309,404,572.05
Harbor Branch											\$ 18,000,000.00
Florida Communities Trust	\$ 1,250,066.25	\$ 1,539.25	\$ 2,343,890.00	\$ 3,939,462.37	\$ 8,291,775.40	\$ 699,776.24	\$ 5,916,778.00	\$ 3,248,891.81	\$ 4,211,250.00	s -	\$ 619,123,192.00
Working Waterfronts Program	\$ 317,540.00	\$ (39.25)	\$ 23,500.00	s -	\$ 825.00	\$ 1,453,648.66	\$ 8,685.00	\$ 11,589.00	\$ 25,300.00	\$ 7,180.00	\$ 7,108,089.09
DEP - Rec & Parks	\$ 509,481.79	\$ 772,651.41	\$ 2,516,686.05	\$ 943,838.23	\$ 158,881.79	\$ 278,056.41					\$ 40,722,571.77
FRDAP					\$ 99,962.14	\$ 150,000.00	\$ 1,571,623.96	\$ 4,407,386.92	\$ 2,292,922.60	\$ 5,636,056.88	\$ 59,690,548.11
Greenways and Trails	\$ 643,123.00	\$ 29,283.94	\$ 143,447.66	\$ 1,422,275.27	s -	\$ 6,877.09		\$ 166,321.50			\$ 40,725,000.00
DEP - Office of Water Policy	\$ 16,984,718.00	\$ 344,954.19	s -	s -	s -	\$ 2,670,327.81	s -	s -			\$ 20,000,000.00
FWCC	s -	\$ 7,425.00	s -	\$ 713,806.25	\$ 219,635.37	\$ 34,514.51	s -				\$ 41,122,275.00
DACS - Florida Forest Service	\$ 187,341.19	\$ 56,435.72	\$ 3,240.00	\$ 39,111.88	\$ 505,157.05	\$ 44,907.38	\$ 860.20	s -	\$ 398,819.25	s -	\$ 41,008,713.84
Rural & Family Lands Protection											
Program	\$ 1,534,107.72	\$ 466,277.22	s -	s -	s -		s -				\$ 11,025,000.00
NWFWMD	\$ 253,612.00	s -	s -	S -	\$ 250.00	\$ 238,354.59	\$ 73,110.49	\$ 60,765.01	s -		\$ 70,087,500.00
SFWMD	s -	s -	s -	S -	\$ 15,165.63						\$ 327,075,000.00
SJRWMD											\$ 233,625,000.00
SRWMD	\$ 2,062,629.61										\$ 70,087,500.00
SWFWMD	\$ 3,038,766.87	\$ 92,942.17	\$ 5,745,148.19	\$ 135,245.40	\$ 201,623.00	\$ 622,733.60	\$ 2,479,541.52	s -	\$ 1,147,758.10		\$ 233,625,000.00
Actual Expenditures	\$ 45,433,624.60	\$ 6,379,580.71	\$ 46,586,249.23	\$ 60,262,793.82	\$ 32,753,725.63	\$ 67,825,743.29	\$ 115,955,248.97	\$ 50,124,555.70	\$ 32,231,897.01	\$ 12,207,853.93	\$ 3,368,220,491.23
LTD Cumulative											
Expenditures	\$ 2,943,892,842.94	\$ 2,950,272,423.65	\$ 2,996,858,672.88	\$ 3,057,121,466.70	\$ 3,089,875,192.33	\$ 3,157,700,935.62	\$ 3,273,656,184.59	\$ 3,323,780,740.29	\$ 3,356,012,637.30	\$ 3,368,220,491.23	\$ 3,368,220,491.23

### Actual Cash Expenditures As of January 31, 2024

			Monthly Actual Cash Expenditures											
Agency	July 2023	August 2023	September 2023	October 2023	November 2023	December 2023	January 2024	February 2024	March 2024	April 2024	May 2024	June 2024	Fiscal Year To Date Expenditures Total	Accounting Adjustments
DEP - State Lands	s -	\$ 1,508,559.33	\$ 328,756.50	\$ 1,483,421.29	\$ 1,319,132.24	\$ 215,012.99	\$ 1,709,734.70	s -	s -	s -	s -	s -	\$ 6,564,617.05	
Surplus Land Sales Proceeds (Non- Conservation)														
DACS-Rural and Family Lands Protection Program														
Surplus Land Sales Proceeds (Conservation)														
Babcock Ranch														
Harbor Branch														
Florida Communities Trust	s -	s -	s -	s -	s -	s -	s -	s -	s -	s -	s -	s -	s -	
Working Waterfronts Program	s -	s -	\$ 975.00	S -	s -	s -	\$ 6,205.00	S -	s -	s -	s -	s -	\$ 7,180.00	
DEP - Rec & Parks														
FRDAP	<u>s</u> -	\$ 5,423,858.46	\$ 162,198.42	\$ 50,000.00	s -	s -	<u>s</u> -	s -	S -	s -	s -	s -	\$ 5,636,056.88	
Greenways and Trails														
DEP - Office of Water Policy														
FWCC														
DACS - Florida Forest Service	s -	s -	s -	s -	s -	s -	s -	s -	s -	s -	s -	s -	s -	
Rural & Family Lands Protection Program														
NWFWMD														
SFWMD														
SJRWMD														
SRWMD														
SWFWMD														
									1					
Actual Expenditures	s -	\$ 6,932,417.79	\$ 491,929.92	\$ 1,533,421.29	\$ 1,319,132.24	\$ 215,012.99	\$ 1,715,939.70	\$ .	\$	\$	\$	\$	\$ 12,207,853.93	

Some transactions recorded above are accounting adjustments in order to balance Life to Date Expenditures with Treasurer Reports.

# Florida Forever

# Estimated Cash Needs for Real Estate Closings

As of January 31, 2024

Projected Cash Needs (Based on Encumbrances & Anticipated Contracts)									cip	oated Contra	icts	5)			Totals		
Agency		February		March		April		May		June		July	]	Beyond 6 Months		Dollars	%
DEP - State Lands	\$	5,727,510.69	\$	680,320.44	\$	348,510.69	\$	325,910.69	\$	380,320.16	\$	268,005.36	\$	223,047,277.57	\$	230,777,855.60	91%
Surplus Land Sales Proceeds (Non Conservation																	0%
DACS-Rural and Family Land Protection Program																	0%
Surplus Land Sales Proceed (Conservation)																	0%
Babcock Rancl	1																0%
Harbor Branch	1																0%
Florida Communities Trust	\$	2,400,000.00	\$	1,135,649.10	\$	1,500,000.00	\$	1,032,180.00	\$	1,794,248.70	\$	1,142,594.20	\$	844,800.00	\$	9,849,472.00	4%
Working Waterfronts Program	\$	-	\$	-	\$	-	\$	-	\$	-	\$	-	\$	1,402,000.00	\$	1,402,000.00	1%
DEP - Rec & Parks																	0%
FRDAP	\$	-	\$	-	\$	-	\$	-	\$	1,648,099.00	\$	-	\$	10,981,967.50	\$	12,630,066.50	5%
Greenways and Trails	\$	-	\$	-	\$	-	\$	-	\$	-	\$	-	\$	-	\$	-	0%
DEP - Office of Water Policy															\$	-	0%
FWCC															\$	-	0%
DACS - Florida Forest Service	\$	-	\$	-	\$	-	\$	-	\$	48,000.00	\$	-	\$	-	\$	48,000.00	0%
Rural & Family Lands Protection Program																	0%
NWFWMD																	0%
SFWMD																	0%
SJRWMD																	0%
SRWMD																	0%
SWFWMD																	0%
Cumulative Expenditures	\$	3,376,348,001.92	\$	3,378,163,971.46	\$	3,380,012,482.15	\$	3,381,370,572.84	\$	3,385,241,240.70	\$	3,386,651,840.26	\$	3,622,927,885.33	\$	254,707,394.10	100%
Projected Expenditures	\$	8,127,510.69	\$	1,815,969.54	s	1,848,510.69	\$	1,358,090.69	\$	3,870,667.86	\$	1,410,599.56	\$	236,276,045.07	\$	254,707	,394.10

# *Florida Forever* Fiscal Year 2000-2001 Appropriation

Agency	Percent Distribution	Appropriation	Expenditures	Balance
DEP-State Lands	35.00%	\$ 105,000,000.00	\$ 105,000,000.00	\$ 
Florida Communities Trust	22.00%	\$ 72,000,000.00	\$ 72,000,000.00	\$ 
DEP-Rec & Parks	1.50%	\$ 4,500,000.00	\$ 4,500,000.00	\$ -
FRDAP	2.00%	\$ -	\$ -	\$ -
Greenways and Trails	1.50%	\$ 4,500,000.00	\$ 4,500,000.00	\$ -
FWCC	1.50%	\$ 4,500,000.00	\$ 4,500,000.00	\$ -
DACS-Florida Forest Service	1.50%	\$ 4,500,000.00	\$ 4,500,000.00	\$ -
DEP-Aid to WMD	35.00%	\$ 105,000,000.00	\$ 105,000,000.00	\$ -
NWFWMD	7.50%	\$ 7,875,000.00	\$ 7,875,000.00	\$ -
SFWMD	35.00%	\$ 11,750,000.00	\$ 11,750,000.00	\$ -
SJRWMD	25.00%	\$ 26,250,000.00	\$ 26,250,000.00	\$ -
SRWMD	7.50%	\$ 7,875,000.00	\$ 7,875,000.00	\$ -
SWFWMD	25.00%	\$ 26,250,000.00	\$ 26,250,000.00	\$ -
SFWMD-Everglades		\$ 25,000,000.00	\$ 25,000,000.00	\$ -
TOTAL	100.00%	\$ 300,000,000.00	\$ 300,000,000.00	\$ -

# *Florida Forever* Fiscal Year 2001-2002 Appropriation

Agency	Percent Distribution	Appropriation	Expenditures	Balance
DEP-State Lands	35.00%	\$ 105,000,000.00	\$ 105,000,000.00	\$ -
Florida Communities Trust	22.00%	\$ 66,000,000.00	\$ 66,000,000.00	\$ -
DEP-Rec & Parks [1]	1.50%	\$ 4,497,571.77	\$ 4,497,571.77	\$ -
FRDAP [1][2][3]	2.00%	\$ 5,443,109.29	\$ 5,443,109.29	\$ -
Greenways and Trails	1.50%	\$ 4,500,000.00	\$ 4,500,000.00	\$ -
FWCC	1.50%	\$ 4,500,000.00	\$ 4,500,000.00	\$ -
DACS-Florida Forest Service	1.50%	\$ 4,500,000.00	\$ 4,500,000.00	\$ -
DEP-Aid to WMD	35.00%	\$ 105,000,000.00	\$ 105,000,000.00	\$ -
NWFWMD	7.50%	\$ 7,875,000.00	\$ 7,875,000.00	<b>\$</b> -
SFWMD	35.00%	\$ 11,750,000.00	\$ 11,750,000.00	\$ -
SJRWMD	25.00%	\$ 26,250,000.00	\$ 26,250,000.00	\$ -
SRWMD	7.50%	\$ 7,875,000.00	\$ 7,875,000.00	\$ -
SWFWMD	25.00%	\$ 26,250,000.00	\$ 26,250,000.00	\$ -
SFWMD-Everglades		\$ 25,000,000.00	\$ 25,000,000.00	\$-
TOTAL	100.00%	\$ 299,440,681.06	\$ 299,440,681.06	\$-

[1] February 2003 Reversion of Appropriation: DRP \$2,428.23 - FRDAP \$5,802.02 (Total \$8,230.25)

[2] September 2005 Reversion of Appropriation: FRDAP \$533,475.05

[3] September 2006 Reversion of Appropriation: FRDAP \$17,613.64

TOTAL REVERSION OF APPROPRIATION DRP - \$2,428.23 FRDAP - \$556,890.71

# *Florida Forever* Fiscal Year 2002-2003 Appropriation

Agency	Percent Distribution	Appropriation	Expenditures	Balance
DEP-State Lands	35.00%	\$ 105,000,000.00	\$ 105,000,000.00	\$ -
Florida Communities Trust	22.00%	\$ 66,000,000.00	\$ 66,000,000.00	\$ -
DEP-Rec & Parks	1.50%	\$ 4,500,000.00	\$ 4,500,000.00	\$ -
FRDAP [1][2][3]	2.00%	\$ 4,635,700.57	\$ 4,635,700.57	\$ -
Greenways and Trails	1.50%	\$ 4,500,000.00	\$ 4,500,000.00	\$ -
FWCC	1.50%	\$ 4,500,000.00	\$ 4,500,000.00	\$ -
DACS-Florida Forest Service	1.50%	\$ 4,500,000.00	\$ 4,500,000.00	\$ -
DEP-Aid to WMD	35.00%	\$ 105,000,000.00	\$ 105,000,000.00	\$-
NWFWMD	7.50%	\$ 7,875,000.00	\$ 7,875,000.00	\$ -
SFWMD	35.00%	\$ 36,750,000.00	\$ 36,750,000.00	\$ -
SJRWMD	25.00%	\$ 26,250,000.00	\$ 26,250,000.00	\$ -
SRWMD	7.50%	\$ 7,875,000.00	\$ 7,875,000.00	\$ -
SWFWMD	25.00%	\$ 26,250,000.00	\$ 26,250,000.00	\$ -
TOTAL	100.00%	\$ 298,635,700.57	\$ 298,635,700.57	\$-

[1] February 2004 Reversion of Appropriation: FRDAP \$4,662.31

[2] September 2005 Reversion of Appropriation: FRDAP \$791,817.81

[3] September 2006 Reversion of Appropriation: FRDAP \$567,819.31

TOTAL REVERSION OF APPROPRIATION FRDAP - \$1,364,299.43

# *Florida Forever* Fiscal Year 2003-2004 Appropriation

Agency	Percent Distribution	Appropriation	Expenditures	Balance
DEP-State Lands [1]	35.00%	\$ 34,072,000.00	\$ 34,072,000.00	\$ -
Florida Communities Trust [4]	22.00%	\$ 65,999,999.70	\$ 65,999,999.70	\$ -
DEP-Rec & Parks	1.50%	\$ 4,500,000.00	\$ 4,500,000.00	\$ -
FRDAP [2][3][4][5][6]	2.00%	\$ 5,464,459.17	\$ 5,464,459.17	\$ -
Greenways and Trails	1.50%	\$ 4,500,000.00	\$ 4,500,000.00	\$ -
FWCC	1.50%	\$ 4,500,000.00	\$ 4,500,000.00	\$ -
DACS-Florida Forest Service	1.50%	\$ 4,500,000.00	\$ 4,500,000.00	\$ -
DEP-Aid to WMD	35.00%	\$ 105,000,000.00	\$ 105,000,000.00	\$ -
NWFWMD	7.50%	\$ 7,875,000.00	\$ 7,875,000.00	<b>\$</b> -
SFWMD	35.00%	\$ 36,750,000.00	\$ 36,750,000.00	\$ -
SJRWMD	25.00%	\$ 26,250,000.00	\$ 26,250,000.00	\$ -
SRWMD	7.50%	\$ 7,875,000.00	\$ 7,875,000.00	\$ -
SWFWMD	25.00%	\$ 26,250,000.00	\$ 26,250,000.00	\$ -
TOTAL	100.00%	\$ 228,536,458.87	\$ 228,536,458.87	\$-

[1] DSL's Florida Forever 4th Series was appropriated as follows: From Florida Preservation 2000 Trust Fund \$70,928,000; From Florida Forever Trust Fund \$34,072,000 - GAA 1518A

[2] February 2005 Reversion of Appropriation: FRDAP \$251,143.00

[3] September 2005 Reversion of Appropriation: FRDAP \$1,497.97

[4] September 2006 Reversion of Appropriation: FRDAP \$5,746.55 - FCT \$.30

[5] August 2007 Reversion of Appropriation: FRDAP \$276,741.91

[6] August 2008 Reversion of Appropriation: FRDAP \$411.40

TOTAL REVERSION OF APPROPRIATION FRDAP - \$535,540.83 DCA - \$.30

# *Florida Forever* Fiscal Year 2004-2005 Appropriation

Agency	Percent Distribution	Appropriation	Expenditures	Balance
DEP-State Lands [1]	35.00%	\$ 111,900,000.00	\$ 111,900,000.00	\$ -
Florida Communities Trust	22.00%	\$ 66,000,000.00	\$ 66,000,000.00	\$ -
DEP-Rec & Parks	1.50%	\$ 4,500,000.00	\$ 4,500,000.00	\$ -
FRDAP [2]	2.00%	\$ 5,908,221.19	\$ 5,908,221.19	\$ -
Greenways and Trails	1.50%	\$ 4,500,000.00	\$ 4,500,000.00	\$ -
FWCC	1.50%	\$ 4,500,000.00	\$ 4,500,000.00	\$ -
DACS-Florida Forest Service	1.50%	\$ 4,500,000.00	\$ 4,500,000.00	\$ -
DEP-Aid to WMD	35.00%	\$ 105,000,000.00	\$ 105,000,000.00	\$ -
NWFWMD	7.50%	\$ 7,875,000.00	\$ 7,875,000.00	\$-
SFWMD	35.00%	\$ 36,750,000.00	\$ 36,750,000.00	\$ -
SJRWMD	25.00%	\$ 26,250,000.00	\$ 26,250,000.00	\$ -
SRWMD	7.50%	\$ 7,875,000.00	\$ 7,875,000.00	\$ -
SWFWMD	25.00%	\$ 26,250,000.00	\$ 26,250,000.00	\$ -
TOTAL	100.00%	\$ 306,808,221.19	\$ 306,808,221.19	\$-

DSL's Florida Forever 5th Series consist of the \$105,000,000 - their 35% distribution for Florida Forever and \$6,900,000 for the land sale of Timber Island.
 August 2008 Reversion of Appropriation: FRDAP \$91,778.81

TOTAL REVERSION OF APPROPRIATION FRDAP - \$91,778.81

Appropriation is funded with cash transferred from General Revenue - \$263,100,000 and the P2000 Trust Fund - \$36,900,000 (GAA - 1584A).

# *Florida Forever* Fiscal Year 2005-2006 Appropriation

Agency	Percent Distribution	Appropriation	Expenditures	Balance
DEP-State Lands	35.00%	\$ 105,000,000.00	\$ 105,000,000.00	\$ -
Florida Communities Trust	22.00%	\$ 66,000,000.00	\$ 66,000,000.00	\$ -
DEP-Rec & Parks	1.50%	\$ 4,500,000.00	\$ 4,500,000.00	\$ -
FRDAP	2.00%	\$ 6,000,000.00	\$ 6,000,000.00	\$ -
Greenways and Trails	1.50%	\$ 4,500,000.00	\$ 4,500,000.00	\$ -
FWCC	1.50%	\$ 4,500,000.00	\$ 4,500,000.00	\$ -
DACS-Florida Forest Service	1.50%	\$ 4,500,000.00	\$ 4,500,000.00	\$ -
DEP-Aid to WMD	35.00%	\$ 105,000,000.00	\$ 105,000,000.00	\$-
NWFWMD	7.50%	\$ 7,875,000.00	\$ 7,875,000.00	\$-
SFWMD	35.00%	\$ 36,750,000.00	\$ 36,750,000.00	\$ -
SJRWMD	25.00%	\$ 26,250,000.00	\$ 26,250,000.00	\$ -
SRWMD	7.50%	\$ 7,875,000.00	\$ 7,875,000.00	\$ -
SWFWMD	25.00%	\$ 26,250,000.00	\$ 26,250,000.00	\$ -
TOTAL	100.00%	\$ 300,000,000.00	\$ 300,000,000.00	\$-

# *Florida Forever* Fiscal Year 2006-2007 Appropriation

Agency	<b>Percent Distribution</b>	Appropriation	Expenditures	Balance
DEP-State Lands	35.00%	\$ 105,000,000.00	\$ 105,000,000.00	\$ -
DSL-Babcock Ranch [1]		\$ 309,404,572.05	\$ 309,404,572.05	\$ -
Florida Communities Trust	22.00%	\$ 66,000,000.00	\$ 66,000,000.00	\$ -
DEP-Rec & Parks	1.50%	\$ 4,500,000.00	\$ 4,500,000.00	\$ -
FRDAP [2][3]	2.00%	\$ 5,781,105.39	\$ 5,781,105.39	\$ -
Greenways and Trails	1.50%	\$ 4,500,000.00	\$ 4,500,000.00	\$ -
FWCC	1.50%	\$ 4,500,000.00	\$ 4,500,000.00	\$ -
DACS-Florida Forest Service	1.50%	\$ 4,500,000.00	\$ 4,500,000.00	\$ -
DEP-Aid to WMD	35.00%	\$ 105,000,000.00	\$ 105,000,000.00	\$ -
NWFWMD	7.50%	\$ 7,875,000.00	\$ 7,875,000.00	\$ -
SFWMD	35.00%	\$ 36,750,000.00	\$ 36,750,000.00	\$ -
SJRWMD	25.00%	\$ 26,250,000.00	\$ 26,250,000.00	\$ -
SRWMD	7.50%	\$ 7,875,000.00	\$ 7,875,000.00	\$ -
SWFWMD	25.00%	\$ 26,250,000.00	\$ 26,250,000.00	\$ -
TOTAL	100.00%	\$ 609,185,677.44	\$ 609,185,677.44	\$-

[1] August 2007 Reversion of Appropriation: Babcock Ranch \$595,427.95

[2] August 2008 Reversion of Appropriation: FRDAP \$5,617.99

[3] June 2009 Reversion of Appropriation: FRDAP \$213,276.62

TOTAL REVERSION OF APPROPRIATION DSL - Babcock Ranch - \$595,427.95 FRDAP - \$218,894.61

\$300M Appropriation for statewide land acquisition is funded with cash transferred from the Land Acquisition Trust Fund. 2006/07 GAA - 1696A

\$310M Appropriation for the acquisition of Babcock Ranch is funded with cash transferred from the Land Acquisition Trust Fund (\$15M), Water Management Land Trust Fund (\$245M) and the Conservation and Recreation Lands Trust Fund (\$50M). 2006/07 GAA, Section 31 (1)

# *Florida Forever* Fiscal Year 2007-2008 Appropriation

Agency	Percent Distribution	Appropriation	Expenditures	Balance
DEP-State Lands	35.00%	\$ 105,000,000.00	\$ 105,000,000.00	\$ -
Florida Communities Trust	22.00%	\$ 66,000,000.00	\$ 66,000,000.00	\$ -
DEP-Rec & Parks	1.50%	\$ 4,500,000.00	\$ 4,500,000.00	\$ -
FRDAP	2.00%	\$ 6,000,000.00	\$ 6,000,000.00	\$ -
Greenways and Trails	1.50%	\$ 4,500,000.00	\$ 4,500,000.00	\$ -
FWCC	1.50%	\$ 4,500,000.00	\$ 4,500,000.00	\$ -
DACS-Florida Forest Service [1]	1.50%	\$ 4,498,050.00	\$ 4,498,050.00	\$ -
DEP-Aid to WMD	35.00%	\$ 105,000,000.00	\$ 105,000,000.00	\$-
NWFWMD	7.50%	\$ 7,875,000.00	\$ 7,875,000.00	\$ -
SFWMD	35.00%	\$ 36,750,000.00	\$ 36,750,000.00	\$ -
SJRWMD	25.00%	\$ 26,250,000.00	\$ 26,250,000.00	\$ -
SRWMD	7.50%	\$ 7,875,000.00	\$ 7,875,000.00	\$ -
SWFWMD	25.00%	\$ 26,250,000.00	\$ 26,250,000.00	\$ -
TOTAL	100.00%	\$ 299,998,050.00	\$ 299,998,050.00	<b>\$</b> -

[1] October 2017 - Accounting Adjustment to Reduce the DACS-FFS Appropriation (\$5.26) in order to balance Life to Date Expenditures with Treasurer Reports. November 2017 - Accounting Adjustment to Reduce the DACS-FFS Appropriation (\$1944.74)

TOTAL REVERSION OF APPROPRIATION DACS-FFS - \$1,950.00

# *Florida Forever* Fiscal Year 2008-2009 Appropriation

Agency	Percent Distribution	Appropriation	Expenditures	Balance
DEP-State Lands	35.00%	\$ 95,000,000.0	) \$ 95,000,000.00	\$ -
DSL-Harbor Branch		\$ 18,000,000.0	<b>\$ 18,000,000.00</b>	\$ -
Florida Communities Trust	21.00%	\$ 59,822,664.3	59,822,664.30	\$ -
Working Waterfronts Program	2.50%	\$ 5,494,100.0	5,494,100.00	\$ -
DEP-Rec & Parks	1.50%	\$ 4,500,000.0	<b>\$</b> 4,500,000.00	\$ -
FRDAP	2.00%	\$ 6,000,000.0	<b>\$</b> 6,000,000.00	<b>\$</b> -
Greenways and Trails	1.50%	\$ 4,500,000.0	<b>\$</b> 4,500,000.00	\$ -
FWCC	1.50%	\$ 4,897,275.0	<b>\$</b> 4,897,275.00	\$ -
DACS - Florida Forest Service	1.50%	\$ 4,150,393.8	9 \$ 4,150,393.89	\$ -
Rural and Family Lands Protection Program	3.50%	\$ 10,500,000.0	) \$ 10,500,000.00	\$ -
DEP-Aid to WMD	30.00%	\$ 90,000,000.0	90,000,000.00	\$ -
NWFWMD	7.50%	\$ 6,750,000.0	) \$ 6,750,000.00	\$ -
SFWMD	35.00%	\$ 31,500,000.0	31,500,000.00	<b>\$</b> -
SJRWMD	25.00%	\$ 22,500,000.0	22,500,000.00	<b>\$</b> -
SRWMD	7.50%	\$ 6,750,000.0	<b>\$</b> 6,750,000.00	\$ -
SWFWMD	25.00%	\$ 22,500,000.0	<b>\$ 22,500,000.00</b>	\$ -
TOTAL	100.00%	\$ 302,864,433.1	302,864,433.19	\$ -

[1] April 2010 Accounting Adjustment to Reduce the FWCC (\$100.00) and DOF (\$344,431.11) Appropriation in order to balance Life to Date Expenditures with Treasurer Reports. This is an accounting adjustment due to a processing issue of refunds between agencies.

[2] Accounting Adjustments (Decrease/Increase) to the FCT Appropriation in order to balance Life to Date Expenditures with Treasurer Reports. This is an accounting adjustment due to a processing issue of refunds between agencies.

April 2010 Accounting Adjustment (\$765,640.60); May 2010 Accounting Adjustment (\$2,127.10); August 2010 Accounting Adjustment (\$19,800); October 2010 Accounting Adjustment (\$3,325); November 2010 Accounting Adjustment (\$8,900); January 2011 Accounting Adjustment (\$18,018); February 2011 Accounting Adjustment (\$22,425); July 2011 Accounting Adjustment (\$343,000); August 2011 Accounting Adjustment (\$287.20); November 2011 Accounting Adjustment (\$287.20); Cash on hand received from DCA for refunds, after FCT was moved to DEP)

[3] July 2010 Accounting Adjustment to Revert \$2,000,000 of the FCT Appropriation as directed in Section 70 of the 2010-2011 GAA.

[4] July 2010 Accounting Adjustment to Revert \$2,000,000 of the Working Waterfronts Program Appropriation as directed in Section 69 of the 2010-2011 GAA.

[5] September 2012 Accounting Adjustment to Increase the Appropriation \$397,375 in order to balance the fund. (Expenditure Refund, Recorded as Revenue to balance the fund).

[6] July-August 2013 Accounting Adjustment to Increase the FCT Appropriation \$5,900 and Decrease the Working Waterfronts Program Appropriation in order to balance the fund.

[7] July 2014 Accounting Adjustment to Revert \$10,000,000 of the DSL Appropriation as directed in Section 56 of the 2014-2015 GAA.

[8] June 2018 Accounting Admustment to Decrease the DOF Appropriation \$7,750.00 in order to balance the fund.

#### TOTAL REDUCTION OF APPROPRIATION - \$15,533,954.01

FWCC - \$100.00 DOF - \$352,181.11 FCT - \$3,183,522.90 FCT-WWP - \$2,005,900.00 DSL - \$10,000,000.00 TOTAL INCREASE TO APPROPRIATION - \$403,562.20 FWCC - \$397,375.00 FCT - \$6,187.20

### *Florida Forever* Fiscal Year 2010-2011 Appropriation As of January 31, 2024

	Percent		Expenditures as of				Projected	Cash Needs				
Agency	Distribution	Appropriation	1/31/24	February	March	April	May	June	July	Beyond 6 Months	Total	Balance
DEP-State Lands	35.00%	\$ 5,250,000.00	\$ 5,250,000.00								\$ 5,250,000.00	
Florida Communities Trust [1]	21.00%	\$ 5,150,000.00	\$ 5,150,000.00								\$ 5,150,000.00	
Working Waterfronts	a =00/	a <b>355</b> 000 00		<i>.</i>							a	0
Program [2]	2.50%	\$ 2,375,000.00		<del>s</del> -	\$ -	<b>&gt;</b> -	\$ -	<u>s</u> -	\$ -	\$ 814,295.91	\$ 2,375,000.00	3 -
DEP-Rec & Parks	1.50%	\$ 225,000.00 © 200,000,00	· · · · · · · · · · · · · · · · · · ·								<u>\$ 225,000.00</u>	
FRDAP Greenways and Trails	2.00% 1.50%	\$ 300,000.00 \$ 225,000.00	· · · · · · · · · · · · · · · · · · ·								\$ 300,000.00 \$ 225,000.00	
FWCC	1.50%	\$ 225,000.00	\$ 225,000.00								\$ 225,000.00	
DACS-Florida Forest Service	1 500/	¢ 225 000 00	6 142 529 22		¢	¢	¢	e 40.000.00	Ø	0	6 100 530 33	0 24 451 (5
Rural and Family Lands	1.50%	\$ 225,000.00	\$ 142,528.33	<u>s</u> -	<u>\$</u>	<b>&gt;</b> -	5 -	\$ 48,000.00	\$ -	5 -	\$ 190,528.33	\$ 34,471.67
Protection Program	3.50%	\$ 525,000.00	\$ 525,000.00								\$ 525,000.00	
DEP-Aid to WMD	30.00%	\$ 4,500,000.00	· · · · · · · · · · · · · · · · · · ·								\$ 4,500,000.00	
NWFWMD	7.50%	\$ 337,500.00	\$ 337,500.00								\$ 337,500.00	
SFWMD	35.00%	\$ 1,575,000.00									\$ 1,575,000.00	
SJRWMD	25.00%	\$ 1,125,000.00	· · · · · ·								\$ 1,125,000.00	
SRWMD	7.50%	\$ 337,500.00									\$ 337,500.00	
SWFWMD	25.00%	\$ 1,125,000.00	\$ 1,125,000.00								\$ 1,125,000.00	
TOTAL	100.00%	\$ 19,000,000.00	\$ 18,103,232.42	s -	s -	<b>\$</b> -	s -	\$ 48,000.00	<b>\$</b> -	\$ 814,295.91	\$ 18,965,528.33	\$ 34,471.67

[1] July 2010 Accounting Adjustment to Appropriate \$2,000,000 to FCT (from the 2008-09 Working Waterfronts Program Appropriation) as directed in Section 69 of the 2010-2011 GAA. [2] July 2010 Accounting Adjustment to Appropriate \$2,000,000 to Working Waterfronts Program (from the 2008-09 FCT Appropriation) as directed in Section 70 of the 2010-2011 GAA.

Appropriation is funded with cash transferred from the Land Acquisition Trust Fund - \$8,000,000 and the Water Management Lands Trust Fund - \$7,000,000 (GAA - 1686B).

# *Florida Forever* Fiscal Year 2011-2012 Appropriation

Agency	Percent Distribution	Appropriation	Expenditures	Balance
DEP-State Lands	35.00%			
Florida Communities Trust	21.00%			
Working Waterfronts Program DEP-Rec & Parks FRDAP Greenways and Trails FWCC DACS - Florida Forest Service [1][2]	2.50% 1.50% 2.00% 1.50% 1.50%	\$ 717,741.62	\$ 717,741.62	s -
Rural and Family Lands Protection Program	3.50%			
DEP-Aid to WMD	30.00%			
NWFWMD	7.50%			
SFWMD	35.00%			
SJRWMD	25.00%			
SRWMD	7.50%			
SWFWMD	25.00%			
TOTAL	100.00%	\$ 717,741.62	\$ 717,741.62	\$-

[1] The \$744,000 Appropriation is funded with fees collected from an electrical line easement through Point Washington State Forest.

[2] September 2014 Accounting Adjustment to Reduce the FFS (\$26,258.38) Appropriation in order to balance Life to Date Expenditures with Treasurer Reports.

Appropriation was not funded by the legislature in 2011-2012.

# *Florida Forever* Fiscal Year 2012-2013 Appropriation

Agency	Percent Distribution	Appropriation	Expenditures	Balance
DEP-State Lands [1]	35.00%	\$ 8,377,966.00	\$ 8,377,966.00	<b>\$</b> -
Florida Communities Trust	21.00%			
Working Waterfronts Program DEP-Rec & Parks FRDAP Greenways and Trails FWCC DACS - Florida Forest Service Rural and Family Lands Protection Program	2.50% 1.50% 2.00% 1.50% 1.50% 3.50%			
DEP-Aid to WMD	30.00%			
NWFWMD	7.50%			
SFWMD	35.00%			
SJRWMD	25.00%			
SRWMD	7.50%			
SWFWMD	25.00%			
TOTAL	100.00%	\$ 8,377,966.00	\$ 8,377,966.00	\$ -

[1] From the funds in Specific Appropriation 1589, an amount not to exceed the approved conservation easement value shall be provided to the Board of Trustees of the Internal Improvement Trust for the acquisition of the West Aucilla River Buffer Florida Forever project as identified on the Board of Trustees Florida Forever Priority List dated May 17, 2011, for the purpose of providing hunting access for those identified and designated as handicap hunters by the Florida Fish and Wildlife Commission. The balance of the appropriation shall be used for land acquisitions that are less-than-fee interest or for partnerships where the state's portion of the acquisition cost is no more than 50 percent.

Appropriation is funded with excess cash in the Florida Forever Trust Fund.

### *Florida Forever* Fiscal Year 2013-2014 Appropriation

Agency	Percent Distribution	Available Appropriation	Expenditures	Balance	
DEP-State Lands [1]	35.00%	\$ 10,000,000.00	\$ 10,000,000.00	\$ -	
DSL - Surplus Land Sales Proceeds [2][3] (Conservation) 4]					
Florida Communities Trust	21.00%				
Working Waterfronts Program	2.50%				
DEP-Rec & Parks	1.50%				
FRDAP	2.00%				
Greenways and Trails	1.50%				
FWCC	1.50%				
DACS - Florida Forest Service	1.50%				
Rural and Family Lands					
Protection Program	3.50%				
DEP-Aid to WMD	30.00%				
NWFWMD	7.50%				
SFWMD	35.00%				
SJRWMD	25.00%				
SRWMD	7.50%				
SWFWMD	25.00%				
TOTAL	100.00%	\$ 10,000,000.00	\$ 10,000,000.00	\$-	

[1] From the funds in Specific Appropriation 1544, \$10M from the Florida Forever Trust Fund is provided for land acquisitions from the most recent list of the Board of Trustees of the Internal Improvement Trust Fund Florida Forever Priority List that protect Florida's military installations against encroachment. The Division of State Lands shall coordinate the prioritization of land acquisitions with the Department of Economic Opportunity for this purpose.

[2] The remaining \$50,000,000 from the Florida Forever Trust Fund is provided from the proceeds of surplus lands identified by this assessment and determined to no longer be needed for conservation purposes by the Board of Trustees of the Internal Improvement Trust Fund. The assessment in this proviso was halted in February 2014 and funding was later reverted as noted in [3] and [4] below.

[3] March 2015 Reversion of Appropriation: DSL \$49,000,000 (Unfunded Appropriation)

[4] June 2016 Reversion of Appropriation: DSL \$1,000,000 (Unfunded Appropriation)

TOTAL REVERSION OF APPROPRIATION DSL - \$50,000,000

Appropriation is funded with funds transferred from the Land Acquisition Trust Fund (\$10M) and with cash proceeds from the sale of surplus lands (\$50M) - GAA 1544 Section 53.

### *Florida Forever* Fiscal Year 2014-2015 Appropriation

Agency	Percent Distribution	Appropriation	Expenditures	Balance
rigency	Distribution		Expenditures	Dunnee
DEP-State Lands [1]	35.00%	\$ 12,500,000.00	\$ 12,500,000.00	
DSL - Surplus Land Sales Proceeds (Non-Conservation) [2]		\$ 40,000,000.00	\$ 40,000,000.00	
DACS-Rural and Family Lands Protection Program [4]		\$ 5,000,000.00	\$ 5,000,000.00	
Florida Communities Trust	21.00%			
Working Waterfronts Program	2.50%			
DEP-Rec & Parks	1.50%			
FRDAP	2.00%			
Greenways and Trails	1.50%			
DEP-Office of Water Policy [3]		\$ 20,000,000.00	\$ 20,000,000.00	
FWCC	1.50%			
DACS - Florida Forest Service	1.50%			
Rural and Family Lands				
Protection Program	3.50%			
DEP-Aid to WMD	30.00%			
NWFWMD	7.50%			
SFWMD	35.00%			
SJRWMD	25.00%			
SRWMD	7.50%			
SWFWMD	25.00%			
TOTAL	100.00%	\$ 77,500,000.00	\$ 77,500,000.00	\$ -

[1] From the funds in Specific Appropriation 1583, \$2.5M from the Florida Forever Trust Fund is provided for land acquisitions that are less-than-fee interest, partnerships where the state's portion of the acquisition cost is no more than 50 percent and for conservation lands needed for springs protection, military buffering or water resource protection. and [2] \$40M from the Florida Forever Trust Fund is provided from the proceeds of surplus non-conservation lands determined to no longer be needed by the Board of Trustees of the Internal Improvement Trust Fund.

[3] The sum of \$10M from non-bond proceed funds in Specific Appropriation 1657 of chapter 2008-152, Laws of Florida, and \$10M from unexpended general revenue funds in Specific Appropriation 1544 of chapter 2013-40, Laws of Florida, shall revert immediately and are appropriated for Fiscal Year 2014-15 in nonrecurring funds from the Florida Forever Trust Fund to the Department of Environmental Protection for the purpose of providing funds to water management districts for land acquisitions, including less-than-fee that provide water resource protection or ecosystem restoration. These funds are in addition to the funds provided in Specific Approriation 1583.

[4] From the funds in Specific Appropriation 1583, \$5M from the portion of funds not associated with non-conservation land sales is provided for the Rural and Family Lands Protection program in the Department of Agriculture and Consumer Services.

Appropriation is funded with funds transferred from the Conservation and Recreation Lands Trust Fund (\$2M), Land Acquisition Trust Fund (\$2M), Cash from interest earnings in the Florida Forever Trust Fund (\$4M) and with cash proceeds from the sale of surplus non conservation lands (\$40M) - GAA 1583. In addition Cash from 2008 Non-bond proceeds (\$10M) and Cash from 2013 unexpended General Revenue funds (\$10M) is transfered to the Florida Forever Trust Fund - Section 56.

# *Florida Forever* Fiscal Year 2015-2016 Appropriation

Agency	Percent Distribution	Appropriation	Expenditures	Balance
DEP-State Lands [1]	35.00%	\$ 17,400,000.00	\$ 17,400,000.00	<b>\$</b> -
Florida Communities Trust	21.00%			
Working Waterfronts Program	2.50%			
DEP-Rec & Parks	1.50%			
FRDAP	2.00%			
Greenways and Trails	1.50%			
FWCC	1.50%			
DACS - Florida Forest Service	1.50%			
Rural and Family Lands				
Protection Program	3.50%			
DEP-Aid to WMD	30.00%			
NWFWMD	7.50%			
SFWMD	35.00%			
SJRWMD	25.00%			
SRWMD	7.50%			
SWFWMD	25.00%			
TOTAL	100.00%	\$ 17,400,000.00	\$ 17,400,000.00	<b>\$</b> -

[1] Funds in Specific Appropriation 1570 shall be used for land acquisition for projects on the approved Acquisition and Restoration Council's priority list pursuant to section 259.105, Florida Statutes.

Appropriation is funded with funds transferred from General Revenue (\$2,243,794) and the Land Acquisition Trust Fund (\$15,156,206)

### *Florida Forever* Fiscal Year 2016-2017 Appropriation

Agency		Percent Distribution	Appropriation			Expenditures	Balance
DEP-State Lands	[1]	35.00%	\$ 15,156,2	06.00	\$	15,156,206.00	
DACS-Rural and Family Lands Protection Program	[2]		\$ 35,000,0	00.00	\$	35,000,000.00	
Florida Communities Trust	[3]	21.00%	\$ 10,000,0	00.00	\$	10,000,000.00	
Working Waterfronts							
Program		2.50%					
DEP-Rec & Parks		1.50%					
FRDAP		2.00%					
Greenways and Trails		1.50%					
FWCC		1.50%					
DACS - Florida Forest Service		1.50%					
Rural and Family Lands							
Protection Program		3.50%					
DEP-Aid to WMD		30.00%					
NWFWMD		7.50%					
SFWMD		35.00%					
SJRWMD		25.00%					
SRWMD		7.50%					
SWFWMD		25.00%					
TOTAL		100.00%	\$ 60,156,2	06.00	\$	60,156,206.00	\$-

[1] Funds provided in Specific Appropriation 1583, (\$15,156,206) are also provided for land acquisition projects for projects on the approved Acquisition and Restoration Council's priority list pursuant to section 259.105, Florida Statutes. Funds from Specific Appropriation 1533 may also be provided to the water management districts as provided in section 259.105 (12), Florida Statutes, to fund water resource development projects intended to achieve the goal of ensuring that sufficient quantities of water are available to meet current and future needs of natural systems and the citizens of the state as specified in section 259.105 (2) (a) 5., Florida Statutes.

[2] From the funds in Specific Appropriation 1533, \$35M in nonrecurring funds from the Florida Forever Trust Fund is provided to the Department of Agriculture and Consumer Services for the acquisition of agricultural lands through perpetual conservation easements and other perpetual less-than-fee techniques, which will achieve the objectives of Florida Forever and section 570.71, Florida Statutes.

[3] Funds in Specific Appropriation 1534 (\$10M) are provided for the Florida Communities Trust Program.

Appropriation is funded with funds transferred from General Revenue (\$2,831,162), Land Acquisition Trust Fund (\$53,939,817) and Cash from interest earnings in the Florida Forever Trust Fund (\$3,385,227)

# *Florida Forever* Fiscal Year 2017-2018 Appropriation

Agency	Percent Distribution	Appropriation	Expenditures	Balance
DEP-State Lands	35.00%			
Florida Communities Trust	21.00%			
Working Waterfronts				
Program	2.50%			
DEP-Rec & Parks	1.50%			
FRDAP	2.00%			
Greenways and Trails	1.50%			
FWCC	1.50%			
DACS - Florida Forest Service	1.50%			
Rural and Family Lands Protection Program	3.50%			
DEP-Aid to WMD	30.00%			
NWFWMD	7.50%			
SFWMD	35.00%			
SJRWMD	25.00%			
SRWMD	7.50%			
SWFWMD	25.00%			
TOTAL	100.00%	\$-	\$ -	\$ -

Appropriation was not funded by the legislature in 2017-2018

#### *Florida Forever* Fiscal Year 2018-2019 Appropriation As of January 31, 2024

	Percent		Expenditures as of									
Agency	Distribution	Appropriation	1/31/24	February	March	April	May	June	July	Beyond 6 Months	Total	Balance
DEP-State Lands	35.00%	\$ 77,000,000.00	\$ 77,000,000.00								\$ 77,000,000.00	
Florida Communities Trust	21.00%	\$ 10,000,000.00	\$ 9,325,528.00	<b>s</b> -	s -	s -	s -	\$ 306,248.70	\$ 286,024.20	\$ 82,199.10	\$ 10,000,000.00	s -
Working Waterfronts												
Program	2.50%	\$ 2,000,000.00	\$ 52,460.00	\$-	<b>\$</b> -	\$-	s -	\$-	<b>\$</b> -	\$ -	\$ 52,460.00	\$ 1,947,540.00
DEP-Rec & Parks	1.50%											
FRDAP (Grants) [1]	2.00%	\$ 4,454,827.96	\$ 4,454,827.96								\$ 4,454,827.96	s -
Greenways and Trails	1.50%											
FWCC	1.50%											
DACS - Florida Forest Service	1.50%											
Rural and Family Lands Protection Program	3.50%											
DEP-Aid to WMD	30.00%											
NWFWMD	7.50%											
SFWMD	35.00%											
SJRWMD	25.00%											
SRWMD	7.50%											
SWFWMD	25.00%											
TOTAL	100.00%	\$ 93,454,827.96	\$ 90,832,815.96	s -	s -	s -	s -	\$ 306,248.70	\$ 286,024.20	\$ 82,199.10	\$ 91,507,287.96	\$ 1,947,540.00

[1] February 2020 Reversion of Appropriation: FRDAP \$305,037.86; June 2020 Reversion of Appropriation: FRDAP \$350,000; June 2021 Reversion of Appropriation: FRDAP \$869,623.26, August 2022 Reversion of Appropriation: FRDAP \$20,510.92

Appropriation is funded with funds transferred from General Revenue (\$71,964,756), the Land Acquisition Trust Fund (\$13,035,244) and Cash from interest earnings in the Florida Forever Trust Fund (\$10M) GAA 1548-A

#### *Florida Forever* Fiscal Year 2019-2020 Appropriation As of January 31, 2024

	Percent		Expenditures as of				Projected	Cash Needs				
Agency	Distribution	Appropriation	1/31/24	February	March	April	May	June	July	Beyond 6 Months	Total	Balance
DEP-State Lands	35.00%	\$ 33,000,000.00	\$ 33,000,000.00							-	\$ 33,000,000.00	
Florida Communities Trust	21.00%											
Working Waterfronts												
Program	2.50%	\$ 1,500,000.00	\$ 825.00	<b>\$</b> -	s -	s -	s -	\$-	<b>\$</b> -	\$ 587,704.09	\$ 588,529.09	\$ 911,470.91
DEP-Rec & Parks	1.50%											
FRDAP (Grants)	2.00%											
Greenways and Trails	1.50%											
FWCC	1.50%											
DACS - Florida Forest Service	1.50%											
Rural and Family Lands Protection Program	3.50%											
DEP-Aid to WMD	30.00%											
NWFWMD	7.50%											
SFWMD	35.00%											
SJRWMD	25.00%											
SRWMD	7.50%											
SWFWMD	25.00%											
TOTAL	100.00%	\$ 34,500,000.00	\$ 33,000,825.00	\$ -	\$ -	s -	<b>\$</b> -	\$ -	<b>\$</b> -	\$ 587,704.09	\$ 33,588,529.09	\$ 911,470.91

Appropriation is funded with funds transferred from the Land Acquisition Trust Fund (\$29M) and Cash in the Florida Forever Trust Fund (\$4M) GAA 1607 In addition, the Legislature appropriated and funded \$1.5M to the Stan Mayfield Working Waterfronts Program in General Revenue for Florida Forever.

#### *Florida Forever* Fiscal Year 2020-2021 Appropriation As of January 31, 2024

			Expenditures as of		Projected Cash Needs								
Agency		Appropriation	1/31/24	February	March	April	May	June	July	Beyond 6 Months	Total	Balance	
DEP-State Lands	[1]	\$ 67,000,000.00	\$ 67,000,000.00							\$	67,000,000.00		
Florida Communities Trust	[1]	\$ 10,000,000.00	\$ 825,000.00	\$ 2,400,000.00	\$ 1,135,649.10	\$ 1,500,000.00	\$ 1,032,180.00	\$ 1,488,000.00	\$ 856,570.00	\$ 762,600.90 \$	10,000,000.00	s -	
Working Waterfronts													
Program	[1]	\$ 2,000,000.00		\$ -	s -	\$ -	\$-	s -	s -	s - s	-	\$ 2,000,000.00	
DEP-Rec & Parks													
FRDAP (Grants)	[2][3]	\$ 11,416,895.06	\$ 9,353,124.54	\$ -	s -	\$ -	\$-	<b>\$</b> -	s -	S - S	9,353,124.54	\$ 2,063,770.52	
Greenways and Trails													
FWCC													
DACS - Florida Forest Service													
Rural and Family Lands Protection Program													
DEP-Aid to WMD													
NWFWMD													
SFWMD													
SJRWMD													
SRWMD													
SWFWMD													
TOTAL		\$ 90,416,895.06	\$ 77,178,124.54	\$ 2,400,000.00	\$ 1,135,649.10	\$ 1,500,000.00	\$ 1,032,180.00	\$ 1,488,000.00	\$ 856,570.00	\$ 762,600.90 \$	86,353,124.54	\$ 4,063,770.52	

[1] The Legislature appropriated \$79M in the Land Acquisition Trust Fund

[2] The Legislature appropriated \$6,342,750 in General Revenue and \$6M in the Florida Forever Trust Fund

Each appropriation is funded with cash in the respective fund: Land Acquisition Trust Fund (\$79M) GAA 1583,1583A,1584, Florida Forever Trust Fund (\$6M), and General Revenue (\$6,342,750) GAA 1729

### *Florida Forever* Fiscal Year 2021-2022 Appropriation As of January 31, 2024

			Expenditures as of	Projected Cash Needs													
Agency	Appropria	ation	1/31/24	February		March		April		May	June	July	Be	yond 6 Months		Total	Balance
DEP-State Lands [1]	\$ 100,000	,000.00	\$ 29,134,357.37	\$ 5,727,510.69	\$	680,320.44	\$	348,510.69	\$	325,910.69	\$ 380,320.16	\$ 268,005.36	\$	63,135,064.60	\$	100,000,000.00	\$ -
Florida Communities Trust																	
Working Waterfronts																	
Program																	
DEP-Rec & Parks																	
FRDAP (Grants) [2]	\$ 1,998	,099.00	\$ 350,000.00	\$ -	\$	-	\$	-	\$	-	\$ 1,648,099.00	\$ -	\$	-	\$	1,998,099.00	\$ -
Greenways and Trails																	
FWCC																	
DACS - Florida Forest																	
Service																	
Rural and Family Lands																	
Protection Program																	
DEP-Aid to WMD																	
NWFWMD																	
SFWMD																	
SJRWMD																	
SRWMD																	
SWFWMD																	
TOTAL	\$ 101,998	,099.00	\$ 29,484,357.37	\$ 5,727,510.69	\$	680,320.44	\$	348,510.69	\$	325,910.69	\$ 2,028,419.16	\$ 268,005.36	\$	63,135,064.60	\$	101,998,099.00	\$ -

[1] The Legislature appropriated \$100M in the Land Acquisition Trust Fund

[2] The Legislature appropriated \$1,998,100 in the Florida Forever Trust Fund

Each appropriation is funded with cash in the respective fund: Land Acquisition Trust Fund (\$100M) GAA 1557, Florida Forever Trust Fund (\$1,998,100) GAA 1692A

### *Florida Forever* Fiscal Year 2022-2023 Appropriation As of January 31, 2024

		Expenditures as of	Projected Cash Needs													
Agency	Appropriation	1/31/24	ruary	March	ı	April		May		June	J	uly	Beyond 6 Months	Total	В	alance
DEP-State Lands [1]	\$ 100,000,000.00	s -	\$ -	\$	-	\$	- \$	-	\$	-	\$	-	\$ 100,000,000.00	\$ 100,000,000.00	\$	-
Florida Communities Trust																
Working Waterfronts																
Program																
DEP-Rec & Parks																
FRDAP (Grants) [1]	\$ 10,721,968.00	s -	\$ -	\$	-	\$	- \$	-	\$	-	\$	-	\$ 10,571,967.50	\$ 10,571,967.50	\$	150,000.50
Greenways and Trails																
FWCC																
DACS - Florida Forest Service																
Rural and Family Lands Protection Program																
DEP-Aid to WMD																
NWFWMD																
SFWMD																
SJRWMD																
SRWMD																
SWFWMD																
TOTAL	\$ 110,721,968.00	s -	\$ -	\$	-	\$	- \$	-	\$	-	\$	-	\$ 110,571,967.50	\$ 110,571,967.50	\$	150,000.50

[1] The Legislature appropriated \$110,721,968 in the Land Acquisition Trust Fund

Each appropriation is funded with cash in the respective fund: Land Acquisition Trust Fund (\$100M) GAA 1602 and (\$10,721,968) GAA 1754

### *Florida Forever* Fiscal Year 2023-2024 Appropriation As of January 31, 2024

			Expenditures as of	Projected Cash Needs													
Agency	Ap	opropriation	1/31/24	February		March		April		May		June	July	B	eyond 6 Months	Total	Balance
DEP-State Lands [1]	\$	100,000,000.00	s -	\$ -	\$	-	\$	-	\$	-	\$	-	\$ -	\$	59,912,212.97	\$ 59,912,212.97	\$ 40,087,787.03
Florida Communities Trust [1]	\$	15,000,000.00	s -	\$ -	\$	-	\$	-	\$	-	\$	-	\$ -	\$	-	\$ -	\$ 15,000,000.00
Working Waterfronts Program																	
DEP-Rec & Parks																	
FRDAP (Grants)	\$	11,233,087.00	s -	\$ -	\$	-	\$	-	\$	-	\$	-	\$ -	\$	410,000.00	\$ 410,000.00	\$ 10,823,087.00
Greenways and Trails																	
FWCC																	
DACS - Florida Forest Service																	
Rural and Family Lands Protection Program																	
DEP-Aid to WMD																	
NWFWMD																	
SFWMD																	
SJRWMD																	
SRWMD																	
SWFWMD																	
TOTAL	\$	126,233,087.00	s -	\$ -	\$	-	\$	-	\$	-	\$	-	\$ -	\$	60,322,212.97	\$ 60,322,212.97	\$ 65,910,874.03

[1] The Legislature appropriated \$126,233,087 in the Land Acquisition Trust Fund

Each appropriation is funded with cash in the respective fund: Land Acquisition Trust Fund (\$100M) GAA 1641, (\$15M) GAA 1642, and (\$11,233,087) GAA 1796



Florida Forever Expenditure Acres



Expenditure Type	Acres Acquired
Fee Acquisitions	285,202.87
Conservation Easements	133,187.49
TOTAL DSL	418,390.36
Fee Acquisitions (Funded with Non-Conservation Surplus Proceeds)	9,553.77
Conservation Easements (Funded with Non-Conservation Surplus Proceeds)	26,408.67
TOTAL DSL - NC PROCEEDS	35,962.44
GRAND TOTAL	454,352.80

\* In accordance with F.S. 259.105 (3)



#### DEPARTMENT OF ENVIRONMENTAL PROTECTION Division of State Lands



### Florida Forever Approved Commitments

				Purchase Price/	Anticipated Board	Anticipated Closing/
Project	Parcel/Capital Project Title	County	Acres	Contract Amount	Approval/Contract Date	Expenditure Date
DSL - Land Acquisition						
Wolfe Creek Forest	Twin Creeks Timber, LLC (TCT2)	Santa Rosa	1,543.70	\$ 5,411,000.00	September 18, 2023	February 16, 2024
Coupon Bight/Key Deer	MCLA - Little, Jennell R.	Monroe	0.11	\$ 50,000.00	September 26, 2023	February 24, 2024
Appraisals, Surveys, Title and Closing Services				\$ 266,510.69	February 1, 2024	February 29, 2024
		Sub-Total	1,543.81	\$ 5,727,510.69		
Florida Keys Ecosystem	MCLA - Pass	Miami-Dade, Monroe	6.25	\$ 300,000.00	October 25, 2023	March 22, 2024
Appraisals, Surveys, Title and Closing Services		,		\$ 380,320.44	March 1, 2024	March 31, 2024
_11		Sub-Total	6.25	\$ 680,320.44		
Florida Keys Ecosystem	MCLA - Albury	Monroe	0.34	\$ 57,000.00	December 19, 2023	April 17, 2024
Florida Keys Ecosystem	MCLA - Weiss	Monroe	0.11	\$ 25,000.00	December 19, 2023	April 17, 2024
Appraisals, Surveys, Title and Closing Services				\$ 266,510.69	April 1, 2024	April 30, 2024
		Sub-Total	0.45	\$ 348,510.69		
Fakahatchee Strand	Roberta T. Whitaker	Collier	2.50	\$ 2,475.00	January 5, 2024	May 3, 2024
Fakahatchee Strand	Conservation Florida, Inc	Collier	57.50	\$ 56,925.00	January 30, 2024	May 29, 2024
Appraisals, Surveys, Title and Closing Services				\$ 266,510.69	May 1, 2024	May 31, 2024
		Sub-Total	60.00	\$ 325,910.69		
Appraisals, Surveys, Title and Closing Services				\$ 380,320.16	June 1, 2024	June 30, 2024
		Sub-Total	-	\$ 380,320.16		
Appraisals, Surveys, Title and Closing Services				\$ 268,005.36 #	July 1, 2024	July 31, 2024
		Sub-Total	-	\$ 268,005.36		
	Settlement of Eminent Domain Cases - Stipulated Final					
Save Our Everglades - Eminent Domain	Judgments, etc.	Collier	N/A	\$ 438,834.57	June 15, 2004	2024-2025
Appraisals, Surveys, Title and Closing Services				\$ 3,984,236.00	2024-2025	2024-2025
		Sub-Total		\$ 4,423,070.57		
		Grand Total	1,610.51	\$ 12,153,648.60		

#### DEPARTMENT OF ENVIRONMENTAL PROTECTION Division of State Lands



### Florida Forever Anticipated Acquisitions, Capital Project Expenditures, Incidentals Cost by Board Approval or Contract Date



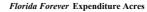
<b>n</b> . • • •		<u> </u>		Purchase Price/	Anticipated Board	Anticipated Closing
Project	Parcel/Capital Project Title	County	Acres	Contract Amount	Approval/Contract Date	Expenditure Date
DSL - Land Acquisition						
Bar B Ranch	Bar-B Ranch Inc.	Martin	1,910.00		2023-2024	2024-2025
Bear Creek Forest	Bear Creek Timber, LLC	Calhoun, Gulf	13,715.00		2023-2024	2024-2025
Cayo Costa Island	Fred Debardelaben Trust	Lee	0.47		2023-2024	2024-2025
Cayo Costa Island	Gary D. & Patricia A. Gore	Lee	0.17		2023-2024	2024-2025
Cedar Swamp	Kernan R. Hodges Revocable Trust	Duval	1,487.69		2023-2024	2024-2025
Charlotte Harbor Estuary	Conservation Foundation of the Gulf Coast	Sarasota	20.00		2023-2024	2024-2025
Coastal Headwaters Longleaf Forest	Shades Mtn TimberCo FL, LLC	Santa Rosa	5,823.00		2023-2024	2024-2025
Coupon Bight/Key Deer	Hussey, Michael R. & Rose Elizabeth	Monroe	0.96		2023-2024	2024-2025
Coupon Bight/Key Deer	Tropical Isles, Inc	Monroe	53.68		2023-2024	2024-2025
Devil's Garden	ALICO, INC - Phase 1-A	Collier, Hendry	4,121.00		2023-2024	2024-2025
Etoniah/Cross Florida Greenway	Abram Yates	Marion	4.00		2023-2024	2024-2025
Fakahatchee Strand	Curtis J Hague and Judy A Hague	Collier	2.50		2023-2024	2024-2025
Fakahatchee Strand	Elizabeth Kelley, Robert Kelley, Kathleen Kelley Redman	Collier	2.50		2023-2024	2024-2025
akahatchee Strand	George H. Toomey	Collier	2.50		2023-2024	2024-2025
Fakahatchee Strand	Gertrude K Eubanks Revocable Trust	Collier	2.50		2023-2024	2024-2025
akahatchee Strand	John L Dantagnan, Jr etal	Collier	4.38		2023-2024	2024-2025
Fakahatchee Strand	Ted Monahan	Collier	2.50		2023-2024	2024-2025
florida Keys Ecosystem	MCLA - Atkinson, Allen - Living Trust	Monroe	17.71		2023-2024	2024-2025
Florida Keys Ecosystem	MCLA - Boyd	Monroe	0.14		2023-2024	2024-2025
lorida Keys Ecosystem	MCLA - HFH-Biggar	Monroe	9.84		2023-2024	2024-2025
lorida Keys Ecosystem	MCLA - Ruiz	Monroe	0.95		2023-2024	2024-2025
Iorida Kevs Ecosystem	MCLA - Sakowski	Monroe	2.50		2023-2024	2024-2025
Florida Keys Ecosystem	Ocean Isles Trust	Monroe	58.33		2023-2024	2024-2025
Florida Springs Coastal Greenway	Del RIo	Citrus	160.00		2023-2024	2024-2025
Florida's First Magnitude Springs	Marsella Isabella Drew & Frances K. Drew	Suwannee	631.97		2023-2024	2024-2025
Garcon Ecosystem	Smith, William O.	Santa Rosa	63.40		2023-2024	2024-2025
Gardner Marsh	Bronsons LLP	Osceola	5,957.90		2023-2024	2024-2025
Green Swamp	Osprey Unit, LLC	Polk	762.00		2023-2024	2024-2025
Heartland Wildlife Corridor	Cracker Hammock, LLC	Highlands	616.00		2023-2024	2024-2025
Heartland Wildlife Corridor	Dark Hammock Legacy Ranch, LLC	Highlands	1,976.70		2023-2024	2024-2025
learnand whome control	Dark Hammock Legacy Kanen, LLC	Ingilialius	1,970.70		2023-2024	2024-2023
Heartland Wildlife Corridor	Mid-State Ranch, Inc and Watson John C III + Gena Ann	Highlands	798.93		2023-2024	2024-2025
Ieartland Wildlife Corridor	Rocking Cross Ranch, Inc.	Highlands	227.00		2023-2024	2024-2025
Ieartland Wildlife Corridor	Rocking Cross Ranch, Inc. (Hardee)	Hardee	195.31		2023-2024	2024-2025
Heartland Wildlife Corridor	Skipper Cattle Corp	Highlands	467.60		2023-2024	2024-2025
Iixtown Swamp	Two Crows Ranch LLC	Madison	2,800.00		2023-2024	2024-2025
Iosford Chapman's Rhododendron Protection Zone	Blairwoods Inc	Gadsden	702.00		2023-2024	2024-2025
Kissimmee-St. Johns Connector	Padgett Creek LLC	Okeechobee	646.30		2023-2024	2024-2025
Lissimmee-St. Johns River Connector	Double K Ranch LLC	Okeechobee	385.30		2023-2024	2024-2025
Kissimmee-St. Johns River Connector	TCC Ranch, LLC	Indian River	1,052.90		2023-2024	2024-2025
ake Hatchineha Watershed	Creek Legacy Ranch, LLC	Polk	1,343.00		2023-2024	2024-2025
ake Wales Ridge Ecosystem	Alicia Valazquez	Highlands	1.03		2023-2024	2024-2025
ake Wales Ridge Ecosystem	Antonio Ruiz	Highlands	0.25		2023-2024	2024-2025
ake Wales Ridge Ecosystem	Arthur Clemente	Highlands	0.24		2023-2024	2024-2025
ake Wales Ridge Ecosystem	Boniface B and Mayela D. Louima	Highlands	0.26		2023-2024	2024-2025
ake Wales Ridge Ecosystem	Brian Yacoboni	Highlands	1.10		2023-2024	2024-2025
ake Wales Ridge Ecosystem	Carl F & Patricia P Hagglund	Highlands	0.36		2023-2024	2024-2025
.ake Wales Ridge Ecosystem	Carol Ann Christensen	Highlands	0.26		2023-2024	2024-2025
ake Wales Ridge Ecosystem	Christopher J. and Tonya D. Smith	Highlands	0.59		2023-2024	2024-2025
Lake Wales Ridge Ecosystem	Chun-Chieh Lin	Highlands	0.51		2023-2024	2024-2025

Designet	Dencel (Clearited Dencies of Title	County	<b>A</b>	Purchase Price/	Anticipated Board Approval/Contract Date	Anticipated Closing/ Expenditure Date
Project DSL - Land Acquisition <i>Continued</i>	Parcel/Capital Project Title	County	Acres	Contract Amount	Approval/Contract Date	Expenditure Date
Lake Wales Ridge Ecosystem	David Anderson	Highlands	0.30		2023-2024	2024-2025
Lake Wales Ridge Ecosystem	Day Investment and Consulting LLC	Highlands	0.51		2023-2024	2024-2025
Lake Wales Ridge Ecosystem	Eckle and Hattie Southard	Highlands	0.52		2023-2024	2024-2025
Lake Wales Ridge Ecosystem	Ermelindo d Calderon and Rafael Diaz Calderon	Highlands	0.34		2023-2024	2024-2025
Lake Wales Ridge Ecosystem	Jack L Coykendall	Highlands	0.26		2023-2024	2024-2025
Lake Wales Ridge Ecosystem	JK Stuart Properties LLC	Polk	12.50		2023-2024	2024-2025
Lake Wales Ridge Ecosystem	Julio Cesar Biaggi Lugo	Highlands	0.23		2023-2024	2024-2025
Lake Wales Ridge Ecosystem	Larry M & Carole J Ernst Trs	Highlands	0.25		2023-2024	2024-2025
Lake Wales Ridge Ecosystem	Michael H. Hitt	Highlands	0.26		2023-2024	2024-2025
Lake wales Ridge Ecosystem	Michael H. Hitt	rigilialids	0.26		2023-2024	2024-2025
Lake Wales Ridge Ecosystem	Miguel F. Acum Escobedo and Maria C. Rodriguez Quinones	Highlands			2023-2024	2024-2025
Lake Wales Ridge Ecosystem	Odessa Shaw	Highlands	0.27		2023-2024	2024-2025
Lake Wales Ridge Ecosystem	Patricia K. Fox, William J. Fox, Jr, and John J. Fox	Highlands	0.23		2023-2024	2024-2025
Lake Wales Ridge Ecosystem	Ridgeland Ag Corp	Highlands	1,615.00		2023-2024	2024-2025
Lake Wales Ridge Ecosystem	Rosemary Quick	Highlands	0.23		2023-2024	2024-2025
Lake Wales Ridge Ecosystem	Stacy K Jones	Highlands	1.06		2023-2024	2024-2025
Lake Wales Ridge Ecosystem	Stuart L. and Lois M. Burgess	Highlands	0.26		2023-2024	2024-2025
Lake Wales Ridge Ecosystem	Victor Fernandez	Highlands	0.51		2023-2024	2024-2025
Lake Wales Ridge Ecosystem	W B & Delilah B Hampton	Highlands	1.06		2023-2024	2024-2025
Lake Wales Ridge Ecosystem	Zaida Valle Rodriguez	Highlands	0.26		2023-2024	2024-2025
Lower Suwannee River and Gulf Watershed	Janet J. Scott	Levy	90.50		2023-2024	2024-2025
Middle Chipola River	Fred M Webb Sr Trustee	Bay	76.00		2023-2024	2024-2025
1	Richard L Hinson III, James Randall Hinson & Mark Edward	,				
Middle Chipola River	HInson	Jackson	49.41		2023-2024	2024-2025
Myakka Ranchlands	Peter Adkins Geraci	Manatee	976.50		2023-2024	2024-2025
Myakka Ranchlands	Quail Creek Farms, Inc	Hardee	2,699.48		2023-2024	2024-2025
Non-Project Acquisition	Edward Yarborough Ranches	Seminole	1,361.00		2023-2024	2024-2025
North Waccasassa Flats	Carroll, Robert R & Lori T	Gilchrist	538.30		2023-2024	2024-2025
Peace River Refuge	D D Geraci Trust & Charles King Trust	DeSoto	716.30		2023-2024	2024-2025
Perdido Pitcher Plant Prairie	Sue Anne Spychala	Escambia	6.80		2023-2024	2024-2025
Red Hills Conservation	Foshalee Slough LLC	Leon	956.00		2023-2024	2024-2025
Strategic Managed Area Lands List	Boca Pass Partners LLC	Lee	0.29		2023-2024	2024-2025
Strategic Managed Area Lands List	Dehryl R. McCall Jr.	Santa Rosa	40.00		2023-2024	2024-2025
Strategic Managed Area Lands List	Israel Jeremy Batson, Helene Symons	Brevard	7.25		2023-2024	2024-2025
Strategic Managed Area Lands List	The Land Trust of Dade County Inc	Miami-Dade	0.19		2023-2024	2024-2025
Taylor Sweetwater Creek	Secret Promise, Ltd	Taylor	3,313.00		2023-2024	2024-2025
Wolfe Creek State Forest	Bob & Sherry Pridgen & Jennifer Raye Henry	Santa Rosa	101.70		2023-2024	2024-2025

Grand Total 58,600.01 \$ 218,624,207.00

### DEPARTMENT OF ENVIRONMENTAL PROTECTION Division of State Lands - Babcock Ranch







Expenditure Type	Acres Acquired	
Fee Acquisitions	67,618.81	
Conservation Easements		
TOTAL	67,618.81	ł

TOTAL APPROPRIATED	
FUNDS EXPENDED	\$ 309,404,572.05

\*A total of 73,541.51 acres were acquired to preserve the Babcock Ranch. (67,921.15 acres in Charlotte County and 5,620.36 acres in Lee County)

The Department of Environmental Protection acquired 67,618.81 acres with funds appropriated in Florida Forever specifically for the acquisition of Babcock Ranch.

An additional 302.34 acres were acquired as a donation. Lee County acquired the remaining 5,620.36 acres with County funds.

For more details of this purchase, please see the contract for sale and purchase.

\* In accordance with F.S. 259.105 (3)



DEPARTMENT OF ENVIRONMENTAL PROTECTION Division of State Lands - Harbor Branch

Florida Forever Expenditure Acres



Expenditure Type	Acres Acquired	
Fee Acquisitions	135.77	
Conservation Easements		
TOTAL	135.77	*

TOTAL APPROPRIATED	
FUNDS EXPENDED	\$ 18,000,000.00

\*This was a two part acquisition, as follows:

The Department of Environmental Protection acquired 135.77 acres with funds appropriated in Florida Forever specifically for the acquisition of Harbor Branch.

The Florida Communities Trust acquired 247.82 acres with funds from the DCA-FCT Florida Forever appropriation. In addition, St. Lucie County contributed \$1,514,474 to the FCT towards this acquisition.

There is one warranty deed to the Board of Trustees of the Internal Improvement Trust Fund for both of these acquisitions.

For more details of this purchase, please see the contract for sale and purchase.

\* In accordance with F.S. 259.105 (3)



### DEPARTMENT OF ENVIRONMENTAL PROTECTION Division of State Lands Florida Communities Trust *Florida Forever* Expenditure Acres



Expenditure Type	Acres Acquired		
Fee Acquisitions	50,621.36		
Conservation Easements	88.70		
TOTAL	50,710.06		

\* In accordance with F.S. 259.105 (3)

### DEPARTMENT OF ENVIRONMENTAL PROTECTION Division of State Lands Florida Communities Trust



FLORIDA FOREVER

### Florida Forever Approved Commitments

Project	Parcel/Capital Project Title			Acres	Purchase Price/ Contract Amount		Anticipated Board Approval/Contract Date	Anticipated Closing/ Expenditure Date
Gladys Douglas Hackworth Property Acquisition	20-004-FF21	Pinellas County and the Dunedin	City of	44.00	\$	2,400,000.00	March 17, 2022	February 17, 2024
			Sub-Total	44.00	\$	2,400,000.00		
Oak Trails Park Expansion	18-009-FF19	City of Coconut Creek		15.00	\$	1,135,649.10	March 17, 2022	March 17, 2024
			Sub-Total	15.00	\$	1,135,649.10		
36 Acre Park	20-005-FF21	City of Parkland		24.38	\$	1,500,000.00	April 27, 2022	April 27, 2024
			Sub-Total	24.38	\$	1,500,000.00		
Jumping Gully Preserve Phase II	20-001-FF21	Pasco County		318.00	\$	1,032,180.00	May 2, 2022	May 2, 2024
			Sub-Total	318.00	\$	1,032,180.00		
Salty's Bayside	18-016-FF19	City of Marathon		1.25	\$	1,488,000.00	January 31, 2023	June 30, 2024
Fairlawn Acquisition	18-012-FF19	City of Miami		0.79	\$	306,248.70	January 31, 2023	June 30, 2024
			Sub-Total	2.04	\$	1,794,248.70		
Buffer Land Acquisition	20-008-FF21	Town of Cutler Bay		8.44	\$	856,570.00	January 11, 2023	July 11, 2024
Isle of Palms Park	18-013-FF19	City of Treasure Island		0.25	\$	286,024.20	January 6, 2023	July 5, 2024
			Sub-Total	8.69	\$	1,142,594.20		
Quay's Bayside	18-014-FF19	City of Marathon		1.95	\$	844,800.00	February 1, 2023	August 1, 2024
			Sub-Total	1.95	\$	844,800.00		
			Grand Total	414.06	\$	9,849,472.00		



			Purchase Price/	Anticipated Board	Anticipated Closing/	
Project	Parcel/Capital Project Title	Acres	<b>Contract Amount</b>	<b>Approval/Contract Date</b>	Expenditure Date	
NO ANTICIPATED PROJECTS AT THIS TIME						

Pursuant to Section 259.041, Florida Statutes appraisal reports are confidential & exempt from Section 119.07(1), Florida Statutes.



## DEPARTMENT OF ENVIRONMENTAL PROTECTION Division of State Lands Florida Communities Trust STAN MAYFIELD WORKING WATERFRONTS *Florida Forever* Expenditure Acres



Expenditure Type	Acres Acquired
Fee Acquisitions	8.18
Conservation Easements	
TOTAL	8.18

\* In accordance with F.S. 259.105 (3)

Fee Acquisitions = Acquisition of full fee land and associated expenditures in order to close the land (ie: appraisals, surveys, title commitments, closing costs and other related acquisition costs)

## DEPARTMENT OF ENVIRONMENTAL PROTECTION Division of State Lands Florida Communities Trust STAN MAYFIELD WORKING WATERFRONTS

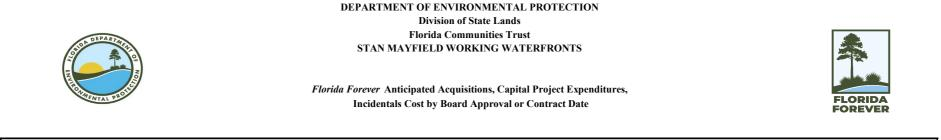




Florida Forever Approved Commitments

				Pu	irchase Price/	Anticipated Board	Anticipated Closing/
Project		Parcel/Capital Project Title	Acres	Сог	ntract Amount	Approval/Contract Date	Expenditure Date
Blue Crab Cove, Phase Two	22-001-WW23	Brevard County	0.96	\$	1,402,000.00	June 7, 2023	September 30, 2024

Grand Total 0.96 \$ 1,402,000.00



			<b>Purchase Price</b> /	Anticipated Board	Anticipated Closing/	
Project	Parcel/Capital Project Title	Acres	<b>Contract Amount</b>	<b>Approval/Contract Date</b>	Expenditure Date	
NO ANTICIPATED PROJECTS AT THIS TIME						



# DEPARTMENT OF ENVIRONMENTAL PROTECTION

**Division of Recreation & Parks** 

Florida Forever Expenditure Acres



Expenditure Type	Acres Acquired
Fee Acquisitions	7,787.55
Conservation Easements	-
TOTAL	7,787.55

TOTAL APPROPRIATED	
FUNDS EXPENDED	\$ 40,722,571.77

\* In accordance with F.S. 259.105 (3)

Fee Acquisitions = Acquisition of full fee land and associated expenditures in order to close the land (ie: appraisals, surveys, title commitments, closing costs and other related acquisition costs)

Conservation Easements = Acquisition by Conservation Easements and associated expenditures in order to close the easement (ie: appraisals, surveys, title commitments, closing costs and other related acquisition costs)

Capital Improvements = Expenditures and associated cost for Capital Improvements (ie: Stormwater Improvements, Restoration Projects, etc.)

#### DEPARTMENT OF ENVIRONMENTAL PROTECTION FRDAP



#### Florida Forever Expenditure Acres



Expenditure Type	Acres Acquired
Fee Acquisitions	
Conservation Easements	
TOTAL	

\* In accordance with F.S. 259.105 (3)

# DEPARTMENT OF ENVIRONMENTAL PROTECTION FRDAP



## Florida Forever Approved Commitments



					Anticipated Board	Anticipated Classical
Project	Densel/Classifiel Density of Title	County	A	Purchase Price/	Anticipated Board Approval/Contract Date	Anticipated Closing/ Expenditure Date
	Parcel/Capital Project Title	, ,	Acres	Contract Amount		
City of Blountstown Village of North Palm Beach	Downtown Park Improvements - Phase I Osborne Park	Calhoun Palm Beach	\$		September 30, 2021 July 1, 2021	June 30, 2024 June 30, 2024
		Palm Beach	<u> </u>	,	October 29, 2021	,
Indian Trail Improvement District	Temple Park Candyland Park Phase III	Seminole	<u> </u>	2 0,00000	,	June 30, 2024 June 30, 2024
City of Longwood	5		<u> </u>	,	September 17, 2021	
City of Kissimmee	Oak Street Park	Osceola	\$ \$	,	October 29, 2021	June 30, 2024
Calhoun County	Kinard Recreation Park Improvements	Calhoun	+	2 0,00000	October 11, 2021	June 30, 2024
Town of Astatula	Joe Swaffar Park Phase III	Lake	\$		October 29, 2021	June 30, 2024
City of Vernon	Sportsplex Park Phase III	Washington	\$	,	July 1, 2021	June 30, 2024
Town of Penney Farms	Town of Penney Farms Playground Park Renovation	Clay	\$	.,	July 1, 2021	June 30, 2024
Gulf County	St. Joseph Bay Golf Club	Gulf	\$	,	July 1, 2021	June 30, 2024
City of St. Cloud	O.P. Johnson Park	Osceola	\$	,	September 16, 2021	June 30, 2024
City of Oviedo	River Woods Park	Seminole	\$		October 29, 2021	June 30, 2024
City of Miramar	Lakeshore Park	Broward	\$		October 29, 2021	June 30, 2024
City Port St. Joe	Forest Park South	Gulf	\$	):	July 1, 2021	June 30, 2024
City of Gretna	Helen Franks Community Center Enhancements	Gadsden	\$	20,0000	July 1, 2021	June 30, 2024
City of Midway	Eugene Lamb Park Improvements	Gadsden	\$	50,000.00	July 1, 2021	June 30, 2024
City of Port St. Joe	Washington Complex	Gulf	\$	50,000.00	July 1, 2021	June 30, 2024
Town of Havana	Havana Community Park Improvements	Gadsden	\$	50,000.00	July 1, 2021	June 30, 2024
Village of North Palm Beach	Community Center Park	Palm Beach	\$	50,000.00	September 22, 2021	June 30, 2024
Liberty County	Hosford Park Improvements	Liberty	\$	50,000.00	July 1, 2021	June 30, 2024
City of Cooper City	Bill Lips Park	Broward	\$	50,000.00	November 17, 2021	June 30, 2024
Putnam County	East Palatka Community Park Redevelopment	Putnam	\$	50,000.00	July 1, 2021	June 30, 2024
City of Riviera Beach	Goodmark Park	Palm Beach	\$	50,000.00	November 17, 2021	June 30, 2024
City of Mount Dora	Forest School Park	Lake	\$	50,000.00	July 1, 2021	June 30, 2024
Baker County	King Ruise Park Improvements	Baker	\$	48,600.00	July 1, 2021	June 30, 2024
City of Mexico Beach	Under the Palms Park Improvements	Bay	\$	50,000.00	July 1, 2021	June 30, 2024
City of Longwood	Smallworld Park	Seminole	\$	50,000.00	September 17, 2021	June 30, 2024
City of Clewiston	Trinidad Park Play Structure (Phase III)	Hendry	\$	50,000.00	July 1, 2021	June 30, 2024
Village of Key Biscayne	Hampton Park	Miami-Dade	\$	50,000.00	November 22, 2021	June 30, 2024
City of Largo	Whitesell Complex Improvements	Pinellas	\$	50,000.00	October 29, 2021	June 30, 2024
Gulf County	White City Park	Gulf	\$	50,000.00	July 1, 2021	June 30, 2024
Jefferson County	Jefferson County Horse Arena Improvements	Jefferson	\$	50,000.00	July 1, 2021	June 30, 2024
City of Riviera Beach	Monroe Heights Park	Palm Beach	\$	50,000.00	November 17, 2021	June 30, 2024
City of Winter Haven	Lake Connie Recreation Elements	Polk	\$	200,000.00	November 8, 2022	June 30, 2025
City of Winter Haven	South Lake Howard Trail Nature Park Expansion	Polk	\$	200,000.00	November 10, 2022	June 30, 2025
Palm Beach County	Bert Winters Park Redevelopment Project	Palm Beach	\$	200,000.00	September 8, 2022	June 30, 2025
City of Wilton Manors	Hagen Park Improvements	Broward	\$		November 10, 2022	June 30, 2025
City of Coral Gables	Blue Road Neighborhood Park	Miami-Dade	\$	200,000.00	October 5, 2022	June 30, 2025
City of Miramar	Huntington Park South	Broward	\$	200,000.00	October 28, 2022	June 30, 2025
City of Parkland	Liberty Park Improvements	Broward	\$		September 14, 2022	June 30, 2025
City of Marianna	Jennings Field Park	Jackson	\$	,	October 28, 2022	June 30, 2025
City of Orlando	Lake Fairview Park Renovation	Orange		200,000.00	October 28, 2022	June 30, 2025
City of Offando	Earc I all flow I air Reilovation	Orange	¢	200,000.00	0010001 20, 2022	June 50, 2025

## DEPARTMENT OF ENVIRONMENTAL PROTECTION FRDAP Florida Forever Approved Commitments Continued

	Approved Commitments Contin		urchase Price/	Anticipated Board	Anticipated Closing/
Parcel/Capital Project Title	County A			Approval/Contract Date	Expenditure Date
	Liberty	\$	200,000.00	September 6, 2022	June 30, 2025
Pine Island Park	Broward	\$	200,000.00	September 21, 2022	June 30, 2025
Toledo & Alava Neighborhood Park	Miami-Dade	\$	200,000.00	October 5, 2022	June 30, 2025
Stan Goldman Memorial Park	Broward	\$	200,000.00	October 16, 2022	June 30, 2025
Founders Park	Miami-Dade	\$	200,000.00	August 30, 2022	June 30, 2025
Wheel Park Phase 1	Seminole	\$	200,000.00	Septemer 26, 2022	June 30, 2025
Forest Park Improvements	Alachua	\$	200,000.00	September 12, 2022	June 30, 2025
Beach View Park Improvements	Miami-Dade	\$	200,000.00	September 12, 2022	June 30, 2025
Mullikin Park	Broward	\$	200,000.00	August 30, 2022	June 30, 2025
Central Park Phase II	Polk	\$	200,000.00	Septemer 14, 2022	June 30, 2025
Veterans Memorial Park Playground	Pasco	\$	182,400.00	December 28, 2022	June 30, 2025
Cattlemen's Square	Okeechobee	\$	200,000.00	Septemer 1, 2022	June 30, 2025
Myers & Wiley Field Renovations	Polk	\$	162,107.50	October 24, 2022	June 30, 2025
Palmetto Bay Park Improvements Phase I	Miami-Dade	\$	200,000.00	September 22, 2022	June 30, 2025
Lake Crago Park	Polk	\$	200,000.00	September 26, 2022	June 30, 2025
Lake Meade	Lee	\$	200,000.00	September 15, 2022	June 30, 2025
Willie Webb Park	Broward	\$	112,500.00	September 21, 2022	June 30, 2025
Desoto Recreation Complex Improvements	Brevard	\$	112,500.00		June 30, 2025
Lake Betty	Charlotte	\$	200,000.00	A	June 30, 2025
	Franklin			/	June 30, 2025
Miami Beach Skate Park	Miami-Dade	\$		<b>U</b>	June 30, 2025
Rob Bradley Conservation Park	Clav	\$			June 30, 2025
Memorial Trailhead Park	Highlands	\$	,		June 30, 2025
SGI Playground Improvements at Lighthouse Park	Franklin	\$		<b>1</b> · · ·	June 30, 2025
			,		June 30, 2025
*	Hernando	\$		0	June 30, 2025
5	Miami-Dade	\$		· · · · · · · · · · · · · · · · · · ·	June 30, 2025
5	Highlands	S		1 .	June 30, 2025
	Monroe	\$			June 30, 2025
1	Broward	S			June 30, 2025
-	Broward		,		June 30, 2025
	Pinellas			,	June 30, 2025
			,	<b>U</b>	June 30, 2025
			· · · · · · · · · · · · · · · · · · ·	1 .	June 30, 2025
					June 30, 2025
				0 ,	June 30, 2025
				· · ·	June 30, 2025
5					June 30, 2025
					June 30, 2025
		÷	,	6 /	June 30, 2025
		÷		<b>U</b>	June 30, 2025
		•			June 30, 2025
					June 30, 2025
				<b>U</b>	June 30, 2025
					June 30, 2025
					June 30, 2025
1				0	June 30, 2025
					June 30, 2025
		\$	50,000.00	September 26, 2022	June 30, 2025
Staimford Park	Palm Beach	N		September 76 7077	lune su $/0/5$
	Toledo & Alava Neighborhood Park         Stan Goldman Memorial Park         Founders Park         Wheel Park Phase 1         Forest Park Improvements         Beach View Park Improvements         Mullikin Park         Central Park Phase II         Veterans Memorial Park Playground         Cattlemen's Square         Myers & Wiley Field Renovations         Palmetto Bay Park Improvements Phase I         Lake Crago Park         Lake Meade         Willie Webb Park         Desoto Recreation Complex Improvements         Lake Betty         Vrooman Park Improvements         Miami Beach Skate Park         Rob Bradley Conservation Park         Memorial Trailhead Park         SGI Playground Improvements at Lighthouse Park         Donner Park Improvements         TVP Picnic Facilities Restroom Renovation Project         Washington Park         Main Recreation Center Playground         Green Turtle Hammock Improvements         Weston Regoional Park         Gator Run Park         John Taylor Park Inclusive Playground Equipment         Community Park Lickleball Court Project         Sports & Recreation Complex Improvements         Mirasol Boardwalk <td< td=""><td>Verteran Park Expansion ImprovementsLibertyPine Island ParkBrowardToledo, &amp; Alava Neighborhood ParkMiami-DadeStan Goldman Memorial ParkBrowardFounders ParkMiami-DadeWheel Park Phase 1SeminoleForest Park ImprovementsAlachuaBeach View Park ImprovementsMiami-DadeMullikin ParkBrowardCentral Park Phase IIPolkVeterans Memorial Park PlaygroundPascoCattlemer S SquareOkcechobeeMyers &amp; Wiley Field RenovationsPolkPalmetto Bay Park Improvements Phase IMiami-DadeMilikin ParkBrowardDestor Recreation Complex ImprovementsBrewardLake Crago ParkPolkLake Crago ParkPolkLake Crago ParkCharlotteVrooman Park ImprovementsBrewardLake BettyCharlotteVrooman Park ImprovementsBrewardLake BettyCharlotteVrooman Park Improvements at Lighthouse ParkFranklinMemorial Trailhead ParkBrowardSGI Playground ImprovementsDuvalTVP Pinei Facilities Restroom Renovation ProjectHernandoWashington ParkBrowardJohn Taylor Park InprovementsMonroeWeston Regoional ParkBrowardGreen Turtle Hammock ImprovementsMonroeWeston Regoional ParkBrowardJohn Taylor Park Inclusive Playground EquipmentPinellasCommunity Park Klebell Court ProjectPalm BeachSports</td><td>Parcel/Capital Project TitleCountyArtesConVerteran Park Expansion ImprovementsLiberty\$Totedo &amp; Alava Neighborhood ParkMiami-Dade\$Stan Goldman Memorial ParkBroward\$Founders ParkMiami-Dade\$Portest Park ImprovementsAlachua\$Beach View Park ImprovementsMiami-Dade\$Beach View Park ImprovementsMiami-Dade\$Central Park Phase IPolk\$Central Park Phase IIPolk\$Central Park Phase IIPolk\$Central Park Phase IIPolk\$Cattlement's SquareOccechobee\$Myers &amp; Wiley Field RenovationsPolk\$Palametto Bay Park Improvements Phase IMiami-Dade\$Lake Crago ParkPolk\$\$Lake Crago ParkPolk\$\$Desoto Recreation Complex ImprovementsBroward\$Lake MeadeLee\$\$Vitiew Hob ParkCharlotte\$\$Monorial Trailhead ParkMiami-Dade\$\$Monorial Trailhead ParkFranklin\$\$Momorial Cattel ParkReoward\$\$Maini Bach State ParkMiami-Dade\$\$Monorial Trailhead ParkFranklin\$\$Miami Dade Conservation ParkFranklin\$\$Maini Bach State ParkMiami-Dade\$\$Main Recreation Center PlaygroundHighlands\$</td><td>Vertern Park Expansion ImprovementsLiberty\$200,000.00Pine Island ParkBroward\$200,000.00Stan Goldman Memorial ParkBroward\$200,000.00Stan Goldman Memorial ParkBroward\$200,000.00Wheel Park ParkMiami-Dade\$200,000.00Beck ParkSeminole\$200,000.00Beck ParkMiami-Dade\$200,000.00Beck View Park ImprovementsAlachun\$200,000.00Beach View Park ImprovementsAlachun\$200,000.00Central Park Plase IIPolk\$200,000.00Central Park Plase IIPolk\$200,000.00Vertarns Memorial Park PlaygroundPasco\$182,400.00Cattlements SquareOkecehobee\$200,000.00Myrs &amp; Wiley Field RenovationsPolk\$162,000.00Myrs &amp; Wiley Field RenovationsPolk\$200,000.00Lake Cargo ParkPolk\$200,000.00Lake Cargo ParkPolk\$200,000.00Vities Web ParkBroward\$2112,500.00Lake ReadeLee\$200,000.00Vities Web ParkBroward\$200,000.00Vities Web ParkBroward\$200,000.00Vities Web ParkBroward\$200,000.00Vities Web ParkBroward\$200,000.00Miami-Dade\$200,000.00\$Miami-Dade\$200,000.00\$S</td><td>Parcel Capital Project Title         County         Avers         Countres Anoman         Approval Contract Data           Verteam Park Krayanson Ingovernents         Likery         \$         200,000.00         September 21, 2022           Price Island Park         Broward         \$         200,000.00         October 16, 2022           Start Coldman Memorial Park         Horward         \$         200,000.00         August 30, 2022           Weed Park Pane 1         Servinole         \$         200,000.00         August 30, 2022           Weed Park Pane 1         Norminole         \$         200,000.00         September 12, 2022           Perst Park Improvements         Malani-Dade         \$         200,000.00         September 12, 2022           Multikin Park         Hroward         \$         200,000.00         September 12, 2022           Central Park Pane 1         Polk         \$         200,000.00         August 30, 2022           Centramerik Square         Okceshobre         \$         200,000.00         August 30, 2022           Centramerik Square         Okceshobre         \$         200,000.00         August 30, 2022           Centramerik Square         Okceshobre         \$         200,000.00         September 22, 2022           Cantremerik Square</td></td<>	Verteran Park Expansion ImprovementsLibertyPine Island ParkBrowardToledo, & Alava Neighborhood ParkMiami-DadeStan Goldman Memorial ParkBrowardFounders ParkMiami-DadeWheel Park Phase 1SeminoleForest Park ImprovementsAlachuaBeach View Park ImprovementsMiami-DadeMullikin ParkBrowardCentral Park Phase IIPolkVeterans Memorial Park PlaygroundPascoCattlemer S SquareOkcechobeeMyers & Wiley Field RenovationsPolkPalmetto Bay Park Improvements Phase IMiami-DadeMilikin ParkBrowardDestor Recreation Complex ImprovementsBrewardLake Crago ParkPolkLake Crago ParkPolkLake Crago ParkCharlotteVrooman Park ImprovementsBrewardLake BettyCharlotteVrooman Park ImprovementsBrewardLake BettyCharlotteVrooman Park Improvements at Lighthouse ParkFranklinMemorial Trailhead ParkBrowardSGI Playground ImprovementsDuvalTVP Pinei Facilities Restroom Renovation ProjectHernandoWashington ParkBrowardJohn Taylor Park InprovementsMonroeWeston Regoional ParkBrowardGreen Turtle Hammock ImprovementsMonroeWeston Regoional ParkBrowardJohn Taylor Park Inclusive Playground EquipmentPinellasCommunity Park Klebell Court ProjectPalm BeachSports	Parcel/Capital Project TitleCountyArtesConVerteran Park Expansion ImprovementsLiberty\$Totedo & Alava Neighborhood ParkMiami-Dade\$Stan Goldman Memorial ParkBroward\$Founders ParkMiami-Dade\$Portest Park ImprovementsAlachua\$Beach View Park ImprovementsMiami-Dade\$Beach View Park ImprovementsMiami-Dade\$Central Park Phase IPolk\$Central Park Phase IIPolk\$Central Park Phase IIPolk\$Central Park Phase IIPolk\$Cattlement's SquareOccechobee\$Myers & Wiley Field RenovationsPolk\$Palametto Bay Park Improvements Phase IMiami-Dade\$Lake Crago ParkPolk\$\$Lake Crago ParkPolk\$\$Desoto Recreation Complex ImprovementsBroward\$Lake MeadeLee\$\$Vitiew Hob ParkCharlotte\$\$Monorial Trailhead ParkMiami-Dade\$\$Monorial Trailhead ParkFranklin\$\$Momorial Cattel ParkReoward\$\$Maini Bach State ParkMiami-Dade\$\$Monorial Trailhead ParkFranklin\$\$Miami Dade Conservation ParkFranklin\$\$Maini Bach State ParkMiami-Dade\$\$Main Recreation Center PlaygroundHighlands\$	Vertern Park Expansion ImprovementsLiberty\$200,000.00Pine Island ParkBroward\$200,000.00Stan Goldman Memorial ParkBroward\$200,000.00Stan Goldman Memorial ParkBroward\$200,000.00Wheel Park ParkMiami-Dade\$200,000.00Beck ParkSeminole\$200,000.00Beck ParkMiami-Dade\$200,000.00Beck View Park ImprovementsAlachun\$200,000.00Beach View Park ImprovementsAlachun\$200,000.00Central Park Plase IIPolk\$200,000.00Central Park Plase IIPolk\$200,000.00Vertarns Memorial Park PlaygroundPasco\$182,400.00Cattlements SquareOkecehobee\$200,000.00Myrs & Wiley Field RenovationsPolk\$162,000.00Myrs & Wiley Field RenovationsPolk\$200,000.00Lake Cargo ParkPolk\$200,000.00Lake Cargo ParkPolk\$200,000.00Vities Web ParkBroward\$2112,500.00Lake ReadeLee\$200,000.00Vities Web ParkBroward\$200,000.00Vities Web ParkBroward\$200,000.00Vities Web ParkBroward\$200,000.00Vities Web ParkBroward\$200,000.00Miami-Dade\$200,000.00\$Miami-Dade\$200,000.00\$S	Parcel Capital Project Title         County         Avers         Countres Anoman         Approval Contract Data           Verteam Park Krayanson Ingovernents         Likery         \$         200,000.00         September 21, 2022           Price Island Park         Broward         \$         200,000.00         October 16, 2022           Start Coldman Memorial Park         Horward         \$         200,000.00         August 30, 2022           Weed Park Pane 1         Servinole         \$         200,000.00         August 30, 2022           Weed Park Pane 1         Norminole         \$         200,000.00         September 12, 2022           Perst Park Improvements         Malani-Dade         \$         200,000.00         September 12, 2022           Multikin Park         Hroward         \$         200,000.00         September 12, 2022           Central Park Pane 1         Polk         \$         200,000.00         August 30, 2022           Centramerik Square         Okceshobre         \$         200,000.00         August 30, 2022           Centramerik Square         Okceshobre         \$         200,000.00         August 30, 2022           Centramerik Square         Okceshobre         \$         200,000.00         September 22, 2022           Cantremerik Square

## DEPARTMENT OF ENVIRONMENTAL PROTECTION FRDAP Florida Forever Approved Commitments Continued

		opproved Commitments Co			Anticipated Board	Anticipated Closing/
Project	Parcel/Capital Project Title	County	Acres	Purchase Price/ Contract Amount	Approval/Contract Date	Expenditure Date
City of Opa-Locka	Ingram Park	Broward	S S		September 28, 2022	June 30, 2025
Okeechobee County	Agri-Civic Center	Okeechobee	\$		October 21, 2022	June 30, 2025
City of Tamarac	GBJ Dog Park	Broward	\$	20,000.00	October 21, 2022	June 30, 2025
City of Maitland	Hill Recreation Park Improvements	Orange	پ ۲	50,000.00	October 4, 2022	June 30, 2025
City of Mulberry	Centennial Park (West Area)	Polk	\$		September 28, 2022	June 30, 2025
City of Okeechobee	Centennial Park	Okeechobee	\$	50,000.00	Septemer 28, 2022	June 30, 2025
Village Palm Springs	Village Center	Palm Beach	\$		September 8, 2022	June 30, 2025
City of Melbourne	Riverview Park Playground Improvements	Brevard	پ ۲	50,000.00	September 9, 2022	June 30, 2025
City of Melbourne	Magnolia Manor Park Playground Improvements	Brevard	\$	50,000.00	September 9, 2022	June 30, 2025
City of Homestead	JD Redd Park	Miami-Dade	\$		November 4, 2022	June 30, 2025
City of Homestead	Mistretta Park	Miami-Dade	\$	,	November 4, 2022	June 30, 2025
Northern Palm Beach County	Abacoa II - Preserve Structures	Palm Beach	\$	20,000.00	August 26, 2022	June 30, 2025
Town of Bay Harbor Islands	92nd Street Park	Miami-Dade	\$	20,000.000	September 22, 2022	June 30, 2025
City of Key Colony Beach	8th Street Park	Monroe	\$	,	August 16, 2022	June 30, 2025
City of South Miami	Vice Mayor Robert C. Welsh Jr. Playground	Miami-Dade	\$		September 15, 2022	June 30, 2025
City of Starke	Thomas Street Park Improvements	Bradford	\$		September 15, 2022	June 30, 2025
City of Oakland Park	Wimberly Field	Broward	\$	2 0 ,0 0 0 0 0	September 6, 2022	June 30, 2025
City of Seminole	Tennis Club Park	Pinellas	\$	50,000.00	September 2, 2022	June 30, 2025
City of Starke	Edwards Road Park	Bradford	\$	50,000.00	Septemer 15, 2022	June 30, 2025
City of Aventura	Peace Park	Miami-Dade	\$	,	August 26, 2022	June 30, 2025
City of Cooper City	Community Center Tot Lot	Broward	\$		Septemer 30, 2022	June 30, 2025
City of Newberry	Jimmy Durden Park Baseball Field Renovations	Alachua	\$		August 29, 2022	June 30, 2025
Hendry County	Bo Pelham Pavilion and Park Improvements	Hendry	\$	50,000.00	September 19, 2022	June 30, 2025
City of Lauderdale Lakes	Northgate Park	Broward	\$		December 15, 2023	June 30, 2026
City of Wildwood	Martin Luther King Jr. Park	Sumter	\$	· · · · · · · · · · · · · · · · · · ·	December 15, 2023	June 30, 2026
City of Lake Wales	Northwest Neighborhood Sports Complex Improvements	Polk	\$		January 19, 2024	June 30, 2026
City of Green Cove Spings	Augusta Savage Friendship Park, Phase I	Clay	\$	,	December 15, 2023	June 30, 2026
City of Key Colony Beach	1 st Street Park	Monroe	\$	50,000.00	January 19, 2024	June 30, 2026
City of Margate	Coral Gate Park	Broward	\$	50,000.00	December 15, 2023	June 30, 2026
City of Margate	Firefighters Park	Broward	\$	50,000.00	December 15, 2023	June 30, 2026
Town of Cross City	Wheeler Park Improvements, Phase I	Dixie	\$	,	January 19, 2024	June 30, 2026

Grand Total \$ 12,630,066.50

# DEPARTMENT OF ENVIRONMENTAL PROTECTION FRDAP



*Florida Forever* Anticipated Acquisitions, Capital Project Expenditures, Incidentals Cost by Board Approval or Contract Date



Project	Parcel/Capital Project Title	County	Acres	Purchase Price/ Contract Amount	Anticipated Board Approval/Contract Date	Anticipated Closing/ Expenditure Date
NO ANTICIPATED PROJECTS AT THIS TIME						



#### DEPARTMENT OF ENVIRONMENTAL PROTECTION Office of Greenways & Trails



Florida Forever Expenditure Acres

Expenditure Type	Acres Acquired
Fee Acquisitions	2,573.32
Conservation Easements	-
TOTAL	2,573.32

TOTAL APPROPRIATED	
FUNDS EXPENDED	\$ 40,725,000.00

\* In accordance with F.S. 259.105 (3)

Fee Acquisitions = Acquisition of full fee land and associated expenditures in order to close the land (ie: appraisals, surveys, title commitments, closing costs and other related acquisition costs)

Conservation Easements = Acquisition by Conservation Easements and associated expenditures in order to close the easement (ie: appraisals, surveys, title commitments, closing costs and other related acquisition costs)

Capital Improvements = Expenditures and associated cost for Capital Improvements (ie: Stormwater Improvements, Restoration Projects, etc.)



#### DEPARTMENT OF ENVIRONMENTAL PROTECTION Office of Water Policy

Florida Forever Expenditure Acres



TOTAL APPROPRIATEDFUNDS EXPENDED\$ 20,000,000.00

Please Note - acres acquired are shown on SFWMD Expenditure Acres Report

\* In accordance with F.S. 259.105 (3)

## FISH & WILDLIFE CONSERVATION COMMISSION



Florida Forever Expenditure Acres



Expenditure Type	Acres	Acquired
Fee Acquisitions		13,324.86
Conservation Easements		-
TOTAL		13,324.86

TOTAL APPROPRIATED	
FUNDS EXPENDED	\$ 41,122,275.00

\* In accordance with F.S. 259.105 (3)

## DEPARTMENT OF AGRICULTURE & CONSUMER SERVICES Florida Forest Service





Florida Forever Expenditure Acres

Expenditure Type	Acres Acquired
Fee Acquisitions	18,549.12
Conservation Easements	1,377.66
TOTAL	19,926.78

\* In accordance with F.S. 259.105 (3)

Fee Acquisitions = Acquisition of full fee land and associated expenditures in order to close the land (ie: appraisals, surveys, title commitments, closing costs and other related acquisition costs)



## DEPARTMENT OF AGRICULTURE & CONSUMER SERVICES Florida Forest Service





# Florida Forever Anticipated Acquisitions, Capital Project Expenditures, Incidentals Cost by Board Approval or Contract Date

Project	Parcel/Capital Project Title	County	Acres	 hase Price/ act Amount	Anticipated Board Approval/Contract Date	Anticipated Closing/ Expenditure Date
Blackwater River State Forest	Peaden G Dwight & Patricia A	Santa Rosa	40.00		2023-2024	2023-2024
		Grand Total	40.00	\$ 48,000.00		

Pursuant to Section 259.041, Florida Statutes appraisal reports are confidential & exempt from Section 119.07(1), Florida Statutes.

## DEPARTMENT OF AGRICULTURE & CONSUMER SERVICES Florida Forest Service RURAL AND FAMILY LANDS PROTECTION PROGRAM





Florida Forever Expenditure Acres

Expenditure Type	Acres Acquired	
Conservation Easement Acres acquired with funds appropriated in FFS budget for Rural and Family Lands	5,599.41	
Conservation Easement Acres acquired with funds appropriated in DSL budget for Rural and Family Lands	27,423.35	
TOTAL CONSERVATION EASEMENT ACRES ACQUIRED	33,022.76	

Funds expended to acquire Conservation Easements with funds appropriated in FFS budget for Rural and Family Lands	\$ 11,025,000.00
Funds expended to acquire Conservation Easements with funds appropriated in DSL budget for Rural and Family Lands	\$ 40,000,000.00
TOTAL APPROPRIATED FUNDS	
EXPENDED	\$ 51,025,000.00

\* In accordance with F.S. 259.105 (3)

Fee Acquisitions = Acquisition of full fee land and associated expenditures in order to close the land (ie: appraisals, surveys, title commitments, closing costs and other related acquisition costs) Conservation Easements = Acquisition by Conservation Easements and associated expenditures in order to close the easement (ie: appraisals, surveys, title commitments, closing costs and other related acquisition costs)

Capital Improvements = Expenditures and associated cost for Capital Improvements (ie: Stormwater Improvements, Restoration Projects, etc.)

#### NORTHWEST FLORIDA WATER MANAGEMENT DISTRICT





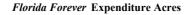
Expenditure Type	Acres Acquired	
Fee Acquisitions	15,461.83	
Conservation Easements	6,131.65	
TOTAL	21,593.48	

TOTAL APPROPRIATED	
FUNDS EXPENDED	\$ 70,087,500.00

\* In accordance with F.S. 259.105 (3)

Fee Acquisitions = Acquisition of full fee land and associated expenditures in order to close the land (ie: appraisals, surveys, title commitments, closing costs and other related acquisition costs)







Expenditure Type	Acres Acquired
Fee Acquisitions	13,341.11
Conservation Easements	1,890.83
TOTAL	15,231.94

TOTAL APPROPRIATED	
FUNDS EXPENDED	\$ 277,075,000.00

\* Acres acquired in the Indian River Lagoon South project, with funds appropriated in the Office of Water Policy, are included here.

\* In accordance with F.S. 259.105 (3)

#### ST. JOHNS RIVER WATER MANAGEMENT DISTRICT



Florida Forever Expenditure Acres



Expenditure Type	Acres Acquired
Fee Acquisitions	57,573.03
Conservation Easements	32,011.79
TOTAL	89,584.82

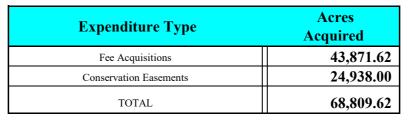
TOTAL APPROPRIATED	
FUNDS EXPENDED	\$ 233,625,000.00

\* In accordance with F.S. 259.105 (3)

## SUWANNEE RIVER WATER MANAGEMENT DISTRICT



#### Florida Forever Expenditure Acres



TOTAL APPROPRIATED FUNDS	
EXPENDED	\$ 70,087,500.00

\* In accordance with F.S. 259.105 (3)

Fee Acquisitions = Acquisition of full fee land and associated expenditures in order to close the land (ie: appraisals, surveys, title commitments, closing costs and other related acquisition costs)



#### SOUTHWEST FLORIDA WATER MANAGEMENT DISTRICT

Florida Forever Expenditure Acres



Expenditure Type	Acres Acquired
Fee Acquisitions	34,727.88
Conservation Easements	26,389.66
TOTAL	61,117.54

TOTAL APPROPRIATED	
FUNDS EXPENDED	\$ 233,625,000.00

\* In accordance with F.S. 259.105 (3)

