Florida Forever Program Funding Status *

As of June 30, 2024

Agency		Percent Distribution [6]	Appropriation [3]	Expenditures as of 6/30/24	Acres	Approved Commitments [1]	Acres	Anticipated Acquisitions	Acres
DEP-State Lands	[7][8]	35.00%	\$ 1,416,656,172.00	\$ 1,148,632,819.13	423,377.65	\$ 127,856,820.57	16,425.03	\$ 225,865,771.20	65,354.07
Surplus Land Sales Proceeds (Non-			, , ,	, , ,			ĺ		
Conservation)	[8]		\$ 40,000,000.00	\$ 40,000,000.00	35,962.44				
DACS-Rural and Family Lands									
Protection Program			\$ 40,000,000.00	\$ 40,000,000.00	27,423.35				
Surplus Land Sales Proceeds									
(Conservation)	[7]								
Babcock Ranch	[4]		\$ 309,404,572.05	\$ 309,404,572.05	67,618.81				
Harbor Branch	[5]		\$ 18,000,000.00	\$ 18,000,000.00	135.77				
Florida Communities Trust		21.00%	\$ 643,972,664.00	\$ 622,551,857.00	51,028.06	\$ 6,417,292.00	52.06	\$ -	-
Working Waterfronts Program	[6]	2.50%	\$ 13,369,100.00	\$ 7,108,089.09	8.18	\$ 1,931,200.00	1.96	\$ -	-
DEP-Rec & Parks		1.50%	\$ 40,722,571.77	\$ 40,722,571.77	7,787.55				
FRDAP		2.00%	\$ 85,319,972.13	\$ 60,334,887.40		\$ 21,730,636,42		s -	
Greenways and Trails		1.50%	\$ 40,725,000.00	\$ 40,725,000.00		\$ 21,730,030.42	_	<u>.</u>	-
Greenways and Trans		1.50 / 0	10,725,000.00	10,723,000.00	2,870.02				
DEP-Office of Water Policy	[8]		\$ 20,000,000.00	\$ 20,000,000.00	-				
FWCC		1.50%	\$ 41,122,275.00	\$ 41,122,275.00	13,324.86				
DACS-Florida Forest Service		1.50%	\$ 41,091,185.51	\$ 41,008,713.84	19,926.78	\$ 37,750.00	40.70	\$ -	-
Rural and Family Lands									
Protection Program	[6]	3.50%	\$ 11,025,000.00	\$ 11,025,000.00	5,599.41				
DEP-Aid to WMD		30.00%	\$ 934,500,000.00	\$ 934,500,000.00	256,337.40				
NWFWMD		7.50%	\$ 70,087,500.00	\$ 70,087,500.00	21,593.48				
SFWMD	[2]	35.00%	\$ 277,075,000.00	\$ 277,075,000.00	15,231.94				
SJRWMD		25.00%	\$ 233,625,000.00	\$ 233,625,000.00	89,584.82				
SRWMD		7.50%	\$ 70,087,500.00	\$ 70,087,500.00	68,809.62				
SWFWMD		25.00%	\$ 233,625,000.00	\$ 233,625,000.00	61,117.54				
SFWMD- Everglades	[2]		\$ 50,000,000.00	\$ 50,000,000.00					
TOTAL		100.00%	\$ 3,695,908,512.46	\$ 3,375,135,785.28	911,103.58	\$ 157,973,698.99	16,519.75	\$ 225,865,771.20	65,354.07

^{*} Includes Florida Forever appropriations funded in the Florida Forever Trust Fund, General Revenue and Land Acquisition Trust Fund

Remaining Florida Forever Appropriation as of June 30, 2024 is \$320,772,727.

\$40M of the appropriation amount was spending authority supported by the proceeds from surplus land sales as referenced in note [8]

Please Note: Pursuant to F.S. 259.105 (3)(a)-(h), some of the expenditures above include capital project expenditures as well as expenditures for the acquisition of land.



Florida Forever Status

As of June 30, 2024

Footnotes:

- [1] Projects approved by the Board of Trustees, Water Management District Boards, approved grant awards by the Florida Communities Trust Board or DEP/Division of Recreation & Parks/FRDAP.
- [2] SFWMD \$50M reduction is for transfer to the Save Our Everglades Trust Fund. Additionally, SFWMD-Everglades \$50M does not reflect acres as transaction was a transfer to the Save Our Everglades Trust Fund.
- [3] The appropriation for each agency is based on the life to date amount appropriated by the Legislature each fiscal year, as well as adjustments to appropriation. A breakdown of adjustments to appropriation is reflected on the individual sheets for each Fiscal Year Appropriation.
- [4] 2006-2007 Special Appropriation for Babcock Ranch.
- [5] 2008-2009 Special Appropriation used for Harbor Branch
- [6] Beginning 2008-2009 Percent Distribution adjusted and the addition of the Rural and Family Lands Protection Program and Stan Mayfield Working Waterfronts Program.
- [7] 2013-2014 Division of State Lands received a \$60M Florida Forever Trust Fund Appropriation (\$50M is funded with cash proceeds from the sale of surplus conservation lands and \$10M is funded with cash from the Land Acquisition Trust Fund) and a \$10M General Revenue Appropriation. GAA 1544. The Legislature reverted the \$10M in GR the following year and appropriated \$10M in Florida Forever for the Water Management Districts (Appropriated in the Office of Water Policy). In addition, \$49M of the \$50M Appropriation was reverted in March 2015 and the remaining \$1M Appropriation was reverted in June 2016 as there were no surplus conservation lands sold to support the appropriation.
- [8] 2014-2015 Division of State Lands received a \$42.5M Florida Forever Trust Fund Appropriation (\$40M is funded with cash proceeds from the sale of surplus non-conservation lands, \$2.5M is funded with cash from the Conservation and Recreation Lands Trust Fund and the Land Acquisition Trust Fund) and a \$10M General Revenue Appropriation. GAA 1583; In addition, the Office of Water Policy received a \$20M Florida Forever Trust Fund Appropriation provided to the Water Management Districts for land acquisitions. Section 56.

Production Date: 9/6/24

Actual Cash Expenditures As of June 30, 2024

	Annual Actual Cash Expenditures												
Agency	Jul-01 to Jun-02	Jul-02 to Jun-03	Jul-03 to Jun-04	Jul-04 to Jun-05	Jul-05 to Jun-06	Jul-06 to Jun-07	Jul-07 to Jun-08	Jul-08 to Jun-09	Jul-09 to Jun-10	Jul-10 to Jun-11	Jul-11 to Jun 12	Jul-12 to Jun-13	Jul-13 to Jun-14
DEP - State Lands	\$ 83,192,584.04	\$ 162,895,292.01	\$ 50,898,924.40	\$ 91,662,704.30	\$ 116,705,240.69	\$ 127,615,626.98	\$ 126,898,317.60	\$ 42,077,562.17	\$ 12,521,858.35	\$ 4,061,718.37	\$ 10,078,291.27	\$ 6,773,426.01	\$ 14,527,529.58
Surplus Land Sales Proceeds (Non- Conservation)													
DACS-Rural and Family Lands Protection Program													
Surplus Land Sales Proceeds (Conservation)													s -
Babcock Ranch						S 309,404,572,05							
Harbor Branch									\$ 18,000,000.00				
Florida Communities Trust	\$ 6,782,343.88	\$ 97,526,066.44	\$ 73,292,771.84	\$ 61,993,563.67	\$ 79,468,914.05	\$ 90,277,121.85	\$ 50,355,295.27	\$ 72,816,156.83	\$ 24,463,251.48	\$ 17,589,725.32	\$ 4,740,203.80	\$ 7,119,698.75	\$ 2,794,649.50
Working Waterfronts Program	, , , , , , , , , , , , , , , , , , , ,	, , , , , , , , , , , , , , , , , , ,			, , ,		, , ,	\$ 3,039.25		S 12,200.00	S -	\$ 4,250.25	\$ 6,699.00
DEP - Rec & Parks	\$ 2,678,860.46	\$ 7,776,545.90	\$ 4,825,100.97	\$ 6,911,530.17	\$ 661,868.46	\$ 5,263,088.35	\$ 80,232.61	\$ 140,465.20	\$ 3,008,330.45	\$ 3,226,431.32	\$ 893,620.21	\$ 57,190.15	\$ 19,711.84
FRDAP	s -	\$ 2,099,265.92	\$ 4,238,044.91	\$ 3,746,559.34	\$ 4,961,622.54	\$ 5,027,700.63	\$ 10,370,726.65	\$ 6,114,772.25	\$ 5,006,530.24	\$ 3,667,373.13	s -	\$ 300,000.00	
Greenways and Trails	s -	\$ 5,571,369.96	\$ 1,801,068.69	\$ 666,330.66	\$ 1,541,937.62	\$ 2,364,508.75	\$ 21,307,874.36	\$ 1,256,455.09	\$ 697,504.60	\$ 3,071,051.20	\$ 24,235.70	\$ 6,884.60	\$ 4,450.31
DEP - Office of Water Policy													
FWCC	\$ 568,440.35	\$ 1,759,423.88	\$ 9,289,723.58	\$ 356,184.19	\$ 451,186.83	\$ 8,504,965.19	\$ 12,092,802.26	\$ 1,000,957.41	\$ 5,317,506.11	\$ 49,540.05	\$ 742,640.89	\$ 13,523.13	S -
DACS - Florida Forest Service	\$ 970,282.53	\$ 4,941,951.80	\$ 1,369,789.06	\$ 10,410,254.42	\$ 1,597,364.27	\$ 1,330,003.98	\$ 4,391,910.20	\$ 6,060,064.24	\$ 6,178,506.28	\$ 629,331.90	\$ 1,718,966.59	\$ 16,298.40	\$ 158,117.50
Rural & Family Lands Protection Program								s -	\$ 1,420,466.75	\$ 7,507,118.09	\$ 13,871.21	s -	s 83,159.01
NWFWMD	s 6,393,115,81	S 390,428,78	S 1,603,594,00	\$ 4,037,957.77	\$ 16,639,324.42	\$ 4,146,405.24	\$ 10,715,955.83	S 10,998,676,60	\$ 9,601,797.09	S 3,620,103,01	S 889,109,36	S 96,500,00	\$ 328,440.00
SFWMD	\$ 25,000,000.00	\$ 36,363,453.33	\$ 3,138,291.69	\$ 67,644,223.17	\$ 73,202,503.22	\$ 42,720,465.61	S 19,601,624.96	\$ 44,184,049.27		\$ 14,505,327.06	\$ 5,250.00	\$ 74,425.00	s -
SJRWMD	\$ 12,195,166.62	\$ 11,259,349.97	\$ 9,378,753.57	\$ 22,714,850.07	\$ 6,360,269.17	\$ 55,729,213.66	\$ 64,895,596.63	\$ 32,096,058.13	\$ 12,413,115.85	\$ 6,099,357.63	\$ 368,501.40	\$ 114,767.30	
SRWMD	\$ 9,512,329.88	\$ 4,753,675.35	\$ 3,207,622.96	\$ 5,874,703.81	\$ 592,192.00	\$ 14,375,943.15	\$ 8,640,324.90	\$ 11,357,254.96	\$ 2,309,784.70	\$ 7,242,213.60	\$ 138,000.00	\$ 20,825.08	s -
SWFWMD	\$ 2,818,826.45	\$ 4,972,254.26	\$ 47,245,827.39	\$ 27,730,713.04	\$ 26,931,575.76	\$ 4,827,147.42	\$ 55,215,654.25	\$ 11,727,510.65	\$ 677,068.11	\$ 28,268,137.69	\$ 7,723,921.86	\$ 2,006,646.38	\$ 15,957.89
·													
Actual Expenditures	s 150,111,950.02	\$ 340,309,077.60	\$ 210,289,513.06	\$ 303,749,574.61	\$ 329,113,999.03	\$ 671,586,762.86	s 384,566,315.52	\$ 239,833,022.05	\$ 107,469,613.25	\$ 99,549,628.37	s 27,336,612.29	\$ 16,604,435.05	s 17,938,714.63
LTD Cumulative Expenditures	\$ 150,111,950.02	\$ 490,421,027.62	\$ 700,710,540.68	\$ 1,004,460,115.29	\$ 1,333,574,114.32	\$ 2,005,160,877.18	\$ 2,389,727,192.70	\$ 2,629,560,214.75	\$ 2,737,029,828.00	\$ 2,836,579,456.37	S 2,863,916,068.66	\$ 2,880,520,503.71	\$ 2,898,459,218.34

											Life To Date
Agency	Jul-14 to Jun-15	Jul-15 to Jun-16	Jul-16 to Jun-17	Jul-17 to Jun-18	Jul-18 to Jun-19	Jul-19 to Jun-20	Jul-20 to Jun-21	Jul-21 to Jun-22	Jul-22 to Jun-23	Jul-23 to Jun-24	Expenditures Total
DEP - State Lands	\$ 18,652,238.17	S 4,608,111,06	\$ 27,892,825.00	\$ 10,056,162.34	\$ 4,864,855.18	\$ 50,952,546.48	S 105,904,649,80	\$ 42,229,601.46	\$ 24,155,847.06	S 9,406,906,81	\$ 1,148,632,819.13
Surplus Land Sales Proceeds (Non-	5 10,002,200117	3 4,000,111.00	3 27,072,025.00	9 10,050,102,54	9 4,004,055.110	5 50,552,540.40	3 103,704,047.00	3 42,227,001.10	3 24,135,047.100	3 3,400,500.01	3 1,140,002,017.110
Conservation)	s -	s -	s 300.00	\$ 15,756,411.07	\$ 13,569,288.41	\$ 10,674,000.52					\$ 40,000,000.00
DACS-Rural and Family Lands											
Protection Program	s -	s -	\$ 7,917,212.33	\$ 27,256,481.01	\$ 4,826,306.66						\$ 40,000,000.00
Surplus Land Sales Proceeds											
(Conservation)	S -	S -									s -
Babcock Ranch											\$ 309,404,572.05
Harbor Branch											\$ 18,000,000.00
Florida Communities Trust	\$ 1,250,066.25	\$ 1,539.25	\$ 2,343,890.00	\$ 3,939,462.37	\$ 8,291,775.40	\$ 699,776.24	\$ 5,916,778.00	\$ 3,248,891.81	\$ 4,211,250.00	\$ 3,428,665.00	\$ 622,551,857.00
Working Waterfronts Program	\$ 317,540.00	\$ (39.25)		S -	\$ 825.00	\$ 1,453,648.66	\$ 8,685.00	\$ 11,589.00	\$ 25,300.00	\$ 7,180.00	\$ 7,108,089.09
DEP - Rec & Parks	\$ 509,481.79	\$ 772,651.41	\$ 2,516,686.05	\$ 943,838.23	\$ 158,881.79	\$ 278,056.41					\$ 40,722,571.77
FRDAP					\$ 99,962.14	\$ 150,000.00	\$ 1,571,623.96	\$ 4,407,386.92	\$ 2,292,922.60	\$ 6,280,396.17	\$ 60,334,887.40
Greenways and Trails	\$ 643,123.00	\$ 29,283.94	\$ 143,447.66	\$ 1,422,275.27	S -	\$ 6,877.09	S -	\$ 166,321.50			\$ 40,725,000.00
DEP - Office of Water Policy	\$ 16,984,718.00	\$ 344,954.19	s -	S -	S -	\$ 2,670,327.81	S -	S -			\$ 20,000,000.00
FWCC	s -	\$ 7,425.00	s -	\$ 713,806.25	\$ 219,635.37	\$ 34,514.51	s -				\$ 41,122,275.00
DACS - Florida Forest Service	\$ 187,341.19	\$ 56,435.72	\$ 3,240.00	\$ 39,111.88	\$ 505,157.05	\$ 44,907.38	\$ 860.20	S -	\$ 398,819.25	s -	\$ 41,008,713.84
Rural & Family Lands Protection											
Program	\$ 1,534,107.72	\$ 466,277.22	s -	S -	s -		S -				\$ 11,025,000.00
NWFWMD	S 253,612,00	s -	s -	S -	S 250,00	S 238,354,59	S 73,110,49	s 60,765.01	S -		\$ 70,087,500,00
SFWMD	s -	s -	s -	s -	\$ 15,165.63						\$ 327,075,000.00
SJRWMD											\$ 233,625,000.00
SRWMD	\$ 2,062,629.61										\$ 70,087,500.00
SWFWMD	\$ 3,038,766.87	s 92,942.17	\$ 5,745,148.19	\$ 135,245.40	\$ 201,623.00	\$ 622,733.60	\$ 2,479,541.52	s -	\$ 1,147,758.10		\$ 233,625,000.00
t t IE Pr											
Actual Expenditures	\$ 45,433,624.60	\$ 6,379,580.71	\$ 46,586,249.23	\$ 60,262,793.82	\$ 32,753,725.63	\$ 67,825,743.29	\$ 115,955,248.97	\$ 50,124,555.70	\$ 32,231,897.01	\$ 19,123,147.98	\$ 3,375,135,785.28
LTD Cumulative											
Expenditures	\$ 2,943,892,842.94	\$ 2,950,272,423.65	\$ 2,996,858,672.88	\$ 3,057,121,466.70	\$ 3,089,875,192.33	\$ 3,157,700,935.62	\$ 3,273,656,184.59	\$ 3,323,780,740.29	\$ 3,356,012,637.30	\$ 3,375,135,785.28	\$ 3,375,135,785.28

Actual Cash Expenditures As of June 30, 2024

					M	onthly Actual	Cash Expendit	ures						
Agency	July 2023	August 2023	September 2023	October 2023	November 2023	December 2023	January 2024	February 2024	March 2024	April 2024	May 2024	June 2024	Fiscal Year To Date Expenditures Total	Accounting Adjustments
DEP - State Lands	s -	\$ 1,508,559.33	\$ 328,756.50	s 1,483,421.29	s 1,319,132.24	\$ 215,012.99	\$ 1,709,734.70	\$ 507,829.29	\$ 605,070.17	\$ 472,317.16	\$ 437,367.65	\$ 819,705.49	\$ 9,406,906.81	
Surplus Land Sales Proceeds (Non- Conservation)														
DACS-Rural and Family Lands Protection Program														
Surplus Land Sales Proceeds (Conservation)														
Babcock Ranch														
Harbor Branch														
lorida Communities Trust	s -	s -	s -	s -	s -	s -	s -	S -	s -	\$ 2,400,000.00	S -	\$ 1,028,665.00	\$ 3,428,665.00	
Vorking Waterfronts Program	s -	S -	s 975.00	S -	s -	S -	\$ 6,205.00	s -	s -		S -	S -	\$ 7,180.00	
EP - Rec & Parks														
RDAP reenways and Trails	s -	\$ 5,423,858.46	\$ 162,198.42	\$ 50,000.00	s -	s -	s -	s -	\$ 297,128.91	s -	\$ 150,000.00	\$ 197,210.38	\$ 6,280,396.17	
EP - Office of Water Policy WCC														
OACS - Florida Forest Service tural & Family Lands Protection	S -	S -	S -	S -	<u>s</u> -	s -	S -	S -	S -	s -	S -	S -	S -	
rogram														
WFWMD														
FWMD														
JRWMD														
RWMD														
SWFWMD														
		s 6,932,417,79				\$ 215,012.99		s 507,829,29		S 2.872.317.16				

Florida Forever

Estimated Cash Needs for Real Estate Closings

As of June 30, 2024

	P	Projected Ca	ısh	Needs (Base	ed	on Encumb	ra	nces & Anti	cip	ated Contra	ict	s)		Totals	
Agency		July		August		September		October		November		December	Beyond 6 Months	Dollars	%
DEP - State Lands	\$	71,627,495.02	\$	4,464,445.02	\$	1,929,329.52	\$	45,982,444.02	\$	349,445.02	\$	584,071.52	\$ 228,785,361.65	\$ 353,722,591.77	92%
Surplus Land Sales Proceeds (Non- Conservation)															0%
DACS-Rural and Family Lands Protection Program															0%
Surplus Land Sales Proceeds (Conservation)															0%
Babcock Ranch															0%
Harbor Branch															0%
Florida Communities Trust	\$	856,570.00	\$	-	\$	1,980,449.10	\$	-	\$	1,500,000.00	\$	1,794,248.70	\$ 286,024.20	\$ 6,417,292.00	2%
Working Waterfronts Program	\$	-	\$	-	\$	1,402,000.00	\$	-	\$	-	\$	-	\$ 529,200.00	\$ 1,931,200.00	1%
DEP - Rec & Parks															0%
FRDAP	\$	-	\$	-	\$	-	\$	-	\$	-	\$	-	\$ 21,730,636.42	\$ 21,730,636.42	6%
Greenways and Trails	\$	-	\$	-	\$	-	\$	-	\$	-	\$	-	\$ <u>-</u>	\$ -	0%
DEP - Office of Water Policy														\$ -	0%
FWCC														\$ -	0%
DACS - Florida Forest Service	\$	-	\$	37,750.00	\$	-	\$	-	\$	-	\$	-	\$ -	\$ 37,750.00	0%
Rural & Family Lands Protection Program															0%
NWFWMD															0%
SFWMD															0%
SJRWMD															0%
SRWMD															0%
SWFWMD															0%
Cumulative															
Expenditures	\$	3,447,619,850.30	\$	3,452,122,045.32	\$	3,457,433,823.94	\$	3,503,416,267.96	\$	3,505,265,712.98	\$	3,507,644,033.20	\$ 3,758,975,255.47	\$ 383,839,470.19	100%
Projected Expenditures	\$	72,484,065.02	\$	4,502,195.02	\$	5,311,778.62	\$	45,982,444.02	\$	1,849,445.02	\$	2,378,320.22	\$ 251,331,222.27	\$ 383,839	,470.1

Remaining Florida Forever Appropriation as of June 30, 2024 is \$320,772,727.

Florida Forever
Fiscal Year 2000-2001 Appropriation

Agency	Percent Distribution	Appropriation	Expenditures	Balance
DEP-State Lands	35.00%	\$ 105,000,000.00	\$ 105,000,000.00	\$ -
Florida Communities Trust	22.00%	\$ 72,000,000.00	\$ 72,000,000.00	\$ -
DEP-Rec & Parks	1.50%	\$ 4,500,000.00	\$ 4,500,000.00	\$ -
FRDAP	2.00%	\$ -	\$ -	\$ -
Greenways and Trails	1.50%	\$ 4,500,000.00	\$ 4,500,000.00	\$ -
FWCC	1.50%	\$ 4,500,000.00	\$ 4,500,000.00	\$ -
DACS-Florida Forest Service	1.50%	\$ 4,500,000.00	\$ 4,500,000.00	\$ -
DEP-Aid to WMD	35.00%	\$ 105,000,000.00	\$ 105,000,000.00	\$ -
NWFWMD	7.50%	\$ 7,875,000.00	\$ 7,875,000.00	\$ -
SFWMD	35.00%	\$ 11,750,000.00	\$ 11,750,000.00	\$ -
SJRWMD	25.00%	\$ 26,250,000.00	\$ 26,250,000.00	\$ -
SRWMD	7.50%	\$ 7,875,000.00	\$ 7,875,000.00	\$ -
SWFWMD	25.00%	\$ 26,250,000.00	\$ 26,250,000.00	\$ -
SFWMD-Everglades		\$ 25,000,000.00	\$ 25,000,000.00	\$ -
TOTAL	100.00%	\$ 300,000,000.00	\$ 300,000,000.00	-

Florida Forever Fiscal Year 2001-2002 Appropriation

Agonay	Percent Distribution	Ammuonuistism	Evnandituuss	Dalamaa
Agency	Percent Distribution	Appropriation	Expenditures	Balance
DEP-State Lands	35.00%	\$ 105,000,000.00	\$ 105,000,000.00	\$ -
Florida Communities Trust	22.00%	\$ 66,000,000.00	\$ 66,000,000.00	\$ -
DEP-Rec & Parks [1]	1.50%	\$ 4,497,571.77	\$ 4,497,571.77	\$ -
FRDAP [1][2][3]	2.00%	\$ 5,443,109.29	\$ 5,443,109.29	\$ -
Greenways and Trails	1.50%	\$ 4,500,000.00	\$ 4,500,000.00	\$ -
FWCC	1.50%	\$ 4,500,000.00	\$ 4,500,000.00	\$ -
DACS-Florida Forest Service	1.50%	\$ 4,500,000.00	\$ 4,500,000.00	\$ -
DEP-Aid to WMD	35.00%	\$ 105,000,000.00	\$ 105,000,000.00	\$ -
NWFWMD	7.50%	\$ 7,875,000.00	\$ 7,875,000.00	\$ -
SFWMD	35.00%	\$ 11,750,000.00	\$ 11,750,000.00	\$ -
SJRWMD	25.00%	\$ 26,250,000.00	\$ 26,250,000.00	\$ -
SRWMD	7.50%	\$ 7,875,000.00	\$ 7,875,000.00	\$ -
SWFWMD	25.00%	\$ 26,250,000.00	\$ 26,250,000.00	\$ -
SFWMD-Everglades		\$ 25,000,000.00	\$ 25,000,000.00	\$ -
TOTAL	100.00%	\$ 299,440,681.06	\$ 299,440,681.06	-

^[1] February 2003 Reversion of Appropriation: DRP \$2,428.23 - FRDAP \$5,802.02 (Total \$8,230.25)

[2] September 2005 Reversion of Appropriation: FRDAP \$533,475.05[3] September 2006 Reversion of Appropriation: FRDAP \$17,613.64

TOTAL REVERSION OF APPROPRIATION DRP - \$2,428.23 FRDAP - \$556,890.71

Florida Forever Fiscal Year 2002-2003 Appropriation

Agency	Percent Distribution	Appropriation	Expenditures	Balance
DED Co. A. A. A.	27.000/	40,700,000,00	40,700,000,00	0
DEP-State Lands	35.00%	\$ 105,000,000.00	\$ 105,000,000.00	\$ -
Florida Communities Trust	22.00%	\$ 66,000,000.00	\$ 66,000,000.00	\$ -
DEP-Rec & Parks	1.50%	\$ 4,500,000.00	\$ 4,500,000.00	\$ -
FRDAP [1][2][3]	2.00%	\$ 4,635,700.57	\$ 4,635,700.57	\$ -
Greenways and Trails	1.50%	\$ 4,500,000.00	\$ 4,500,000.00	\$ -
FWCC	1.50%	\$ 4,500,000.00	\$ 4,500,000.00	\$ -
DACS-Florida Forest Service	1.50%	\$ 4,500,000.00	\$ 4,500,000.00	\$ -
DEP-Aid to WMD	35.00%	\$ 105,000,000.00	\$ 105,000,000.00	\$ -
NWFWMD	7.50%	\$ 7,875,000.00	\$ 7,875,000.00	\$ -
SFWMD	35.00%	\$ 36,750,000.00	\$ 36,750,000.00	\$ -
SJRWMD	25.00%	\$ 26,250,000.00	\$ 26,250,000.00	\$ -
SRWMD	7.50%	\$ 7,875,000.00	\$ 7,875,000.00	-
SWFWMD	25.00%	\$ 26,250,000.00	\$ 26,250,000.00	-
TOTAL	100.00%	\$ 298,635,700.57	\$ 298,635,700.57	-

[1] February 2004 Reversion of Appropriation: FRDAP \$4,662.31[2] September 2005 Reversion of Appropriation: FRDAP \$791,817.81

[3] September 2006 Reversion of Appropriation: FRDAP \$567,819.31

TOTAL REVERSION OF APPROPRIATION FRDAP - \$1,364,299.43

Florida Forever

Fiscal Year 2003-2004 Appropriation

Agency	Percent Distribution	Appropriation	Expenditures	Balance
<u> </u>				
DEP-State Lands [1]	35.00%	\$ 34,072,000.00	\$ 34,072,000.00	\$ -
Florida Communities Trust [4]	22.00%	\$ 65,999,999.70	\$ 65,999,999.70	\$ -
DEP-Rec & Parks	1.50%	\$ 4,500,000.00	\$ 4,500,000.00	\$ -
FRDAP [2][3][4][5][6]	2.00%	\$ 5,464,459.17	\$ 5,464,459.17	\$ -
Greenways and Trails	1.50%	\$ 4,500,000.00	\$ 4,500,000.00	\$ -
FWCC	1.50%	\$ 4,500,000.00	\$ 4,500,000.00	\$ -
DACS-Florida Forest Service	1.50%	\$ 4,500,000.00	\$ 4,500,000.00	\$ -
DEP-Aid to WMD	35.00%	\$ 105,000,000.00	\$ 105,000,000.00	\$ -
NWFWMD	7.50%	\$ 7,875,000.00	\$ 7,875,000.00	\$ -
SFWMD	35.00%	\$ 36,750,000.00	\$ 36,750,000.00	\$ -
SJRWMD	25.00%	\$ 26,250,000.00	\$ 26,250,000.00	\$ -
SRWMD	7.50%	\$ 7,875,000.00	\$ 7,875,000.00	\$ -
SWFWMD	25.00%	\$ 26,250,000.00	\$ 26,250,000.00	\$ -
TOTAL	100.00%	\$ 228,536,458.87	\$ 228,536,458.87	-

[1] DSL's Florida Forever 4th Series was appropriated as follows: From Florida Preservation 2000 Trust Fund \$70,928,000; From Florida Forever Trust Fund \$34,072,000 - GAA 1518A

[2] February 2005 Reversion of Appropriation: FRDAP \$251,143.00 $\,$

[3] September 2005 Reversion of Appropriation: FRDAP \$1,497.97

[4] September 2006 Reversion of Appropriation: FRDAP \$5,746.55 - FCT \$.30

[5] August 2007 Reversion of Appropriation: FRDAP \$276,741.91

[6] August 2008 Reversion of Appropriation: FRDAP \$411.40

TOTAL REVERSION OF APPROPRIATION

FRDAP - \$535,540.83

DCA - \$.30

Florida Forever Fiscal Year 2004-2005 Appropriation

Agency	Percent Distribution	Appropriation	Expenditures	Balance
DEP-State Lands [1]	35.00%	\$ 111,900,000.00	\$ 111,900,000.00	\$ -
Florida Communities Trust	22.00%	\$ 66,000,000.00	\$ 66,000,000.00	-
DEP-Rec & Parks	1.50%	\$ 4,500,000.00	\$ 4,500,000.00	-
FRDAP [2]	2.00%	\$ 5,908,221.19	\$ 5,908,221.19	-
Greenways and Trails	1.50%	\$ 4,500,000.00	\$ 4,500,000.00	\$ -
FWCC	1.50%	\$ 4,500,000.00	\$ 4,500,000.00	\$ -
DACS-Florida Forest Service	1.50%	\$ 4,500,000.00	\$ 4,500,000.00	\$ -
DEP-Aid to WMD	35.00%	\$ 105,000,000.00	\$ 105,000,000.00	-
NWFWMD	7.50%	\$ 7,875,000.00	\$ 7,875,000.00	\$ -
SFWMD	35.00%	\$ 36,750,000.00	\$ 36,750,000.00	\$ -
SJRWMD	25.00%	\$ 26,250,000.00	\$ 26,250,000.00	\$ -
SRWMD	7.50%	\$ 7,875,000.00	\$ 7,875,000.00	\$ -
SWFWMD	25.00%	\$ 26,250,000.00	\$ 26,250,000.00	-
TOTAL	100.00%	\$ 306,808,221.19	\$ 306,808,221.19	-

^[1] DSL's Florida Forever 5th Series consist of the \$105,000,000 - their 35% distribution for Florida Forever and \$6,900,000 for the land sale of Timber Island.

TOTAL REVERSION OF APPROPRIATION FRDAP - \$91,778.81

Appropriation is funded with cash transferred from General Revenue - \$263,100,000 and the P2000 Trust Fund - \$36,900,000 (GAA - 1584A).

^[2] August 2008 Reversion of Appropriation: FRDAP \$91,778.81

Florida Forever
Fiscal Year 2005-2006 Appropriation

Agency	Percent Distribution	Appropriation	Expenditures	Balance
DEP-State Lands	35.00%	\$ 105,000,000.00	\$ 105,000,000.00	<u>-</u>
Florida Communities Trust	22.00%	\$ 66,000,000.00	\$ 66,000,000.00	\$ -
DEP-Rec & Parks	1.50%	\$ 4,500,000.00	\$ 4,500,000.00	\$ -
FRDAP	2.00%	\$ 6,000,000.00	\$ 6,000,000.00	\$ -
Greenways and Trails	1.50%	\$ 4,500,000.00	\$ 4,500,000.00	\$ -
FWCC	1.50%	\$ 4,500,000.00	\$ 4,500,000.00	\$ -
DACS-Florida Forest Service	1.50%	\$ 4,500,000.00	\$ 4,500,000.00	\$ -
DEP-Aid to WMD	35.00%	\$ 105,000,000.00	\$ 105,000,000.00	\$ -
NWFWMD	7.50%	\$ 7,875,000.00	\$ 7,875,000.00	\$ -
SFWMD	35.00%	\$ 36,750,000.00	\$ 36,750,000.00	\$ -
SJRWMD	25.00%	\$ 26,250,000.00	\$ 26,250,000.00	\$ -
SRWMD	7.50%	\$ 7,875,000.00	\$ 7,875,000.00	\$ -
SWFWMD	25.00%	\$ 26,250,000.00	\$ 26,250,000.00	\$ -
TOTAL	100.00%	\$ 300,000,000.00	\$ 300,000,000.00	\$ -

Florida Forever Fiscal Year 2006-2007 Appropriation

Agency	Percent Distribution	Appropriation	Expenditures	Balance
<u> </u>		î		
DEP-State Lands	35.00%	\$ 105,000,000.00	\$ 105,000,000.00	\$ -
DSL-Babcock Ranch [1]		\$ 309,404,572.05	\$ 309,404,572.05	\$ -
Florida Communities Trust	22.00%	\$ 66,000,000.00	\$ 66,000,000.00	\$ -
DEP-Rec & Parks	1.50%	\$ 4,500,000.00	\$ 4,500,000.00	\$ -
FRDAP [2][3]	2.00%	\$ 5,781,105.39	\$ 5,781,105.39	\$ -
Greenways and Trails	1.50%	\$ 4,500,000.00	\$ 4,500,000.00	\$ -
FWCC	1.50%	\$ 4,500,000.00	\$ 4,500,000.00	\$ -
DACS-Florida Forest Service	1.50%	\$ 4,500,000.00	\$ 4,500,000.00	\$ -
DEP-Aid to WMD	35.00%	\$ 105,000,000.00	\$ 105,000,000.00	\$ -
NWFWMD	7.50%	\$ 7,875,000.00	\$ 7,875,000.00	\$ -
SFWMD	35.00%	\$ 36,750,000.00	\$ 36,750,000.00	\$ -
SJRWMD	25.00%	\$ 26,250,000.00	\$ 26,250,000.00	\$ -
SRWMD	7.50%	\$ 7,875,000.00	\$ 7,875,000.00	\$ -
SWFWMD	25.00%	\$ 26,250,000.00	\$ 26,250,000.00	\$ -
TOTAL	100.00%	\$ 609,185,677.44	\$ 609,185,677.44	-

[1] August 2007 Reversion of Appropriation: Babcock Ranch \$595,427.95

[2] August 2008 Reversion of Appropriation: FRDAP \$5,617.99

[3] June 2009 Reversion of Appropriation: FRDAP \$213,276.62

TOTAL REVERSION OF APPROPRIATION DSL - Babcock Ranch - \$595,427.95 FRDAP - \$218,894.61

\$300M Appropriation for statewide land acquisition is funded with cash transferred from the Land Acquisition Trust Fund. 2006/07 GAA - 1696A

\$310M Appropriation for the acquisition of Babcock Ranch is funded with cash transferred from the Land Acquisition Trust Fund (\$15M), Water Management Land Trust Fund (\$245M) and the Conservation and Recreation Lands Trust Fund (\$50M). 2006/07 GAA, Section 31 (1)

Florida Forever Fiscal Year 2007-2008 Appropriation

Agency	Percent Distribution	Appropriation	Expenditures	Balance
DEP-State Lands	35.00%	\$ 105,000,000.00	\$ 105,000,000.00	\$ -
Florida Communities Trust	22.00%	\$ 66,000,000.00	\$ 66,000,000.00	\$ -
DEP-Rec & Parks	1.50%	\$ 4,500,000.00	\$ 4,500,000.00	\$ -
FRDAP	2.00%	\$ 6,000,000.00	\$ 6,000,000.00	\$ -
Greenways and Trails	1.50%	\$ 4,500,000.00	\$ 4,500,000.00	\$ -
FWCC	1.50%	\$ 4,500,000.00	\$ 4,500,000.00	\$ -
DACS-Florida Forest Service [1]	1.50%	\$ 4,498,050.00	\$ 4,498,050.00	\$ -
DEP-Aid to WMD	35.00%	\$ 105,000,000.00	\$ 105,000,000.00	\$ -
NWFWMD	7.50%	\$ 7,875,000.00	\$ 7,875,000.00	\$ -
SFWMD	35.00%	\$ 36,750,000.00	\$ 36,750,000.00	\$ -
SJRWMD	25.00%	\$ 26,250,000.00	\$ 26,250,000.00	\$ -
SRWMD	7.50%	\$ 7,875,000.00	\$ 7,875,000.00	\$ -
SWFWMD	25.00%	\$ 26,250,000.00	\$ 26,250,000.00	\$ -
TOTAL	100.00%	\$ 299,998,050.00	\$ 299,998,050.00	s -

[1] October 2017 - Accounting Adjustment to Reduce the DACS-FFS Appropriation (\$5.26) in order to balance Life to Date Expenditures with Treasurer Reports.

November 2017 - Accounting Adjustment to Reduce the DACS-FFS Appropriation (\$1944.74)

TOTAL REVERSION OF APPROPRIATION DACS-FFS - \$1,950.00

Florida Forever

Fiscal Year 2008-2009 Appropriation

Agency	Percent Distribution	Appropriation	Expenditures	Balance
DEP-State Lands	35.00%	\$ 95,000,000.00	\$ 95,000,000.00	\$ -
DSL-Harbor Branch		\$ 18,000,000.00	\$ 18,000,000.00	\$ -
Florida Communities Trust	21.00%	\$ 59,822,664.30	\$ 59,822,664.30	\$ -
Working Waterfronts Program	2.50%	\$ 5,494,100.00	\$ 5,494,100.00	\$ -
DEP-Rec & Parks	1.50%	\$ 4,500,000.00	\$ 4,500,000.00	\$ -
FRDAP	2.00%	\$ 6,000,000.00	\$ 6,000,000.00	\$ -
Greenways and Trails	1.50%	\$ 4,500,000.00	\$ 4,500,000.00	\$ -
FWCC	1.50%	\$ 4,897,275.00	\$ 4,897,275.00	\$ -
DACS - Florida Forest Service	1.50%	\$ 4,150,393.89	\$ 4,150,393.89	\$ -
Rural and Family Lands Protection Program	3.50%	\$ 10,500,000.00	\$ 10,500,000.00	\$ -
DEP-Aid to WMD	30.00%	\$ 90,000,000.00	\$ 90,000,000.00	\$ -
NWFWMD	7.50%	\$ 6,750,000.00	\$ 6,750,000.00	\$ -
SFWMD	35.00%	\$ 31,500,000.00	\$ 31,500,000.00	\$ -
SJRWMD	25.00%	\$ 22,500,000.00	\$ 22,500,000.00	\$ -
SRWMD	7.50%	\$ 6,750,000.00	\$ 6,750,000.00	\$ -
SWFWMD	25.00%	\$ 22,500,000.00	\$ 22,500,000.00	\$ -
TOTAL	100.00%	\$ 302,864,433.19	\$ 302,864,433.19	-

^[1] April 2010 Accounting Adjustment to Reduce the FWCC (\$100.00) and DOF (\$344,431.11) Appropriation in order to balance Life to Date Expenditures with Treasurer Reports. This is an accounting adjustment due to a processing issue of refunds between agencies.

- [2] Accounting Adjustments (Decrease/Increase) to the FCT Appropriation in order to balance Life to Date Expenditures with Treasurer Reports. This is an accounting adjustment due to a processing issue of refunds between agencies.

 April 2010 Accounting Adjustment (\$765,640.60); May 2010 Accounting Adjustment (\$2,127.10); August 2010 Accounting Adjustment (\$19,800); October 2010 Accounting Adjustment (\$3,325); November 2010 Accounting Adjustment (\$8,900); January 2011 Accounting Adjustment (\$18,018); February 2011 Accounting Adjustment (\$22,425); July 2011 Accounting Adjustment (\$343,000); August 2011 Accounting Adjustment (\$287.20); November 2011 Accounting Adjustment (\$287.20); October 2010 Accounting Adjustment (\$287.20); November 2011 Accounting Adjustment (\$287.2
- [3] July 2010 Accounting Adjustment to Revert \$2,000,000 of the FCT Appropriation as directed in Section 70 of the 2010-2011 GAA.
- [4] July 2010 Accounting Adjustment to Revert \$2,000,000 of the Working Waterfronts Program Appropriation as directed in Section 69 of the 2010-2011 GAA.
- [5] September 2012 Accounting Adjustment to Increase the Appropriation \$397,375 in order to balance the fund. (Expenditure Refund, Recorded as Revenue to balance the fund).
- [6] July-August 2013 Accounting Adjustment to Increase the FCT Appropriation \$5,900 and Decrease the Working Waterfronts Program Appropriation in order to balance the fund.
- [7] July 2014 Accounting Adjustment to Revert \$10,000,000 of the DSL Appropriation as directed in Section 56 of the 2014-2015 GAA.
- [8] June 2018 Accounting Admustment to Decrease the DOF Appropriation \$7,750.00 in order to balance the fund.

TOTAL REDUCTION OF APPROPRIATION - \$15,533,954.01

FWCC - \$100.00 DOF - \$352,181.11 FCT - \$3,183,522.90 FCT-WWP - \$2,005,900.00 DSL - \$10,000,000.00 TOTAL INCREASE TO APPROPRIATION - \$403,562.20 FWCC - \$397,375.00

FCT - \$6,187.20

Florida Forever Fiscal Year 2010-2011 Appropriation As of June 30, 2024

	Percent		Expenditures as of				Projected	Cash Needs				
Agency	Distribution	Appropriation	6/30/24	July	August	September	October	November	December	Beyond 6 Months	Total	Balance
DEP-State Lands	35.00%	\$ 5,250,000.00	\$ 5,250,000.00								\$ 5,250,000.00	
Florida Communities Trust [1]	21.00%	\$ 5,150,000.00	\$ 5,150,000.00								\$ 5,150,000.00	
Working Waterfronts												
Program [2]	2.50%	\$ 2,375,000.00	\$ 1,560,704.09	s -	\$ -	\$ 813,600.91	\$ -	s -	\$ -	S -	\$ 2,374,305.00	\$ 695.00
DEP-Rec & Parks	1.50%	\$ 225,000.00	\$ 225,000.00								\$ 225,000.00	
FRDAP	2.00%	\$ 300,000.00	\$ 300,000.00								\$ 300,000.00	
Greenways and Trails	1.50%	\$ 225,000.00	\$ 225,000.00								\$ 225,000.00	
FWCC	1.50%	\$ 225,000.00	\$ 225,000.00								\$ 225,000.00	
DACS-Florida Forest												
Service	1.50%	\$ 225,000.00	\$ 142,528.33	s -	\$ 37,750.00	\$ -	\$ -	s -	\$ -	s -	\$ 180,278.33	\$ 44,721.67
Rural and Family Lands												
Protection Program	3.50%	\$ 525,000.00									\$ 525,000.00	
DEP-Aid to WMD	30.00%	\$ 4,500,000.00	\$ 4,500,000.00								\$ 4,500,000.00	
NWFWMD	7.50%	\$ 337,500.00	\$ 337,500.00								\$ 337,500.00	
SFWMD	35.00%	\$ 1,575,000.00	\$ 1,575,000.00								\$ 1,575,000.00	
SJRWMD	25.00%	\$ 1,125,000.00	\$ 1,125,000.00								\$ 1,125,000.00	
SRWMD	7.50%	\$ 337,500.00	\$ 337,500.00								\$ 337,500.00	
SWFWMD	25.00%	\$ 1,125,000.00	\$ 1,125,000.00								\$ 1,125,000.00	
TOTAL	100.00%	\$ 19,000,000.00	\$ 18,103,232.42	s -	\$ 37,750.00	\$ 813,600.91	s -	s -	s -	s -	\$ 18,954,583.33	\$ 45,416.67

[1] July 2010 Accounting Adjustment to Appropriate \$2,000,000 to FCT (from the 2008-09 Working Waterfronts Program Appropriation) as directed in Section 69 of the 2010-2011 GAA. [2] July 2010 Accounting Adjustment to Appropriate \$2,000,000 to Working Waterfronts Program (from the 2008-09 FCT Appropriation) as directed in Section 70 of the 2010-2011 GAA.

Appropriation is funded with cash transferred from the Land Acquisition Trust Fund - \$8,000,000 and the Water Management Lands Trust Fund - \$7,000,000 (GAA - 1686B).

Florida Forever Fiscal Year 2011-2012 Appropriation

Agency	Percent Distribution	Appropriation	Expenditures	Balance
DEP-State Lands	35.00%			
Florida Communities Trust	21.00%			
Working Waterfronts Program	2.50%			
DEP-Rec & Parks	1.50%			
FRDAP	2.00%			
Greenways and Trails	1.50%			
FWCC	1.50%			
DACS - Florida Forest Service [1][2]	1.50%	\$ 717,741.62	\$ 717,741.62	\$ -
Rural and Family Lands				
Protection Program	3.50%			
DEP-Aid to WMD	30.00%			
NWFWMD	7.50%			
SFWMD	35.00%			
SJRWMD	25.00%			
SRWMD	7.50%			
SWFWMD	25.00%			
TOTAL	100.00%	\$ 717,741.62	\$ 717,741.62	-

^[1] The \$744,000 Appropriation is funded with fees collected from an electrical line easement through Point Washington State Forest.

Appropriation was not funded by the legislature in 2011-2012.

^[2] September 2014 Accounting Adjustment to Reduce the FFS (\$26,258.38) Appropriation in order to balance Life to Date Expenditures with Treasurer Reports.

Florida Forever Fiscal Year 2012-2013 Appropriation

Agency	Percent Distribution	Appropriation	Expenditures	Balance
DEP-State Lands [1]	35.00%	\$ 8,377,966.00	\$ 8,377,966.00	\$ -
Florida Communities Trust	21.00%			
Working Waterfronts Program	2.50%			
DEP-Rec & Parks	1.50%			
FRDAP	2.00%			
Greenways and Trails	1.50%			
FWCC	1.50%			
DACS - Florida Forest Service	1.50%			
Rural and Family Lands				
Protection Program	3.50%			
DEP-Aid to WMD	30.00%			
NWFWMD	7.50%			
SFWMD	35.00%			
SJRWMD	25.00%			
SRWMD	7.50%			
SWFWMD	25.00%			
TOTAL	100.00%	\$ 8,377,966.00	\$ 8,377,966.00	\$ -

[1] From the funds in Specific Appropriation 1589, an amount not to exceed the approved conservation easement value shall be provided to the Board of Trustees of the Internal Improvement Trust for the acquisition of the West Aucilla River Buffer Florida Forever project as identified on the Board of Trustees Florida Forever Priority List dated May 17, 2011, for the purpose of providing hunting access for those identified and designated as handicap hunters by the Florida Fish and Wildlife Commission. The balance of the appropriation shall be used for land acquisitions that are less-than-fee interest or for partnerships where the state's portion of the acquisition cost is no more than 50 percent.

Appropriation is funded with excess cash in the Florida Forever Trust Fund.

Florida Forever

Fiscal Year 2013-2014 Appropriation

Agency	Percent Distribution	Available Appropriation	Expenditures	Balance
DEP-State Lands [1]	35.00%	\$ 10,000,000.00	\$ 10,000,000.00	\$ -
DSL - Surplus Land Sales Proceeds [2][3][(Conservation) 4]				
Florida Communities Trust	21.00%			
Working Waterfronts Program	2.50%			
DEP-Rec & Parks	1.50%			
FRDAP	2.00%			
Greenways and Trails	1.50%			
FWCC	1.50%			
DACS - Florida Forest Service	1.50%			
Rural and Family Lands				
Protection Program	3.50%			
DEP-Aid to WMD	30.00%			
NWFWMD	7.50%			
SFWMD	35.00%			
SJRWMD	25.00%			
SRWMD	7.50%			
SWFWMD	25.00%			
TOTAL	100.00%	\$ 10,000,000.00	\$ 10,000,000.00	\$ -

^[1] From the funds in Specific Appropriation 1544, \$10M from the Florida Forever Trust Fund is provided for land acquisitions from the most recent list of the Board of Trustees of the Internal Improvement Trust Fund Florida Forever Priority List that protect Florida's military installations against encroachment. The Division of State Lands shall coordinate the prioritization of land acquisitions with the Department of Economic Opportunity for this purpose.

[3] March 2015 Reversion of Appropriation: DSL \$49,000,000 (Unfunded Appropriation)

[4] June 2016 Reversion of Appropriation: DSL \$1,000,000 (Unfunded Appropriation)

TOTAL REVERSION OF APPROPRIATION

DSL - \$50,000,000

Appropriation is funded with funds transferred from the Land Acquisition Trust Fund (\$10M) and with cash proceeds from the sale of surplus lands (\$50M) - GAA 1544 Section 53.

^[2] The remaining \$50,000,000 from the Florida Forever Trust Fund is provided from the proceeds of surplus lands identified by this assessment and determined to no longer be needed for conservation purposes by the Board of Trustees of the Internal Improvement Trust Fund. The assessment in this proviso was halted in February 2014 and funding was later reverted as noted in [3] and [4] below.

Florida Forever

Fiscal Year 2014-2015 Appropriation

Agency	Percent Distribution	Appropriation	Expenditures	Balance
			·	
DEP-State Lands [1]	35.00%	\$ 12,500,000.00	\$ 12,500,000.00	
DSL - Surplus Land Sales Proceeds (Non-Conservation) [2]		\$ 40,000,000.00	\$ 40,000,000.00	
DACS-Rural and Family Lands Protection Program [4]		\$ 5,000,000.00	\$ 5,000,000.00	
Florida Communities Trust	21.00%			
Working Waterfronts Program	2.50%			
DEP-Rec & Parks	1.50%			
FRDAP	2.00%			
Greenways and Trails	1.50%			
DEP-Office of Water Policy [3]		\$ 20,000,000.00	\$ 20,000,000.00	
FWCC	1.50%			
DACS - Florida Forest Service	1.50%			
Rural and Family Lands				
Protection Program	3.50%			
DEP-Aid to WMD	30.00%			
NWFWMD	7.50%			
SFWMD	35.00%			
SJRWMD	25.00%			
SRWMD	7.50%			
SWFWMD	25.00%			
TOTAL	100.00%	\$ 77,500,000.00	\$ 77,500,000.00	\$ -

[1] From the funds in Specific Appropriation 1583, \$2.5M from the Florida Forever Trust Fund is provided for land acquisitions that are less-than-fee interest, partnerships where the state's portion of the acquisition cost is no more than 50 percent and for conservation lands needed for springs protection, military buffering or water resource protection, and [2] \$40M from the Florida Forever Trust Fund is provided from the proceeds of surplus non-conservation lands determined to no longer be needed by the Board of Trustees of the Internal Improvement Trust Fund.

[3] The sum of \$10M from non-bond proceed funds in Specific Appropriation 1657 of chapter 2008-152, Laws of Florida, and \$10M from unexpended general revenue funds in Specific Appropriation 1544 of chapter 2013-40, Laws of Florida, shall revert immediately and are appropriated for Fiscal Year 2014-15 in nonrecurring funds from the Florida Forever Trust Fund to the Department of Environmental Protection for the purpose of providing funds to water management districts for land acquisitions, including less-than-fee that provide water resource protection or ecosystem restoration. These funds are in addition to the funds provided in Specific Approriation 1583.

[4] From the funds in Specific Appropriation 1583, \$5M from the portion of funds not associated with non-conservation land sales is provided for the Rural and Family Lands Protection program in the Department of Agriculture and Consumer Services.

Appropriation is funded with funds transferred from the Conservation and Recreation Lands Trust Fund (\$2M), Land Acquisition Trust Fund (\$2M), Cash from interest earnings in the Florida Forever Trust Fund (\$4M) and with cash proceeds from the sale of surplus non conservation lands (\$40M) - GAA 1583. In addition Cash from 2008 Non-bond proceeds (\$10M) and Cash from 2013 unexpended General Revenue funds (\$10M) is transferred to the Florida Forever Trust Fund - Section 56.

Florida Forever Fiscal Year 2015-2016 Appropriation

Agency	Percent Distribution	Appropriation	Expenditures	Balance
DEP-State Lands [1]	35.00%	\$ 17,400,000.00	\$ 17,400,000.00	\$ -
Florida Communities Trust	21.00%	, ,		
Working Waterfronts Program DEP-Rec & Parks FRDAP Greenways and Trails FWCC DACS - Florida Forest Service Rural and Family Lands Protection Program	2.50% 1.50% 2.00% 1.50% 1.50%			
DEP-Aid to WMD	30.00%			
NWFWMD	7.50%			
SFWMD	35.00%			
SJRWMD	25.00%			
SRWMD	7.50%			
SWFWMD	25.00%			
TOTAL	100.00%	\$ 17,400,000.00	\$ 17,400,000.00	\$ -

[1] Funds in Specific Appropriation 1570 shall be used for land acquisition for projects on the approved Acquisition and Restoration Council's priority list pursuant to section 259.105, Florida Statutes.

Appropriation is funded with funds transferred from General Revenue (\$2,243,794) and the Land Acquisition Trust Fund (\$15,156,206)

Florida Forever Fiscal Year 2016-2017 Appropriation

Agency	Percent Distribution	Appropriation	Expenditures	Balance
DEP-State Lands [1]	35.00%	\$ 15,156,206.00	\$ 15,156,206.00	
DACS-Rural and Family Lands Protection Program [2]		\$ 35,000,000.00	\$ 35,000,000.00	
Florida Communities Trust [3]	21.00%	\$ 10,000,000.00	\$ 10,000,000.00	
Working Waterfronts		, ,	, ,	
Program	2.50%			
DEP-Rec & Parks	1.50%			
FRDAP	2.00%			
Greenways and Trails	1.50%			
FWCC	1.50%			
DACS - Florida Forest Service	1.50%			
Rural and Family Lands				
Protection Program	3.50%			
DEP-Aid to WMD	30.00%			
NWFWMD	7.50%			
SFWMD	35.00%			
SJRWMD	25.00%			
SRWMD	7.50%			
SWFWMD	25.00%			
TOTAL	100.00%	\$ 60,156,206.00	\$ 60,156,206.00	\$ -

[1] Funds provided in Specific Appropriation 1583, (\$15,156,206) are also provided for land acquisition projects for projects on the approved Acquisition and Restoration Council's priority list pursuant to section 259.105, Florida Statutes. Funds from Specific Appropriation 1533 may also be provided to the water management districts as provided in section 259.105 (12), Florida Statutes, to fund water resource development projects intended to achieve the goal of ensuring that sufficient quantities of water are available to meet current and future needs of natural systems and the citizens of the state as specified in section 259.105 (2) (a) 5., Florida Statutes.

[2] From the funds in Specific Appropriation 1533, \$35M in nonrecurring funds from the Florida Forever Trust Fund is provided to the Department of Agriculture and Consumer Services for the acquisition of agricultural lands through perpetual conservation easements and other perpetual less-than-fee techniques, which will achieve the objectives of Florida Forever and section 570.71, Florida Statutes.

[3] Funds in Specific Appropriation 1534 (\$10M) are provided for the Florida Communities Trust Program.

Appropriation is funded with funds transferred from General Revenue (\$2,831,162), Land Acquisition Trust Fund (\$53,939,817) and Cash from interest earnings in the Florida Forever Trust Fund (\$3,385,227)

Florida Forever Fiscal Year 2017-2018 Appropriation

	Percent			
Agency	Distribution	Appropriation	Expenditures	Balance
DEP-State Lands	35.00%			
Florida Communities Trust	21.00%			
Working Waterfronts	21,0070			
Program	2.50%			
DEP-Rec & Parks	1.50%			
FRDAP	2.00%			
Greenways and Trails	1.50%			
FWCC	1.50%			
DACS - Florida Forest Service	1.50%			
Rural and Family Lands				
Protection Program	3.50%			
DEP-Aid to WMD	30.00%			
NWFWMD	7.50%			
SFWMD	35.00%			
SJRWMD	25.00%			
SRWMD	7.50%			
SWFWMD	25.00%			
TOTAL	100.00%	\$ -	\$ -	\$ -

Appropriation was not funded by the legislature in 2017-2018

Florida Forever

Fiscal Year 2018-2019 Appropriation As of June 30, 2024

	Percent		Expenditures as of												
Agency	Distribution	Appropriation	6/30/24		July	August	September	October	November	December	Bey	ond 6 Months		Total	Balance
DEP-State Lands	35.00%	\$ 77,000,000.00	\$ 77,000,000.00										\$ '	77,000,000.00	
Florida Communities Trust	21.00%	\$ 10,000,000.00	\$ 9,325,528.00	\$	-	s -	\$ 82,199.10	s -	s -	\$ 306,248.70	\$	286,024.20	s :	10,000,000.00	\$ -
Working Waterfronts Program	2.50%	\$ 2,000,000.00	\$ 52,460.00	\$	_	s -	\$ 588,399.09	s -	s -	s -	\$	529,200.00	s	1,170,059.09	\$ 829,940.91
DEP-Rec & Parks	1.50%	/ /													,
FRDAP (Grants) [1]	2.00%	\$ 4,454,827.96	\$ 4,454,827.96										\$	4,454,827.96	\$ -
Greenways and Trails	1.50%														
FWCC	1.50%														
DACS - Florida Forest Service	1.50%														
Rural and Family Lands Protection Program	3.50%														
DEP-Aid to WMD	30.00%														
NWFWMD	7.50%														
SFWMD	35.00%														
SJRWMD	25.00%														
SRWMD	7.50%														
SWFWMD	25.00%														
TOTAL	100.00%	\$ 93,454,827.96	\$ 90,832,815.96	\$	-	S -	\$ 670,598.19	S -	s -	\$ 306,248.70	\$	815,224.20	\$ 9	92,624,887.05	\$ 829,940.91

[1] February 2020 Reversion of Appropriation: FRDAP \$305,037.86; June 2020 Reversion of Appropriation: FRDAP \$350,000; June 2021 Reversion of Appropriation: FRDAP \$869,623.26, August 2022 Reversion of Appropriation: FRDAP \$20,510.92

Appropriation is funded with funds transferred from General Revenue (\$71,964,756), the Land Acquisition Trust Fund (\$13,035,244) and Cash from interest earnings in the Florida Forever Trust Fund (\$10M) GAA 1548-A

Florida Forever Fiscal Year 2019-2020 Appropriation As of June 30, 2024

	Percent		Expenditures as of					Projected	l Cash Needs				
Agency	Distribution	Appropriation	6/30/24	Jul	ly	August	September	October	November	December	Beyond 6 Months	Total	Balance
DEP-State Lands	35.00%	\$ 33,000,000.00	\$ 33,000,000.00								S	33,000,000.00	
Florida Communities Trust	21.00%												
Working Waterfronts Program	2.50%	\$ 1,500,000.00	\$ 825.00	\$	- s	-	s -	s -	s -	s -	s - s	825.00	\$ 1,499,175.00
DEP-Rec & Parks	1.50%												
FRDAP (Grants)	2.00%												
Greenways and Trails	1.50%												
FWCC	1.50%												
DACS - Florida Forest Service	1.50%												
Rural and Family Lands Protection Program	3.50%												
DEP-Aid to WMD	30.00%												
NWFWMD	7.50%												
SFWMD	35.00%												
SJRWMD	25.00%												
SRWMD	7.50%												
SWFWMD	25.00%												
TOTAL	100.00%	\$ 34,500,000.00	\$ 33,000,825.00	\$	- S	-	\$ -	s -	s -	s -	S - S	33,000,825.00	\$ 1,499,175.00

Appropriation is funded with funds transferred from the Land Acquisition Trust Fund (\$29M) and Cash in the Florida Forever Trust Fund (\$4M) GAA 1607 In addition, the Legislature appropriated and funded \$1.5M to the Stan Mayfield Working Waterfronts Program in General Revenue for Florida Forever..

Florida Forever

Fiscal Year 2020-2021 Appropriation As of June 30, 2024

			Expenditures as of		Projected Cash Needs														
Agency		Appropriation	6/30/24	July	August		September		October		November		December	Bey	ond 6 Months		Total		Balance
DEP-State Lands	[1]	\$ 67,000,000.00	\$ 67,000,000.00													\$	67,000,000.00		
Florida Communities Trust	[1]	\$ 10,000,000.00	\$ 4,253,665.00	\$ 856,570.00	s -	s	1,898,250.00	\$	-	\$	1,500,000.00	s	1,488,000.00	s	-	s	9,996,485.00	s	3,515.00
Working Waterfronts																			
Program	[1]	\$ 2,000,000.00		\$ -	s -	\$	-	\$	-	\$	-	\$	-	\$	-	\$	-	\$	2,000,000.00
DEP-Rec & Parks																			
FRDAP (Grants)	[2][3]	\$ 11,416,895.06	\$ 9,353,124.54	\$ -	s -	\$	-	\$	-	\$	-	S	-	\$	-	\$	9,353,124.54	\$	2,063,770.52
Greenways and Trails																			
FWCC																			
DACS - Florida Forest Service																			
Rural and Family Lands Protection Program																			
DEP-Aid to WMD																			
NWFWMD																			
SFWMD																			
SJRWMD																			
SRWMD																			
SWFWMD																			
TOTAL		\$ 90,416,895.06	\$ 80,606,789.54	\$ 856,570.00	s -	\$	1,898,250.00	\$	-	\$	1,500,000.00	s	1,488,000.00	s	-	s	86,349,609.54	\$	4,067,285.52

[1] The Legislature appropriated \$79M in the Land Acquisition Trust Fund

[2] The Legislature appropriated \$6,342,750 in General Revenue and \$6M in the Florida Forever Trust Fund

Each appropriation is funded with cash in the respective fund: Land Acquisition Trust Fund (\$79M) GAA 1583,1583A,1584, Florida Forever Trust Fund (\$6M), and General Revenue (\$6,342,750) GAA 1729

Florida Forever Fiscal Year 2021-2022 Appropriation As of June 30, 2024

		Expenditures as of				Projected	Cash Needs					
Agency	Appropriation	6/30/24	July	August	September	October	November	December	Beyond 6 Months	Total]	Balance
DEP-State Lands [1]	\$ 100,000,000.00	\$ 25,901,615.18	\$ 71,627,495.02	\$ 2,470,889.80	\$ -	\$ -	\$ -	S -	S -	\$ 100,000,000.00	\$	-
Florida Communities Trust												
Working Waterfronts Program												
DEP-Rec & Parks												
FRDAP (Grants) [2]	\$ 1,998,099.00	\$ 944,339.29	\$ -	\$ -	\$ -	\$ -	\$ -	\$ -	s -	\$ 944,339.29	\$	1,053,759.71
Greenways and Trails												
FWCC												
DACS - Florida Forest Service												
Rural and Family Lands Protection Program												
DEP-Aid to WMD												
NWFWMD												
SFWMD												
SJRWMD												
SRWMD												
SWFWMD												
TOTAL	\$ 101,998,099.00	\$ 26,845,954.47	\$ 71,627,495.02	\$ 2,470,889.80	\$ -	\$ -	\$ -	s -	S -	\$ 100,944,339.29	\$	1,053,759.71

- [1] The Legislature appropriated \$100M in the Land Acquisition Trust Fund
- [2] The Legislature appropriated \$1,998,100 in the Florida Forever Trust Fund

Each appropriation is funded with cash in the respective fund: Land Acquisition Trust Fund (\$100M) GAA 1557, Florida Forever Trust Fund (\$1,998,100) GAA 1692A

Florida Forever Fiscal Year 2022-2023 Appropriation As of June 30, 2024

		Expenditures as of	Projected Cash Needs														
Agency	Appropriation	6/30/24		July		August		September		October		November	December	Be	yond 6 Months	Total	Balance
DEP-State Lands [1]	\$ 100,000,000.00	\$ 1,168,636.45	\$	-	\$	1,993,555.22	\$	1,929,329.52	\$	45,982,444.02	\$	349,445.02	\$ 584,071.52	\$	47,992,518.25	\$ 100,000,000.00	\$ -
Florida Communities Trust																	
Working Waterfronts Program																	
DEP-Rec & Parks																	
FRDAP (Grants) [1]	\$ 10,684,467.50	\$ 50,000.00	\$	-	\$	-	\$	-	\$	-	\$	-	\$ -	\$	10,634,467.50	\$ 10,684,467.50	\$ -
Greenways and Trails																	
FWCC																	
DACS - Florida Forest Service																	
Rural and Family Lands Protection Program																	
DEP-Aid to WMD																	
NWFWMD																	
SFWMD																	
SJRWMD																	
SRWMD																	
SWFWMD																	
TOTAL	\$ 110,684,467.50	\$ 1,218,636.45	\$	-	\$	1,993,555.22	\$	1,929,329.52	\$	45,982,444.02	\$	349,445.02	\$ 584,071.52	\$	58,626,985.75	\$ 110,684,467.50	\$ -

[1] The Legislature appropriated \$110,721,968 in the Land Acquisition Trust Fund

Each appropriation is funded with cash in the respective fund: Land Acquisition Trust Fund (\$100M) GAA 1602 and (\$10,721,968) GAA 1754

Florida Forever Fiscal Year 2023-2024 Appropriation As of June 30, 2024

		Expenditures as of	Projected Cash Needs														
Agency	Appropriation	6/30/24	July		August		September		October		November		December	В	eyond 6 Months	Total	Balance
DEP-State Lands [1]	\$ 100,000,000.00	\$ 4,906,395.50	\$ -	\$	-	\$	-	\$	-	\$	-	\$	-	\$	180,792,843.40	\$ 185,699,238.90	\$ (85,699,238.90)
Florida Communities Trust [1]	\$ 15,000,000.00	s -	\$ _	s	-	\$	-	\$	-	\$	-	\$	_	\$	-	\$ -	\$ 15,000,000.00
Working Waterfronts Program																	
DEP-Rec & Parks																	
FRDAP (Grants)	\$ 11,233,087.00	s -	\$ -	\$	-	\$	-	\$	-	\$	-	\$	-	\$	11,096,168.92	\$ 11,096,168.92	\$ 136,918.08
Greenways and Trails																	
FWCC																	
DACS - Florida Forest Service																	
Rural and Family Lands Protection Program																	
DEP-Aid to WMD																	
NWFWMD																	
SFWMD																	
SJRWMD																	
SRWMD																	
SWFWMD																	
TOTAL	\$ 126,233,087.00	\$ 4,906,395.50	\$ -	\$	-	\$	-	\$	-	\$	-	\$	-	\$	191,889,012.32	\$ 196,795,407.82	\$ (70,562,320.82)

[1] The Legislature appropriated \$126,233,087 in the Land Acquisition Trust Fund

Each appropriation is funded with cash in the respective fund: Land Acquisition Trust Fund (\$100M) GAA 1641, (\$15M) GAA 1642, and (\$11,233,087) GAA 1796



DEPARTMENT OF ENVIRONMENTAL PROTECTION Division of State Lands



Florida Forever Expenditure Acres

Expenditure Type	Acres Acquired
Fee Acquisitions	286,820.62
Conservation Easements	133,187.49
TOTAL DSL	420,008.11
Fee Acquisitions (Funded with Non-Conservation Surplus Proceeds)	9,553.77
Conservation Easements (Funded with Non-Conservation Surplus Proceeds)	26,408.67
TOTAL DSL - NC PROCEEDS	35,962.44

^{*} In accordance with F.S. 259.105 (3)



DEPARTMENT OF ENVIRONMENTAL PROTECTION Division of State Lands



Florida Forever Approved Commitments

Project	Parcel/Capital Project Title	County	Acres		rchase Price/ tract Amount	Anticipated Board Approval/Contract Date	Anticipated Closing/ Expenditure Date
DSL - Land Acquisition							
Appraisals, Surveys, Title and Closing Services				\$	384,070.16	June 1, 2024	June 30, 2024
		Sub-Total		\$	384,070.16		
Florida Keys Ecosystem	MCLA - HFH-Biggar	Monroe	9.84	\$	320,000.00	February 5, 2024	July 3, 2024
Garcon Ecosystem	Smith, William O.	Santa Rosa	63.40	\$	350,000.00	March 21, 2024	July 19, 2024
Lake Hatchineha Watershed	Creek Legacy Ranch, LLC	Polk	1,342.00	\$	36,108,050.00	March 26, 2024	July 24, 2024
Yarborough Ranch	Edward Yarborough Ranches, Inc.	Seminole	1,360.00	\$	34,500,000.00	March 26, 2024	July 24, 2024
Kissimmee-St. Johns River Connector	Double K Ranch LLC	Okeechobee	385.30	\$	1,875,000.00	March 27, 2024	July 25, 2024
Appraisals, Surveys, Title and Closing Services				\$	248,611.69	July 1, 2024	July 31, 2024
		Sub-Total	3,160.54	\$	73,401,661.69		
Heartland Wildlife Corridor	Skipper Cattle Corp	Highlands	467.60	\$	2,050,000.00	April 10, 2024	August 8, 2024
Heartland Wildlife Corridor	Rocking Cross Ranch, Inc.	Highlands	227.00	\$	1,067,000.00	April 17, 2024	August 15, 2024
Heartland Wildlife Corridor	Rocking Cross Ranch, Inc. (Hardee)	Hardee	195.31	\$	873,000.00	April 17, 2024	August 15, 2024
Florida Keys Ecosystem	MCLA - Sakowski	Monroe	2.50	\$	125,000.00	April 26, 2024	August 23, 2024
Cavo Costa Island	SCHOEBERL ROBERT + FAITH	Lee	0.30	\$	70,000.00	May 3, 2024	August 31, 2024
Appraisals, Surveys, Title and Closing Services				\$	248,611.69	August 1, 2024	August 31, 2024
		Sub-Total	892.71	\$	4,433,611.69		
Wolfe Creek State Forest	Bob & Sherry Pridgen & Jennifer Raye Henry	Santa Rosa	101.66	\$	981,400.00	May 7, 2024	September 4, 2024
Coupon Bight/Key Deer	MCLA - Tailored Homes, LLC	Monroe	0.12	\$	55,000.00	May 20, 2024	September 17, 2024
Coupon Bight/Key Deer	MCLA - Weinstein Rev Trust	Monroe	1.01	\$	67,200.00	May 20, 2024	September 17, 2024
Coupon Bight/Key Deer	MCLA - Yingst	Monroe	1.04	\$	80,000.00	May 20, 2024	September 17, 2024
Florida Keys Ecosystem	MCLA - Nelson	Monroe	12.09	\$	200,000.00	May 20, 2024	September 17, 2024
Middle Chipola River	Richard L Hinson III, James Randall Hinson & Mark Edward H	Jackson	49.80	\$	297,550.00	May 20, 2024	September 17, 2024
Cayo Costa Island	Carter Land and Cattle LC	Lee	0.74	\$	80,000.00	May 22, 2024	September 19, 2024
Fakahatchee Strand	Bille D and Evelyn C .Denmark	Collier	2.50	S	2,475.00	May 22, 2024	September 19, 2024
Lake Wales Ridge Ecosystem	Patricia K. Fox, William J. Fox, Jr, and John J. Fox	Highlands	0.23	\$	1,800.00	May 22, 2024	September 19, 2024
Appraisals, Surveys, Title and Closing Services		- Lagarina	,,	\$	398,071.19	September 1, 2024	September 30, 2024
		Sub-Total	169.19	\$	2,163,496.19		
Elacida Varra Elacardon	MCI A Addison Allon Lining Tours	Monroe	17.71	\$	600,000.00	May 20, 2024	October 17, 2024
Florida Keys Ecosystem Appraisals, Surveys, Title and Closing Services	MCLA - Atkinson, Allen - Living Trust	Monroe	17./1	<u>s</u>	248,611.69 #	October 1, 2024	October 31, 2024
Appraisals, Surveys, The and Closing Services		Sub-Total	17,71	<u> </u>	848,611.69	October 1, 2024	October 51, 2024
					<u> </u>		
Appraisals, Surveys, Title and Closing Services				\$	248,611.69	November 1, 2024	November 30, 2024
		Sub-Total		\$	248,611.69		
	Settlement of Eminent Domain Cases - Stipulated Final	C III	27/4		420.024.57	15 2004	2024 2025
Save Our Everglades - Eminent Domain Appraisals, Surveys, Title and Closing Services	Judgments, etc.	Collier	N/A	\$	438,834.57 2,358,994.05	June 15, 2004 2024-2025	2024-2025 2024-2025
Appearsais, surveys, The and Closing Services				Φ	4,330,394.03	2024-2023	2024-2023
		Sub-Total	_	\$	2,797,828.62		
		Grand Total	4,240.15	\$	84,277,891.73		
			7,270.13	φ	0-1,2/1/0/1.//		

DEPARTMENT OF ENVIRONMENTAL PROTECTION Division of State Lands





Florida Forever Anticipated Acquisitions, Capital Project Expenditures, Incidentals Cost by Board Approval or Contract Date

Project	Parcel/Capital Project Title	County	Acres	Purchase Price/ Contract Amount	Anticipated Board Approval/Contract Date	Anticipated Closing/ Expenditure Date
DSL - Land Acquisition						
Apalachicola River and Bay	Cat Point Investments LLC	Franklin	4.13		2024-2025	2024-2025
Apalachicola River and Bay	Shuler Limited Partnership	Franklin	1,573.30		2024-2025	2024-2025
Aucilla/Wacissa Watershed	Adams Moon Lake Ranch LLC	Madison	1,126.67		2024-2025	2024-2025
Aucilla/Wacissa Watershed	Curtis S & Sara M Kiser	Jefferson	114.32		2024-2025	2024-2025
Aucilla/Wacissa Watershed	North Florida Timber Holdings, LLC	Jefferson	1,194.00		2024-2025	2024-2025
Aucilla/Wacissa Watershed	Scott and Ngoc Phem Adams	Madison	227.56		2024-2025	2024-2025
Bar B Ranch	Bar-B Ranch Inc.	Martin	1,688.00		2024-2025	2024-2025
Bear Creek Forest	Bear Creek Timber LLC C/O Larson & Mcgowing LLC	Bay	12,248.00		2024-2025	2024-2025
Carr Farm / Price's Scrub	Anmarc Properties LLC	Marion	46.00		2024-2025	2024-2025
Catfish Creek	The Florida Future Farmers of America Foundation, Inc.	Polk	112.60		2024-2025	2024-2025
Cayo Costa Island	Alex Wilkes	Lee	0.34		2024-2025	2024-2025
Cavo Costa Island	Dawna Oberg	Lee	0.18		2024-2025	2024-2025
Cavo Costa Island	JAMES C + SANDRA B WILSON TRUST	Lee	0.52		2024-2025	2024-2025
Cayo Costa Island	UZZELL RONALD W TR	Lee	0.30		2024-2025	2024-2025
Charlotte Harbor Estuary	Conservation Foundation of the Gulf Coast	Sarasota	20.00		2024-2025	2024-2025
Charlotte Harbor Estuary Charlotte Harbor Estuary	T & G Tower Corporation Inc.	Sarasota Charlotte	35.10		2024-2025	2024-2025
Coastal Headwaters Longleaf Forest	Shades Mtn TimberCo FL, LLC	Santa Rosa	5,909.50		2024-2025	2024-2025
Coupon Bight/Key Deer	Hussey, Michael R. & Rose Elizabeth	Monroe	0.96		2024-2025	2024-2025
Coupon Bight/Key Deer	MCLA - Ansell (So Pines)	Monroe	0.12		2024-2025	2024-2025
Coupon Bight/Key Deer	MCLA - Easter	Monroe	0.09		2024-2025	2024-2025
Coupon Bight/Key Deer	Tropical Isles, Inc	Monroe	53.68		2024-2025	2024-2025
Deer Creek Ranch	Deer Creek Ranch, LLC and Deer Creek Family Ranch, LLC	DeSoto	5,699.80		2023-2024	2024-2025
Devil's Garden	ALICO, INC - Phase 1-A	Collier, Hendry	4,121.00		2024-2025	2024-2025
Etoniah/Cross Florida Greenway	Abram Yates	Marion	4.00		2024-2025	2024-2025
Fakahatchee Strand	Curtis J Hague and Judy A Hague	Collier	2.50		2024-2025	2024-2025
Fakahatchee Strand	Elizabeth Kelley, Robert Kelley, Kathleen Kelley Redman	Collier	2.50		2024-2025	2024-2025
Fakahatchee Strand	George H. Toomey	Collier	2.50		2024-2025	2024-2025
Fakahatchee Strand	Gertrude K Eubanks Revocable Trust	Collier	2.50		2024-2025	2024-2025
Fakahatchee Strand	John L Dantagnan, Jr etal	Collier	4.38		2024-2025	2024-2025
Fakahatchee Strand	Ted Monahan	Collier	2.50		2024-2025	2024-2025
Florida Keys Ecosystem	MCLA - Ansell (Crains)	Monroe	0.34		2024-2025	2024-2025
Florida Keys Ecosystem	MCLA - Espinosa Rev Trust	Monroe	0.14		2024-2025	2024-2025
Florida Keys Ecosystem	MCLA - Marshall Rev Trust	Monroe	0.11		2024-2025	2024-2025
Florida Keys Ecosystem	Ocean Isles Trust	Monroe	58.33		2024-2025	2024-2025
Floyd's Mound	Red Hills Land Conservation LLC	Madison	42.25		2024-2025	2024-2025
Garcon Ecosystem	Santa Rosa Business Holdings, Limited Partnership	Santa Rosa	41.70		2024-2025	2024-2025
Gardner Marsh	Bronsons LLP	Osceola	5,957,90		2024-2025	2024-2025
Green Swamp	Osprey Unit, LLC	Polk	763.90		2024-2025	2024-2025
Green Swamp	Skaggs, Christopher S & Amy W / Vinson, Joshua L & Brenda	Polk	-		2024-2025	2024-2025
Green Swamp	Watkins, Earl Lee & Kathy S	Polk	355.00		2024-2025	2024-2025
Heartland Wildlife Corridor	Circle 9 Ranch LLC	Highlands	124.50		2024-2025	2024-2025
Heartland Wildlife Corridor	Dark Hammock Legacy Ranch, LLC	Highlands	1.976.70		2023-2024	2024-2025
Heartland Wildlife Corridor	Mid-State Ranch, Inc and Hammock Flats, LLC	Highlands	390.00		2024-2025	2024-2025
Heather Island / Oklawaha River	Marshall Swamp LLC	Marion	566.60		2024-2025	2024-2025
Hixtown Swamp	Two Crows Ranch LLC	Madison	2.873.00		2024-2025	2024-2025
Hixtown Swamp Hosford Chapman's Rhododendron Protection Zone		Gadsden	2,873.00		2024-2025	2024-2025
Indian River Lagoon Blueway		Volusia	2,049.50		2024-2025	2024-2025
	Stewart Family Properties, LLC, et al					
Kissimmee-St. Johns Connector	Padgett Creek LLC	Okeechobee	646.30		2023-2024	2024-2025
Kissimmee-St. Johns River Connector	TCC Ranch, LLC	Indian River	1,052.90		2024-2025	2024-2025
Lake Wales Ridge Ecosystem	Alicia Valazquez	Highlands	1.03		2024-2025	2024-2025
Lake Wales Ridge Ecosystem	Antonio Ruiz	Highlands	0.25		2024-2025	2024-2025

D	Parasi/Cari4 1 P. 1 (784)	Count	A av	Purchase Price/	Anticipated Board	Anticipated Closing
Project OSL - Land Acquisition Continued	Parcel/Capital Project Title	County	Acres	Contract Amount	Approval/Contract Date	Expenditure Date
1						
ake Wales Ridge Ecosystem	Barbara Buday	Highlands	0.46		2023-2024	2024-2025
ake Wales Ridge Ecosystem	Brian Yacoboni	Highlands	1.10		2024-2025	2024-2025
ake Wales Ridge Ecosystem	Christopher J. and Tonya D. Smith	Highlands	0.59		2024-2025	2024-2025
ake Wales Ridge Ecosystem	David Anderson	Highlands	0.30		2024-2025	2024-2025
ake Wales Ridge Ecosystem	Day Investment and Consulting LLC	Highlands	0.51		2024-2025	2024-2025
ake Wales Ridge Ecosystem	Eckle and Hattie Southard	Highlands	0.52		2024-2025	2024-2025
ake Wales Ridge Ecosystem	Ermelindo d Calderon and Rafael Diaz Calderon	Highlands	0.34		2024-2025	2024-2025
ake Wales Ridge Ecosystem	Hughie B Chumney Jr & Virginia G Chumney	Polk	12.45		2024-2025	2024-2025
ake Wales Ridge Ecosystem	JJW Inc	Highlands	100.00		2024-2025	2024-2025
ake Wales Ridge Ecosystem	K & A's Production Inc	Highlands	0.56		2024-2025	2024-2025
ake Wales Ridge Ecosystem	Miguel F. Acum Escobedo and Maria C. Rodriguez Quinones	Highlands	-		2024-2025	2024-2025
ake Wales Ridge Ecosystem	Odessa Shaw	Highlands	0.27		2024-2025	2024-2025
ake Wales Ridge Ecosystem	Ridgeland Ag Corp	Highlands	421.90		2024-2025	2024-2025
ake Wales Ridge Ecosystem	Stuart L. and Lois M. Burgess	Highlands	0.26		2024-2025	2024-2025
ake Wales Ridge Ecosystem	The Robert A. Snow Revocable Living Trust	Highlands	0.23		2024-2025	2024-2025
ake Wales Ridge Ecosystem	Tyler Shay Nelson	Highlands	0.32		2024-2025	2024-2025
ake Wales Ridge Ecosystem	Zaida Valle Rodriguez	Highlands	0.26		2024-2025	2024-2025
ower Suwannee River and Gulf Watershed	Janet J. Scott	Levy	90.50		2023-2024	2024-2025
iddle Chipola River	Fred M Webb Sr Trustee	Jackson	76.00		2023-2024	2024-2025
yakka Ranchlands	Quail Creek Farms, Inc	Hardee	2,649.80		2023-2024	2024-2025
orth Waccasassa Flats	Carroll, Robert R & Lori T	Gilchrist	538.30		2024-2025	2024-2025
sceola Pine Savannas	Bull Creek Investment Properties LLC	Osceola	984.00		2024-2025	2024-2025
sceola Pine Savannas	David H. McCorkle	Osceola	997.00		2024-2025	2024-2025
eace River Refuge	D D Geraci Trust & Charles King Trust	DeSoto	716.30		2024-2025	2024-2025
erdido Pitcher Plant Prairie	Sue Anne Spychala	Escambia	6.80		2023-2024	2024-2025
inhook Swamp	Herbert D. & LaWanda G. Thomas	Columbia	402.10		2024-2025	2024-2025
anch Reserve	Kenansville Ranch LLC	Osceola	7,620.88		2024-2025	2024-2025
ed Hills Conservation	Foshalee Slough LLC	Leon	956.00		2023-2024	2024-2025
ed Hills Conservation	Gem Land Co	Leon	3,516.30		2024-2025	2024-2025
outh Walton County Ecosystem	Shadab Zafar	Walton	8.79		2024-2025	2024-2025
outh Walton County Ecosystem	Thomas L Catanese	Walton	5.50		2024-2025	2024-2025
trategic Managed Area Lands List	Ann Van Landingham & Ruth King	Putnam	9.45		2023-2024	2024-2025
trategic Managed Area Lands List	Israel Jeremy Batson, Helene Symons	Brevard	7.16		2024-2025	2024-2025
trategic Managed Area Lands List	Joe Ann Hill	Pasco	16.00		2024-2025	2024-2025
trategic Managed Area Lands List	Nosilla Properties LLC Et Al	Charlotte	7.12		2023-2024	2024-2025
rategic Managed Area Lands List	Ronnie K Hamilton	Sumter	24.10		2024-2025	2024-2025
rategic Managed Area Lands List	The Land Trust of Dade County Inc	Miami-Dade	0.19		2024-2025	2024-2025
erra Ceia	John E Angelo and Keri Behrens Angelo	Manatee	98.27		2024-2025	2024-2025
pper Shoal River	Trust for Public Land	Walton	2,482.80		2024-2025	2024-2025
olusia Conservation Corridor	Daryl M Carter Trust	Volusia	1,339.00		2024-2025	2024-2025
accasassa Watershed	John and Lisa Verscharen	Levy	286.00		2024-2025	2024-2025
			430.67		2024-2025	2024-2025
Vaccasassa Watershed	Legacy Timber LLC	Levy				
accasassa Watershed	WMB Land LLC	Levy	1,994.00		2024-2025	2024-2025
akulla Springs Protection Zone	BRYANT MICKEY D & LIZA G	Wakulla	19.46		2024-2025	2024-2025
akulla Springs Protection Zone	Emmitt C. Ferrell III & Sheryl E. Barwick	Wakulla	368.18		2024-2025	2024-2025
Withlacoochee River Corridor	Scott and Ngoc Phem Adams	Citrus	751.20		2024-2025	2024-2025

Grand Total 78,267.48 \$ 273,043,922.08



DEPARTMENT OF ENVIRONMENTAL PROTECTION Division of State Lands - Babcock Ranch

Florida Forever Expenditure Acres



Expenditure Type	Acres Acquired
Fee Acquisitions	67,618.81
Conservation Easements	
TOTAL	67,618.81

TOTAL APPROPRIATED	
FUNDS EXPENDED	\$ 309,404,572.05

^{*}A total of 73,541.51 acres were acquired to preserve the Babcock Ranch. (67,921.15 acres in Charlotte County and 5,620.36 acres in Lee County)

The Department of Environmental Protection acquired 67,618.81 acres with funds appropriated in Florida Forever specifically for the acquisition of Babcock Ranch.

An additional 302.34 acres were acquired as a donation. Lee County acquired the remaining 5,620.36 acres with County funds.

For more details of this purchase, please see the contract for sale and purchase.

^{*} In accordance with F.S. 259.105 (3)



DEPARTMENT OF ENVIRONMENTAL PROTECTION Division of State Lands - Harbor Branch

Florida Forever Expenditure Acres



Expenditure Type	Acres Acquired	
Fee Acquisitions	135.77	
Conservation Easements		
TOTAL	135.77	,

TOTAL APPROPRIATED	
FUNDS EXPENDED	\$ 18,000,000.00

The Department of Environmental Protection acquired 135.77 acres with funds appropriated in Florida Forever specifically for the acquisition of Harbor Branch.

The Florida Communities Trust acquired 247.82 acres with funds from the DCA-FCT Florida Forever appropriation. In addition, St. Lucie County contributed \$1,514,474 to the FCT towards this acquisition.

There is one warranty deed to the Board of Trustees of the Internal Improvement Trust Fund for both of these acquisitions.

For more details of this purchase, please see the contract for sale and purchase.

^{*}This was a two part acquisition, as follows:

^{*} In accordance with F.S. 259.105 (3)



DEPARTMENT OF ENVIRONMENTAL PROTECTION

Division of State Lands Florida Communities Trust Florida Forever Expenditure Acres



Expenditure Type	Acres Acquired
Fee Acquisitions	50,621.36
Conservation Easements	88.70
TOTAL	50,710.06

^{*} In accordance with F.S. 259.105 (3)



DEPARTMENT OF ENVIRONMENTAL PROTECTION Division of State Lands Florida Communities Trust

Florida Forever Approved Commitments

					Purchase Price/		Anticipated Board	d Anticipated Closing/
Project	Parcel/Capital Project Title			Acres	Contract Amount		Approval/Contract Date	Expenditure Date
Jumping Gully Preserve Phase II	20-001-FF21	Pasco County		318.00	\$	1,032,180.00	May 2, 2022	July 2, 2024
Buffer Land Acquisition	20-008-FF21	Town of Cutler Bay		8.44	\$	856,570.00	January 11, 2023	July 11, 2024
			Sub-Total _	326.44	\$	1,888,750.00		
Quay's Bayside	18-014-FF19	City of Marathon		1.95	\$	844,800.00	February 1, 2023	September 1, 2024
Oak Trails Park Expansion	18-009-FF19	City of Coconut Creek		15.00	\$	1,135,649.10	March 17, 2022	September 17, 2024
			Sub-Total _	16.95	\$	1,980,449.10		
36 Acre Park	20-005-FF21	City of Parkland		24.38	\$	1,500,000.00	April 27, 2022	November 27, 2024
			Sub-Total _	24.38	\$	1,500,000.00		
Fairlawn Acquisition	18-012-FF19	City of Miami		0.79	\$	306,248.70	January 31, 2023	December 30, 2024
Salty's Bayside	18-016-FF19	City of Marathon		1.25	\$	1,488,000.00	January 31, 2023	December 30, 2024
			Sub-Total _	2.04	\$	1,794,248.70		
Isle of Palms Park	18-013-FF19	City of Treasure Island		0.25	\$	286,024.20	January 6, 2023	January 5, 2025
			Sub-Total	0.25	\$	286,024.20		
			Grand Total	370.06	\$	7,449,472.00		



Division of State Lands Florida Communities Trust



Florida Forever Anticipated Acquisitions, Capital Project Expenditures, Incidentals Cost by Board Approval or Contract Date

			Purchase Price/	Anticipated Board	Anticipated Closing/			
Project	Parcel/Capital Project Title	Acres	Contract Amount	Approval/Contract Date	Expenditure Date			
NO ANTICIPATED PROJECTS AT THIS TIME								

Pursuant to Section 259.041, Florida Statutes appraisal reports are confidential & exempt from Section 119.07(1), Florida Statutes.



Division of State Lands

Florida Communities Trust

STAN MAYFIELD WORKING WATERFRONTS





Expenditure Type	Acres Acquired
Fee Acquisitions	8.18
Conservation Easements	
TOTAL	8.18

^{*} In accordance with F.S. 259.105 (3)

Division of State Lands Florida Communities Trust STAN MAYFIELD WORKING WATERFRONTS





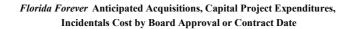
Florida Forever Approved Commitments

					Pı	ırchase Price/	Anticipated Board	Anticipated Closing/
Project		Parcel/Capital Project Title		Acres	Cor	ntract Amount	Approval/Contract Date	Expenditure Date
Blue Crab Cove, Phase Two	22-001-WW23	Brevard County		0.96	\$	1,402,000.00	June 7, 2023	September 30, 2024
			Grand Total	0.96	\$	1,402,000.00		

Division of State Lands Florida Communities Trust







Project	Parcel/Capital Project Title	Acres	Purchase Price/ Contract Amount	Anticipated Board Approval/Contract Date	Anticipated Closing/ Expenditure Date
	NO ANTICIPATED PRO	DJECTS AT T	HIS TIME		



DEPARTMENT OF ENVIRONMENTAL PROTECTION Division of Recreation & Parks

Florida Forever Expenditure Acres



Expenditure Type	Acres Acquired
Fee Acquisitions	7,787.55
Conservation Easements	-
TOTAL	7,787.55

TOTAL APPROPRIATED	
FUNDS EXPENDED	\$ 40,722,571.77

^{*} In accordance with F.S. 259.105 (3)

DEPARTMENT OF THE PARTMENT OF

DEPARTMENT OF ENVIRONMENTAL PROTECTION FRDAP

FLORIDA

Florida Forever Expenditure Acres

Expenditure Type	Acres Acquired
Fee Acquisitions	
Conservation Easements	
TOTAL	

^{*} In accordance with F.S. 259.105 (3)





Florida Forever Approved Commitments

				Purchase Price/	Anticipated Board	Anticipated Closing/
Project	Parcel/Capital Project Title	County	Acres	Contract Amount	Approval/Contract Date	Expenditure Date
Indian Trail Improvement District	Temple Park	Palm Beach	\$	50,000.00	October 29, 2021	June 30, 2024
City of Kissimmee	Oak Street Park	Osceola	\$	50,000.00	October 29, 2021	June 30, 2024
Calhoun County	Kinard Recreation Park Improvements	Calhoun	\$	50,000.00	October 11, 2021	June 30, 2024
Town of Astatula	Joe Swaffar Park Phase III	Lake	\$	50,000.00	October 29, 2021	June 30, 2024
City of Vernon	Sportsplex Park Phase III	Washington	\$	50,000.00	July 1, 2021	June 30, 2024
Town of Penney Farms	Town of Penney Farms Playground Park Renovation	Clay	\$	49,499.00	July 1, 2021	June 30, 2024
Gulf County	St. Joseph Bay Golf Club	Gulf	\$	50,000.00	July 1, 2021	June 30, 2024
City of Oviedo	River Woods Park	Seminole	\$	50,000.00	October 29, 2021	June 30, 2024
City Port St. Joe	Forest Park South	Gulf	\$	50,000.00	July 1, 2021	June 30, 2024
City of Gretna	Helen Franks Community Center Enhancements	Gadsden	\$	50,000.00	July 1, 2021	June 30, 2024
City of Port St. Joe	Washington Complex	Gulf	\$	50,000.00	July 1, 2021	June 30, 2024
Town of Havana	Havana Community Park Improvements	Gadsden	\$	50,000.00	July 1, 2021	June 30, 2024
Liberty County	Hosford Park Improvements	Liberty	\$	50,000.00	July 1, 2021	June 30, 2024
City of Cooper City	Bill Lips Park	Broward	\$	50,000.00	November 17, 2021	June 30, 2024
Putnam County	East Palatka Community Park Redevelopment	Putnam	\$	50,000.00	July 1, 2021	June 30, 2024
City of Riviera Beach	Goodmark Park	Palm Beach	\$	50,000.00	November 17, 2021	June 30, 2024
City of Mount Dora	Forest School Park	Lake	\$	50,000.00	July 1, 2021	June 30, 2024
Baker County	King Ruise Park Improvements	Baker	\$	48,600.00	July 1, 2021	June 30, 2024
City of Clewiston	Trinidad Park Play Structure (Phase III)	Hendry	\$	50,000.00	July 1, 2021	June 30, 2024
Village of Key Biscayne	Hampton Park	Miami-Dade	\$	50,000.00	November 22, 2021	June 30, 2024
City of Riviera Beach	Monroe Heights Park	Palm Beach	\$	50,000.00	November 17, 2021	June 30, 2024
City of Winter Haven	Lake Connie Recreation Elements	Polk	\$	200,000.00	November 8, 2022	June 30, 2025
City of Winter Haven	South Lake Howard Trail Nature Park Expansion	Polk	\$	200,000.00	November 10, 2022	June 30, 2025
Palm Beach County	Bert Winters Park Redevelopment Project	Palm Beach	\$	200,000.00	September 8, 2022	June 30, 2025
City of Wilton Manors	Hagen Park Improvements	Broward	\$	200,000.00	November 10, 2022	June 30, 2025
City of Coral Gables	Blue Road Neighborhood Park	Miami-Dade	\$	200,000.00	October 5, 2022	June 30, 2025
City of Miramar	Huntington Park South	Broward	\$	200,000.00	October 28, 2022	June 30, 2025
City of Parkland	Liberty Park Improvements	Broward	\$	200,000.00	September 14, 2022	June 30, 2025
City of Marianna	Jennings Field Park	Jackson	\$	200,000.00	October 28, 2022	June 30, 2025
City of Orlando	Lake Fairview Park Renovation	Orange	\$	200,000.00	October 28, 2022	June 30, 2025
Liberty County	Verteran Park Expansion Improvements	Liberty	\$	200,000.00	September 6, 2022	June 30, 2025
City of Plantation	Pine Island Park	Broward	\$	200,000.00	September 21, 2022	June 30, 2025
City of Coral Gables	Toledo & Alava Neighborhood Park	Miami-Dade	\$	200,000.00	October 5, 2022	June 30, 2025
City of Hollywood	Stan Goldman Memorial Park	Broward	\$	200,000.00	October 16, 2022	June 30, 2025
City of Aventura	Founders Park	Miami-Dade	\$	200,000.00	August 30, 2022	June 30, 2025
City of Casselberry	Wheel Park Phase 1	Seminole	\$	200,000.00	Septemer 26, 2022	June 30, 2025
City of Gainesville	Forest Park Improvements	Alachua	\$	200,000.00	September 12, 2022	June 30, 2025
City of Miami Beach	Beach View Park Improvements	Miami-Dade	\$	200,000.00	September 12, 2022	June 30, 2025
City of Dania Beach	Mullikin Park	Broward	\$	200,000.00	August 30, 2022	June 30, 2025
City of Lake Alfred	Central Park Phase II	Polk	\$	200,000.00	Septemer 14, 2022	June 30, 2025
Pasco County BOCC	Veterans Memorial Park Playground	Pasco	\$		December 28, 2022	June 30, 2025
City of Okeechobee	Cattlemen's Square	Okeechobee	\$	200,000.00	Septemer 1, 2022	June 30, 2025
City of Haines City	Myers & Wiley Field Renovations	Polk	\$		October 24, 2022	June 30, 2025
Village of Palmetto Bay	Palmetto Bay Park Improvements Phase I	Miami-Dade	\$		September 22, 2022	June 30, 2025
City of Lakeland	Lake Crago Park	Polk	\$	200,000.00	September 26, 2022	June 30, 2025
Chij of Luncium	Zant Crago I and	TOIR	ų.	200,000.00	50ptemoer 20, 2022	Julie 30, 2023

Florida Forever Approved Commitments Continued

Project Project Flack Monde Low S Contract Anneand Project Did Like Monde Low S CO0000000 September 15, 2022 June 10, 2025 Printant County Willie Needs Park Project Did Project D					Purchase Price/	Anticipated Board	Anticipated Closing/
Parton Compy Wille Wills Walls Early Davies Recordors Complex Improvements Parton \$ 11,25,000 for Springer 21, 2022 June 30, 2025 Davies Recordors Complex Improvements Parton \$ 12,000 for Springer 21, 2022 June 30, 2025 Davies Recordors Complex Improvements Parton \$ 20,000 for Springer 21, 2022 June 30, 2025 June	Project	Parcel/Capital Project Title	County	Acres	Contract Amount	Approval/Contract Date	Expenditure Date
City of Septiment 19, 2022 June 19, 2025 Pare 19, 2025 June 19, 2025	City of Cape Coral		Lee	\$	200,000.00	September 15, 2022	June 30, 2025
Carbotic Control Tands Ferry Clarbotic N. 200,000.00 October 0, 2022 Aug. 90, 2025 City of Minan Beach Minan B	Putnam County	Willie Webb Park	Broward	\$	112,500.00	September 21, 2022	June 30, 2025
Franklin S 200,000 D August 22, 2022 Juge 26, 2025 City of Minama Beach Maini Beach Sanis Pata Minima Seal Salase Pata Minima	City of Satellite Beach	Desoto Recreation Complex Improvements	Brevard	\$	112,500.00	September 19, 2022	June 30, 2025
City of Manuel Beach Manuel Beach State Park Month-Dark S 200,000 00 September 5, 2022 Inne 30, 2035	Charlotte County	Lake Betty	Charlotte	\$	200,000.00	October 10, 2022	June 30, 2025
First Course Park Rob Bandley Conservation Park Fighbands	Franklin County	Vrooman Park Improvements	Franklin	\$	200,000.00	August 22, 2022	June 30, 2025
Highlands County	City of Miami Beach	Miami Beach Skate Park	Miami-Dade	\$	200,000.00	September 6, 2022	June 30, 2025
Familia S. 200,000.00 August 22, 2022 Jane 10, 2025 City of Admired Beech	City of Orange Park	Rob Bradley Conservation Park	Clay	\$	200,000.00	September 21, 2022	June 30, 2025
City of Alantic Beach	Highlands County	Memorial Trailhead Park	Highlands	\$	199,460.00	September 7, 2022	June 30, 2025
City of Florids Main Flack Washington Park S. 200,000.00 Styley 52,023 June 30, 2025	Franklin County	SGI Playground Improvements at Lighthouse Park	Franklin	\$	200,000.00	August 22, 2022	June 30, 2025
City of North Minni Beach	City of Atlantic Beach	Donner Park Improvements	Duval	\$	185,500.00	August 16, 2022	June 30, 2025
Sun N Lakes of Softring	City of Brooksville	TVP Picnic Facilities Restroom Renovation Project	Hernando	\$	112,500.00	October 24, 2022	June 30, 2025
Islamonda, Village of Islands	City of North Miami Beach	Washington Park	Miami-Dade	\$	200,000.00	September 14, 2022	June 30, 2025
Signate	Sun N Lakes of Sebring	Main Recreation Center Playground	Highlands	\$	200,000.00	July 25, 2023	June 30, 2025
Give Neston	Islamorada, Village of Islands	Green Turtle Hammock Improvements	Monroe	\$	200,000.00	September 1, 2022	June 30, 2025
Pinellas Caurty	City of Weston	Weston Regoional Park	Broward	\$	200,000.00	October 5, 2022	June 30, 2025
Take Clarke Shores Community Park Pickleholl Court Project Palm Beach \$ 112,500,00 September 19, 2022 June 30, 2025 City of Statellite Beach Sports & Recreation Complex Improvements Berward \$ 200,000,00 October 24, 2022 June 30, 2025 Northern Palm Beach County Mirnsol Boardwark Palm Beach \$ 200,000,00 August 30, 2022 June 30, 2025 City of Cooper City Plarings Park Broward \$ 112,500,00 October 27, 2022 June 30, 2025 Nassau County Tibutary Park Nassau \$ 200,000,00 August 29, 2023 June 30, 2025 City of Newberry Accessible Playground Equipment Alachua \$ 105,000,00 August 29, 2023 June 30, 2025 City of Live Oak Baker Park Suwannee \$ \$ 50,000,00 August 25, 2022 June 30, 2025 City of Live Oak Baker Park Suwannee \$ \$ 50,000,00 August 25, 2022 June 30, 2025 City of Live Oak Azalea Park Broward \$ \$		Gator Run Park	Broward	\$	200,000.00	October 10, 2022	June 30, 2025
City of Saellite Beach Sports & Recreation Complex Improvements Breward S 200,000.00 October 24, 2022 June 30, 2025	Pinellas County	John Taylor Park Inclusive Playground Equipment	Pinellas	\$	200,000.00	August 30, 2022	June 30, 2025
Northern Palm Beach County	Lake Clarke Shores	Community Park Pickleball Court Project	Palm Beach	\$	112,500.00	September 19, 2022	June 30, 2025
City of Cape Cansweral Patrios Park Broward \$ 7,5,000.00 September 1, 2022 June 30, 2025 City of Cooper City Flamingo Park Broward \$ 112,500.00 October 27, 2022 June 30, 2025 City of Cooper City Flamingo Park Broward \$ 112,500.00 October 27, 2022 June 30, 2025 City of Newberry Accessible Playground Equipment Alachua \$ 105,000.00 August 29, 2022 June 30, 2025 City of Live Oak Baker Park Suwannee \$ 50,000.00 August 35, 2022 June 30, 2025 City of Live Oak Kehlor Recreation Center Lake \$ 50,000.00 August 30, 2022 June 30, 2025 City of Live Oak Azalen Park Broward \$ 50,000.00 August 30, 2022 June 30, 2025 City of Live Oak Azalen Park Suwannee \$ 50,000.00 August 25, 2022 June 30, 2025 City of Live Oak Azalen Park Suwannee \$ 50,000.00 August 25, 2022 June 30, 2025 City of Live Oak Azalen Park Suwannee \$ 50,000.00 October 21, 2022 June 30, 2025<	City of Satellite Beach	Sports & Recreation Complex Improvements	Brevard	\$	200,000.00	October 24, 2022	June 30, 2025
City of Cooper City Flamingo Park Broward \$ 112,500,00 October 27, 2022 June 30, 2025 Nassau County Tibutary Park Nassau \$ 200,000,00 August 29, 2023 June 30, 2025 City of Newberry Accessible Playground Equipment Alachua \$ 105,000,00 August 29, 2022 June 30, 2025 City of Live Oak Baker Park Suwannee \$ 50,000,00 August 25, 2022 June 30, 2025 City of Live Oak Baker Park Suwannee \$ 50,000,00 August 25, 2022 June 30, 2025 City of Hollywood Poinciana Park Broward \$ 50,000,00 August 35, 2022 June 30, 2025 City of Live Oak Azalea Park Broward \$ 50,000,00 August 25, 2022 June 30, 2025 City of Live Oak Azalea Park Broward \$ 50,000,00 August 25, 2022 June 30, 2025 City of Live Oak Azalea Park Roward \$ 50,000,00 Cotober 9, 2022 June 30, 2025 Okcochobee County Clif Betts Jr. Lakeside Recreation Area (Lock 7) Okee-chobee \$ 50,000,00 October 9, 2022 J	Northern Palm Beach County	Mirasol Boardwalk	Palm Beach	\$	200,000.00	August 30, 2022	June 30, 2025
Nassau County Tibutary Park Nassau \$ 200,000 0 August 29, 2023 June 30, 2025 Ciry of Newberry Accessible Playground Equipment Alachua \$ 105,000.00 August 29, 2022 June 30, 2025 City of Live Oak Baker Park Suwannee \$ 50,000.00 August 25, 2022 June 30, 2025 City of Clermont Kehlor Recreation Center Lake \$ 50,000.00 August 30, 2022 June 30, 2025 City of Hollywood Poinciana Park Broward \$ 50,000.00 August 32, 2022 June 30, 2025 City of Live Oak Azalea Park Suwannee \$ 50,000.00 August 25, 2022 June 30, 2025 City of Fellsmere Clif Betts Jr. Lakeside Recreation Arca (Lock 7) Okcechobee \$ 50,000.00 October 21, 2022 June 30, 2025 City of Fellsmere Senior League Park Indian River \$ 50,000.00 October 21, 2022 June 30, 2025 City of Fellsmere Senior League Park Indian River \$ 50,000.00 October 21, 2022 June 30, 2025 City of Fellsmere Senior League Park Indian River \$ 50,000.00	City of Cape Canaveral	Patriots Park	Brevard	\$	75,000.00	September 1, 2022	June 30, 2025
City of Newberry Accessible Playground Equipment Alachua \$ 105,000.00 August 29, 2022 June 30, 2025 City of Live Oak Baker Park Suwannee \$ 50,000.00 August 25, 2022 June 30, 2025 City of Clermont Kehlor Recreation Center Lake \$ 50,000.00 August 30, 2022 June 30, 2025 City of Hollywood Poincinan Park Broward \$ 50,000.00 February 9, 2023 June 30, 2025 City of Live Oak Azalea Park Suwanne \$ 50,000.00 February 9, 2023 June 30, 2025 Cokechobee County Clif Betts Jr. Lakeside Recreation Area (Lock 7) Okecchobee \$ 50,000.00 October 21, 2022 June 30, 2025 City of February 2003 August 25, 2022 June 30, 2025 City of Fellsmer Semior League Park India River \$ 50,000.00 October 9, 2022 June 30, 2025 City of Fellsmer Semior League Park India River \$ 50,000.00 October 9, 2022 June 30, 2025 City of Longwood Shadow Hill Park Seminole \$ 50,000.00 October 9, 2022 June 30, 2025 City of Longwood Shadow Hill Park Seminole \$ 50,000.00 September 7, 2022 June 30, 2025 City of Longwood Shadow Hill Park Seminole \$ 50,000.00 September 7, 2022 June 30, 2025 Village of Wellington Staimford Park Palm Beach \$ 50,000.00 September 26, 2022 June 30, 2025 Village of Wellington Staimford Park Palm Beach \$ 50,000.00 September 26, 2022 June 30, 2025 City of Missimmee Fortune Road Sports Complex Okecchobee \$ 50,000.00 September 28, 2022 June 30, 2025 City of Opa-Locka Ingram Park Broward \$ 50,000.00 September 28, 2022 June 30, 2025 City of Maitland Hill Recreation Park Ingrovements Broward \$ 50,000.00 September 28, 2022 June 30, 2025 City of Mebourne Riverview Park Playground Improvements Broward \$ 50,000.00 September 28, 2022 June 30, 2025 City of Mebourne Riverview Park Playground Improvements Broward \$ 50,000.00 September 29, 2022 June 30, 2025 City of Melbourne Magnolia Manor Park Playground Improvements Broward \$ 50,00	City of Cooper City	Flamingo Park	Broward	\$	112,500.00	October 27, 2022	June 30, 2025
City of Newberry Accessible Playground Equipment Alachua \$ 105,000.00 August 29, 2022 June 30, 2025 City of Live Oak Baker Park Suwannee \$ 50,000.00 August 25, 2022 June 30, 2025 City of Clermont Kehlor Recreation Center Lake \$ 50,000.00 August 30, 2022 June 30, 2025 City of Hollywood Poincinan Park Broward \$ 50,000.00 February 9, 2023 June 30, 2025 City of Live Oak Azalea Park Suwanne \$ 50,000.00 February 9, 2023 June 30, 2025 Cokechobee County Clif Betts Jr. Lakeside Recreation Area (Lock 7) Okecchobee \$ 50,000.00 October 21, 2022 June 30, 2025 City of February 2003 August 25, 2022 June 30, 2025 City of Fellsmer Semior League Park India River \$ 50,000.00 October 9, 2022 June 30, 2025 City of Fellsmer Semior League Park India River \$ 50,000.00 October 9, 2022 June 30, 2025 City of Longwood Shadow Hill Park Seminole \$ 50,000.00 October 9, 2022 June 30, 2025 City of Longwood Shadow Hill Park Seminole \$ 50,000.00 September 7, 2022 June 30, 2025 City of Longwood Shadow Hill Park Seminole \$ 50,000.00 September 7, 2022 June 30, 2025 Village of Wellington Staimford Park Palm Beach \$ 50,000.00 September 26, 2022 June 30, 2025 Village of Wellington Staimford Park Palm Beach \$ 50,000.00 September 26, 2022 June 30, 2025 City of Missimmee Fortune Road Sports Complex Okecchobee \$ 50,000.00 September 28, 2022 June 30, 2025 City of Opa-Locka Ingram Park Broward \$ 50,000.00 September 28, 2022 June 30, 2025 City of Maitland Hill Recreation Park Ingrovements Broward \$ 50,000.00 September 28, 2022 June 30, 2025 City of Mebourne Riverview Park Playground Improvements Broward \$ 50,000.00 September 28, 2022 June 30, 2025 City of Mebourne Riverview Park Playground Improvements Broward \$ 50,000.00 September 29, 2022 June 30, 2025 City of Melbourne Magnolia Manor Park Playground Improvements Broward \$ 50,00	Nassau County	Tibutary Park	Nassau	\$	200,000.00	August 29, 2023	June 30, 2025
City of Live Oak	City of Newberry	Accessible Playground Equipment	Alachua	\$	105,000.00		June 30, 2025
City of Clermont Kehlor Recreation Center Lake \$ 50,000.00 August 30, 2022 June 30, 2025	City of Live Oak	Baker Park	Suwannee	\$	50,000.00	August 25, 2022	June 30, 2025
City of Live Oak Azalea Park Suwannee \$ 50,000.00 August 25, 2022 June 30, 2025 Okcechobee County Clif Betts Jr. Lakeside Recreation Area (Lock 7) Okeechobee \$ 50,000.00 October 21, 2022 June 30, 2025 City of Fellsmere Senior League Park Indian River \$ 50,000.00 October 21, 2022 June 30, 2025 Town of Altha Altha Park Improvements Phase IV Calhoun \$ 50,000.00 August 25, 2022 June 30, 2025 City of Longwood Shadow Hill Park Seminole \$ 50,000.00 September 7, 2022 June 30, 2025 Village of Wellington Staimford Park Suwannee \$ 50,000.00 September 7, 2022 June 30, 2025 Village of Wellington Staimford Park Palm Beach \$ 50,000.00 September 26, 2022 June 30, 2025 City of Kissimmee Fortune Road Sports Complex Oscoola \$ 50,000.00 September 28, 2022 June 30, 2025 City of Foly-Locka Ingram Park Broward \$ 50,000.00 September 28, 2022 June 30, 2025 Okeechobee Sounce County Agri-Civic Center	City of Clermont	Kehlor Recreation Center	Lake	\$	50,000.00	August 30, 2022	
Okeechobee County Clif Betts Jr. Lakeside Recreation Area (Lock 7) Okeechobee \$ 50,000.00 October 21, 2022 June 30, 2025 City of Fellsmere Senior League Park Indian River \$ 50,000.00 October 9, 2022 June 30, 2025 City of Longwood Altha Park Improvements Phase IV Calboun \$ 50,000.00 August 25, 2022 June 30, 2025 Suvannee County Freedom Park Seminole \$ 50,000.00 August 31, 2022 June 30, 2025 Suvannee County Freedom Park Palm Beach \$ 50,000.00 August 31, 2022 June 30, 2025 City of Mellington Stainford Park Palm Beach \$ 50,000.00 September 26, 2022 June 30, 2025 City of Next Lock Fortune Road Sports Complex Oscola \$ 50,000.00 September 26, 2022 June 30, 2025 City of Opa-Locka Ingram Park Broward \$ 50,000.00 September 28, 2022 June 30, 2025 City of Opa-Locka Ingram Park Broward \$ 50,000.00 October 21, 2022 June 30, 2025 City of Parlamea GiB Dog Park Broward \$ 50,000.00	City of Hollywood	Poinciana Park	Broward	\$	50,000.00	February 9, 2023	June 30, 2025
City of Fellsmere Senior League Park Indian River \$ 50,000.00 October 9, 2022 June 30, 2025 Town of Altha Altha Park Improvements Phase IV Calhoun \$ 50,000.00 August 25, 2022 June 30, 2025 Givy of Longwood Shadow Hill Park Seminole \$ 50,000.00 September 7, 2022 June 30, 2025 Suwannee County Freedom Park Suwannee \$ 50,000.00 August 31, 2022 June 30, 2025 Village of Wellington Staimford Park Palm Beach \$ 50,000.00 September 26, 2022 June 30, 2025 City of Kissimmee Fortune Road Sports Complex Osceola \$ 50,000.00 September 28, 2022 June 30, 2025 City of Opa-Locka Ingram Park Broward \$ 50,000.00 September 28, 2022 June 30, 2025 Okcechobee Condition of Control o	City of Live Oak	Azalea Park	Suwannee	\$	50,000.00	August 25, 2022	June 30, 2025
Town of Altha	Okeechobee County	Clif Betts Jr. Lakeside Recreation Area (Lock 7)	Okeechobee	\$	50,000.00	October 21, 2022	June 30, 2025
City of Longwood Shadow Hill Park Seminole \$ 50,000.00 September 7, 2022 June 30, 2025 Suwannee County Freedom Park Suwannee \$ 50,000.00 August 31, 2022 June 30, 2025 Village of Wellington Staimford Park Palm Beach \$ 50,000.00 September 26, 2022 June 30, 2025 City of Kissimmee Fortune Road Sports Complex Osceola \$ 50,000.00 September 23, 2022 June 30, 2025 City of Opa-Locka Ingram Park Broward \$ 50,000.00 September 28, 2022 June 30, 2025 Okeechobee County Agri-Civic Center Okeechobee \$ 50,000.00 October 21, 2022 June 30, 2025 City of Tamarae GBJ Dog Park Broward \$ 50,000.00 October 21, 2022 June 30, 2025 City of Maitland Hill Recreation Park Improvements Orange \$ 50,000.00 October 4, 2022 June 30, 2025 City of Okeechobee Centennial Park Okeechobee \$ 50,000.00 September 8, 2022 June 30, 2025 City of Melbourne Riverview Park Playground Improvements Brevard \$ 50,000.00	City of Fellsmere	Senior League Park	Indian River	\$	50,000.00	October 9, 2022	June 30, 2025
Suwannee County Freedom Park Suwannee \$ 50,000.00 Aggust 31, 2022 June 30, 2025 Village of Wellington Staimford Park Palm Beach \$ 50,000.00 September 26, 2022 June 30, 2025 City of Kissimmee Fortune Road Sports Complex Oscoela \$ 50,000.00 September 23, 2022 June 30, 2025 City of Opa-Locka Ingram Park Broward \$ 50,000.00 September 28, 2022 June 30, 2025 Okeechobee County Agri-Civic Center Okeechobee \$ 50,000.00 October 21, 2022 June 30, 2025 City of Tamarac GBJ Dog Park Broward \$ 50,000.00 October 21, 2022 June 30, 2025 City of Maitland Hill Recreation Park Improvements Orange \$ 50,000.00 October 4, 2022 June 30, 2025 City of Meloure Centennial Park Okeechobee \$ 50,000.00 September 8, 2022 June 30, 2025 Village Palm Springs Village Center Palm Beach \$ 50,000.00 September 8, 2022 June 30, 2025 City of Melbourne Riverview Park Playground Improvements Brevard \$ 50,000.00 <td>Town of Altha</td> <td>Altha Park Improvements Phase IV</td> <td>Calhoun</td> <td>\$</td> <td>50,000.00</td> <td>August 25, 2022</td> <td>June 30, 2025</td>	Town of Altha	Altha Park Improvements Phase IV	Calhoun	\$	50,000.00	August 25, 2022	June 30, 2025
Village of Wellington Staimford Park Palm Beach \$ 50,000.00 September 26, 2022 June 30, 2025 City of Kissimmee Fortune Road Sports Complex Osceola \$ 50,000.00 September 23, 2022 June 30, 2025 City of Opa-Locka Ingram Park Broward \$ 50,000.00 September 28, 2022 June 30, 2025 City of Okechobee County Agri-Civic Center Okeechobee \$ 50,000.00 October 21, 2022 June 30, 2025 City of Tamarae GBJ Dog Park Broward \$ 50,000.00 October 21, 2022 June 30, 2025 City of Maitland Hill Recreation Park Improvements Orange \$ 50,000.00 October 4, 2022 June 30, 2025 City of Okeechobee Centennial Park Okeechobee \$ 50,000.00 September 8, 2022 June 30, 2025 Village Palm Springs Village Center Palm Beach \$ 50,000.00 September 8, 2022 June 30, 2025 City of Melbourne Riverview Park Playground Improvements Brevard \$ 50,000.00 September 9, 2022 June 30, 2025 City of Homestead JD Redd Park Miami-Dade <td< td=""><td>City of Longwood</td><td>Shadow Hill Park</td><td>Seminole</td><td>\$</td><td>50,000.00</td><td>September 7, 2022</td><td>June 30, 2025</td></td<>	City of Longwood	Shadow Hill Park	Seminole	\$	50,000.00	September 7, 2022	June 30, 2025
City of Kissimmee Fortune Road Sports Complex Osceola \$ 50,000.00 September 23, 2022 June 30, 2025 City of Opa-Locka Ingram Park Broward \$ 50,000.00 September 28, 2022 June 30, 2025 Okeechobee County Agri-Civic Center Okeechobee \$ 50,000.00 October 21, 2022 June 30, 2025 City of Tamarac GBJ Dog Park Broward \$ 50,000.00 October 21, 2022 June 30, 2025 City of Maitland Hill Recreation Park Improvements Orange \$ 50,000.00 October 4, 2022 June 30, 2025 City of Okeechobee Centennial Park Okeechobee \$ 50,000.00 September 8, 2022 June 30, 2025 City of Melbourne Riverview Park Playground Improvements Brevard \$ 50,000.00 September 8, 2022 June 30, 2025 City of Melbourne Magnolia Manor Park Playground Improvements Brevard \$ 50,000.00 September 9, 2022 June 30, 2025 City of Homestead JD Redd Park Miami-Dade \$ 50,000.00 November 4, 2022 June 30, 2025 City of Homestead Mistretta Park Miami-Dade	Suwannee County	Freedom Park	Suwannee	\$	50,000.00	August 31, 2022	June 30, 2025
City of Opa-Locka Ingram Park Broward \$ 50,000.00 September 28, 2022 June 30, 2025 Okeechobee County Agri-Civic Center Okeechobee \$ 50,000.00 October 21, 2022 June 30, 2025 City of Tamarac GBJ Dog Park Broward \$ 50,000.00 October 21, 2022 June 30, 2025 City of Maitland Hill Recreation Park Improvements Orange \$ 50,000.00 October 4, 2022 June 30, 2025 City of Okeechobee Centennial Park Okeechobee \$ 50,000.00 September 8, 2022 June 30, 2025 Village Palm Springs Village Center Palm Beach \$ 50,000.00 September 8, 2022 June 30, 2025 City of Melbourne Riverview Park Playground Improvements Brevard \$ 50,000.00 September 9, 2022 June 30, 2025 City of Melbourne Magnolia Manor Park Playground Improvements Brevard \$ 50,000.00 September 9, 2022 June 30, 2025 City of Homestead JD Redd Park Miami-Dade \$ 50,000.00 November 4, 2022 June 30, 2025 City of Homestead Mistretta Park Miami-Dade <	Village of Wellington	Staimford Park	Palm Beach	\$	50,000.00	September 26, 2022	June 30, 2025
Okechobee County Agri-Civic Center Okechobee \$ 50,000.00 October 21, 2022 June 30, 2025 City of Tamarac GBJ Dog Park Broward \$ 50,000.00 October 21, 2022 June 30, 2025 City of Maitland Hill Recreation Park Improvements Orange \$ 50,000.00 October 4, 2022 June 30, 2025 City of Okeechobee Centennial Park Okeechobee \$ 50,000.00 September 88, 2022 June 30, 2025 City of Melbourne Riverview Park Playground Improvements Brevard \$ 50,000.00 September 9, 2022 June 30, 2025 City of Melbourne Riverview Park Playground Improvements Brevard \$ 50,000.00 September 9, 2022 June 30, 2025 City of Melbourne Magnolia Manor Park Playground Improvements Brevard \$ 50,000.00 September 9, 2022 June 30, 2025 City of Homestead JD Redd Park Miami-Dade \$ 50,000.00 November 4, 2022 June 30, 2025 City of Homestead Mistretta Park Miami-Dade \$ 50,000.00 November 4, 2022 June 30, 2025 Northern Palm Beach County Abacoa II - Preserve Struct	City of Kissimmee	Fortune Road Sports Complex	Osceola	\$	50,000.00	September 23, 2022	June 30, 2025
City of Tamarac GBJ Dog Park Broward \$ 50,000.00 October 21, 2022 June 30, 2025 City of Maitland Hill Recreation Park Improvements Orange \$ 50,000.00 October 4, 2022 June 30, 2025 City of Okeechobee Centennial Park Okeechobee \$ 50,000.00 Septemer 28, 2022 June 30, 2025 Village Palm Springs Village Center Palm Beach \$ 50,000.00 September 8, 2022 June 30, 2025 City of Melbourne Riverview Park Playground Improvements Brevard \$ 50,000.00 September 9, 2022 June 30, 2025 City of Homestead JD Redd Park Miami-Dade \$ 50,000.00 November 4, 2022 June 30, 2025 City of Homestead JD Redd Park Miami-Dade \$ 50,000.00 November 4, 2022 June 30, 2025 Northern Palm Beach County Abacoa II - Preserve Structures Palm Beach \$ 50,000.00 November 4, 2022 June 30, 2025 Town of Bay Harbor Islands 92nd Street Park Miami-Dade \$ 50,000.00 August 26, 2022 June 30, 2025 City of Key Colony Beach 8th Street Park Monroe <td>City of Opa-Locka</td> <td>Ingram Park</td> <td>Broward</td> <td>\$</td> <td>50,000.00</td> <td>September 28, 2022</td> <td>June 30, 2025</td>	City of Opa-Locka	Ingram Park	Broward	\$	50,000.00	September 28, 2022	June 30, 2025
City of MaitlandHill Recreation Park ImprovementsOrange\$ 50,000.00October 4, 2022June 30, 2025City of OkeechobeeCentennial ParkOkeechobee\$ 50,000.00Septemer 28, 2022June 30, 2025Village Palm SpringsVillage CenterPalm Beach\$ 50,000.00September 8, 2022June 30, 2025City of MelbourneRiverview Park Playground ImprovementsBrevard\$ 50,000.00September 9, 2022June 30, 2025City of MelbourneMagnolia Manor Park Playground ImprovementsBrevard\$ 50,000.00September 9, 2022June 30, 2025City of HomesteadJD Redd ParkMiami-Dade\$ 50,000.00November 4, 2022June 30, 2025City of HomesteadMistretta ParkMiami-Dade\$ 50,000.00November 4, 2022June 30, 2025Northern Palm Beach CountyAbacoa II - Preserve StructuresPalm Beach\$ 50,000.00November 4, 2022June 30, 2025Town of Bay Harbor Islands92nd Street ParkMiami-Dade\$ 50,000.00September 22, 2022June 30, 2025City of Key Colony Beach8th Street ParkMonroe\$ 50,000.00August 16, 2022June 30, 2025City of South MiamiVice Mayor Robert C. Welsh Jr. PlaygroundMiami-Dade\$ 50,000.00September 15, 2022June 30, 2025	Okeechobee County	Agri-Civic Center	Okeechobee	\$	50,000.00	October 21, 2022	June 30, 2025
City of OkeechobeeCentennial ParkOkeechobee\$ 50,000.00Septemer 28, 2022June 30, 2025Village Palm SpringsVillage CenterPalm Beach\$ 50,000.00September 8, 2022June 30, 2025City of MelbourneRiverview Park Playground ImprovementsBrevard\$ 50,000.00September 9, 2022June 30, 2025City of MelbourneMagnolia Manor Park Playground ImprovementsBrevard\$ 50,000.00September 9, 2022June 30, 2025City of HomesteadJD Redd ParkMiami-Dade\$ 50,000.00November 4, 2022June 30, 2025City of HomesteadMistretta ParkMiami-Dade\$ 50,000.00November 4, 2022June 30, 2025Northern Palm Beach CountyAbacoa II - Preserve StructuresPalm Beach\$ 50,000.00August 26, 2022June 30, 2025Town of Bay Harbor Islands92nd Street ParkMiami-Dade\$ 50,000.00September 22, 2022June 30, 2025City of Key Colony Beach8th Street ParkMonroe\$ 50,000.00August 16, 2022June 30, 2025City of South MiamiVice Mayor Robert C. Welsh Jr. PlaygroundMiami-Dade\$ 50,000.00September 15, 2022June 30, 2025	City of Tamarac	GBJ Dog Park	Broward	\$	50,000.00	October 21, 2022	June 30, 2025
Village Palm SpringsVillage CenterPalm Beach\$ 50,000.00September 8, 2022June 30, 2025City of MelbourneRiverview Park Playground ImprovementsBrevard\$ 50,000.00September 9, 2022June 30, 2025City of MelbourneMagnolia Manor Park Playground ImprovementsBrevard\$ 50,000.00September 9, 2022June 30, 2025City of HomesteadJD Redd ParkMiami-Dade\$ 50,000.00November 4, 2022June 30, 2025City of HomesteadMistretta ParkMiami-Dade\$ 50,000.00November 4, 2022June 30, 2025Northern Palm Beach CountyAbacoa II - Preserve StructuresPalm Beach\$ 50,000.00August 26, 2022June 30, 2025Town of Bay Harbor Islands92nd Street ParkMiami-Dade\$ 50,000.00September 22, 2022June 30, 2025City of Key Colony Beach8th Street ParkMonroe\$ 50,000.00August 16, 2022June 30, 2025City of South MiamiVice Mayor Robert C. Welsh Jr. PlaygroundMiami-Dade\$ 50,000.00September 15, 2022June 30, 2025	City of Maitland	Hill Recreation Park Improvements	Orange	\$	50,000.00	October 4, 2022	June 30, 2025
City of MelbourneRiverview Park Playground ImprovementsBrevard\$ 50,000.00September 9, 2022June 30, 2025City of MelbourneMagnolia Manor Park Playground ImprovementsBrevard\$ 50,000.00September 9, 2022June 30, 2025City of HomesteadJD Redd ParkMiami-Dade\$ 50,000.00November 4, 2022June 30, 2025City of HomesteadMistretta ParkMiami-Dade\$ 50,000.00November 4, 2022June 30, 2025Northern Palm Beach CountyAbacoa II - Preserve StructuresPalm Beach\$ 50,000.00August 26, 2022June 30, 2025Town of Bay Harbor Islands92nd Street ParkMiami-Dade\$ 50,000.00September 22, 2022June 30, 2025City of Key Colony Beach8th Street ParkMonroe\$ 50,000.00August 16, 2022June 30, 2025City of South MiamiVice Mayor Robert C. Welsh Jr. PlaygroundMiami-Dade\$ 50,000.00September 15, 2022June 30, 2025	City of Okeechobee	Centennial Park	Okeechobee	\$	50,000.00	Septemer 28, 2022	June 30, 2025
City of MelbourneRiverview Park Playground ImprovementsBrevard\$ 50,000.00September 9, 2022June 30, 2025City of MelbourneMagnolia Manor Park Playground ImprovementsBrevard\$ 50,000.00September 9, 2022June 30, 2025City of HomesteadJD Redd ParkMiami-Dade\$ 50,000.00November 4, 2022June 30, 2025City of HomesteadMistretta ParkMiami-Dade\$ 50,000.00November 4, 2022June 30, 2025Northern Palm Beach CountyAbacoa II - Preserve StructuresPalm Beach\$ 50,000.00August 26, 2022June 30, 2025Town of Bay Harbor Islands92nd Street ParkMiami-Dade\$ 50,000.00September 22, 2022June 30, 2025City of Key Colony Beach8th Street ParkMonroe\$ 50,000.00August 16, 2022June 30, 2025City of South MiamiVice Mayor Robert C. Welsh Jr. PlaygroundMiami-Dade\$ 50,000.00September 15, 2022June 30, 2025	Village Palm Springs	Village Center	Palm Beach	\$	50,000.00	September 8, 2022	June 30, 2025
City of Homestead JD Redd Park Miami-Dade \$ 50,000.00 November 4, 2022 June 30, 2025 City of Homestead Mistretta Park Miami-Dade \$ 50,000.00 November 4, 2022 June 30, 2025 Northern Palm Beach County Abacoa II - Preserve Structures Palm Beach \$ 50,000.00 August 26, 2022 June 30, 2025 Town of Bay Harbor Islands 92nd Street Park Miami-Dade \$ 50,000.00 September 22, 2022 June 30, 2025 City of Key Colony Beach 8th Street Park Monroe \$ 50,000.00 August 16, 2022 June 30, 2025 City of South Miami Vice Mayor Robert C. Welsh Jr. Playground Miami-Dade \$ 50,000.00 September 15, 2022 June 30, 2025	City of Melbourne	Riverview Park Playground Improvements	Brevard	\$	50,000.00	September 9, 2022	June 30, 2025
City of HomesteadMistretta ParkMiami-Dade\$ 50,000.00November 4, 2022June 30, 2025Northern Palm Beach CountyAbacoa II - Preserve StructuresPalm Beach\$ 50,000.00August 26, 2022June 30, 2025Town of Bay Harbor Islands92nd Street ParkMiami-Dade\$ 50,000.00September 22, 2022June 30, 2025City of Key Colony Beach8th Street ParkMonroe\$ 50,000.00August 16, 2022June 30, 2025City of South MiamiVice Mayor Robert C. Welsh Jr. PlaygroundMiami-Dade\$ 50,000.00September 15, 2022June 30, 2025	City of Melbourne	Magnolia Manor Park Playground Improvements	Brevard	\$	50,000.00	September 9, 2022	June 30, 2025
City of HomesteadMistretta ParkMiami-Dade\$ 50,000.00November 4, 2022June 30, 2025Northern Palm Beach CountyAbacoa II - Preserve StructuresPalm Beach\$ 50,000.00August 26, 2022June 30, 2025Town of Bay Harbor Islands92nd Street ParkMiami-Dade\$ 50,000.00September 22, 2022June 30, 2025City of Key Colony Beach8th Street ParkMonroe\$ 50,000.00August 16, 2022June 30, 2025City of South MiamiVice Mayor Robert C. Welsh Jr. PlaygroundMiami-Dade\$ 50,000.00September 15, 2022June 30, 2025	City of Homestead	JD Redd Park	Miami-Dade	\$	50,000.00	November 4, 2022	June 30, 2025
Town of Bay Harbor Islands 92nd Street Park Miami-Dade \$ 50,000.00 September 22, 2022 June 30, 2025 City of Key Colony Beach 8th Street Park Monroe \$ 50,000.00 August 16, 2022 June 30, 2025 City of South Miami Vice Mayor Robert C. Welsh Jr. Playground Miami-Dade \$ 50,000.00 September 15, 2022 June 30, 2025	City of Homestead	Mistretta Park	Miami-Dade	\$	50,000.00	November 4, 2022	June 30, 2025
Town of Bay Harbor Islands 92nd Street Park Miami-Dade \$ 50,000.00 September 22, 2022 June 30, 2025 City of Key Colony Beach 8th Street Park Monroe \$ 50,000.00 August 16, 2022 June 30, 2025 City of South Miami Vice Mayor Robert C. Welsh Jr. Playground Miami-Dade \$ 50,000.00 September 15, 2022 June 30, 2025	Northern Palm Beach County	Abacoa II - Preserve Structures	Palm Beach	\$	50,000.00	August 26, 2022	June 30, 2025
City of Key Colony Beach 8th Street Park Monroe \$ 50,000.00 August 16, 2022 June 30, 2025 City of South Miami Vice Mayor Robert C. Welsh Jr. Playground Miami-Dade \$ 50,000.00 September 15, 2022 June 30, 2025	Town of Bay Harbor Islands	92nd Street Park	Miami-Dade	\$	50,000.00	<u> </u>	
City of South Miami Vice Mayor Robert C. Welsh Jr. Playground Miami-Dade \$ 50,000.00 September 15, 2022 June 30, 2025	City of Key Colony Beach	8th Street Park	Monroe	\$	50,000.00	•	
	City of South Miami	Vice Mayor Robert C. Welsh Jr. Playground	Miami-Dade		50,000.00	<u> </u>	
	City of Starke	·	Bradford	\$	50,000.00	September 15, 2022	

Florida Forever Approved Commitments Continued

	толим толого търрго			Purchase Price/	Anticipated Board	Anticipated Closing/
Project	Parcel/Capital Project Title	County	Acres	Contract Amount	Approval/Contract Date	Expenditure Date
City of Seminole	Tennis Club Park	Pinellas	\$	50,000.00	September 2, 2022	June 30, 2025
City of Starke	Edwards Road Park	Bradford	\$	50,000.00	Septemer 15, 2022	June 30, 2025
City of Aventura	Peace Park	Miami-Dade	\$	50,000.00	August 26, 2022	June 30, 2025
City of Cooper City	Community Center Tot Lot	Broward	\$	50,000.00	Septemer 30, 2022	June 30, 2025
City of Newberry	Jimmy Durden Park Baseball Field Renovations	Alachua	\$	50,000.00	August 29, 2022	June 30, 2025
Hendry County	Bo Pelham Pavilion and Park Improvements	Hendry	\$	50,000.00	September 19, 2022	June 30, 2025
City of Arcadia	Mcswain Park	DeSoto	\$	200,000.00	February 5, 2024	June 30, 2026
Taylor County Board of County Commissions	Taylor County Sports Complex Phase Vii	Taylor	\$	200,000.00	July 1, 2023	June 30, 2026
City of Jacksonville Beach	Gonzales Park Redevelopment Project	Duval	\$	200,000.00	March 29, 2024	June 30, 2026
City of Miramar	Vizcaya Park	Broward	\$	200,000.00	March 29, 2024	June 30, 2026
Wakulla County Board of County	Azalea Park Improvements	Wakulla	\$	200,000.00	March 25, 2024	June 30, 2026
City of Wildwood	Millennium Park	Sumter	\$	200,000.00	February 26, 2024	June 30, 2026
Charlotte County Board of County	Bissett Community Park	Charlotte	\$	200,000.00	February 27, 2024	June 30, 2026
City of Hollywood	Oakridge Park	Broward	\$	200,000.00	February 26, 2024	June 30, 2026
City of Port St. Joe	O.L. Peacock Sr. Park Improvements	Gulf	\$	200,000.00	February 26, 2024	June 30, 2026
Gulf County	Gaskin Park	Gulf	\$	112,500.00	March 13, 2024	June 30, 2026
City of Cottondale	Cottondale Park Phase Ix Improvements	Jackson	\$	200,000.00	February 5, 2024	June 30, 2026
City of Fort Meade	Patterson Park, Phase Ii	Polk	\$	200,000.00	February 5, 2024	June 30, 2026
City of Casselberry	Wheel Park Phase 2	Seminole	\$	200,000.00	March 13, 2024	June 30, 2026
Village of Wellington	Town Center Phase Ii	Palm Beach	\$	200,000.00	February 16, 2024	June 30, 2026
City of Coral Gables	Phillips Park Renovation & Enhancement	Miami-Dade	\$	200,000.00	March 13, 2024	June 30, 2026
Village of Key Biscayne	Village Green Park	Miami-Dade	\$	112,500.00	March 13, 2024 March 29, 2024	
City of Haines City	Langston Avenue Park	Polk	\$ \$	200,000.00	February 28, 2024	June 30, 2026 June 30, 2026
Town of Hilliard	North Oxford Street Park Phase Ii	Nassau	<u> </u>	200,000.00	March 11, 2024	
Town of Sneads	Dodson Community Park, Phase I	Jackson	-		, -	June 30, 2026
	*		\$	200,000.00	February 5, 2024	June 30, 2026
Village of Tequesta	Remembrance Park	Palm Beach	\$	200,000.00	February 9, 2024	June 30, 2026
City of Avon Park	Mlk Jr. Sports Complez	Highlands	\$	200,000.00	February 26, 2024	June 30, 2026
Monroe County BOCC	Berntstien Park Upgrades	Monroe	\$	200,000.00	April 5, 2024	June 30, 2026
City of Weston	Eagle Point Park	Broward	\$	200,000.00	March 29, 2024	June 30, 2026
City of Macclenny	Heritage Park	Baker	\$	200,000.00	February 5, 2024	June 30, 2026
City of Lighthouse Point	Tennis Center	Broward	\$	200,000.00	February 26, 2024	June 30, 2026
City of Orlando	Willie Mays Park Improvements	Orange	\$	200,000.00	February 19, 2024	June 30, 2026
City of Belle Glade	Airport Park Renovations and Improvements	Palm Beach	\$	200,000.00	April 16, 2024	June 30, 2026
City of Fort Lauderdale	Bass Park	Broward	\$	200,000.00	February 15, 2024	June 30, 2026
City of Tamarac	Caporella Park	Broward	\$	200,000.00	March 13, 2024	June 30, 2026
City of Milton	O.K. Matthews Tennis Complex Improvement Project	Santa Rosa	\$	139,500.00	February 5, 2024	June 30, 2026
Okeechobee County	Douglas Brown Park	Okeechobee	\$	200,000.00	March 13, 2024	June 30, 2026
Washington County Commission	Hunter Park Phase I Improvements	Washington	\$	200,000.00	February 5, 2024	June 30, 2026
Town of Lantana	Maddock Park	Palm Beach	\$	112,500.00	March 13, 2024	June 30, 2026
City of Coleman	JL Rowe Park	Sumter	\$	200,000.00	March 13, 2024	June 30, 2026
City of Coleman	Dunklin Riser Park Improvements	Sumter	\$	200,000.00	March 13, 2024	June 30, 2026
City of Macclenny	Memorial Park	Baker	\$	200,000.00	February 5, 2024	June 30, 2026
City of Vero Beach	Charles Park Playground	Indian River	\$	175,000.00	February 9, 2024	June 30, 2026
City of Pompano Beach	Pompano Beach Ultimate Sports Park	Broward	\$	200,000.00	February 12, 2024	June 30, 2026
Charlotte County Board of County	GC Herring Community Park	Charlotte	\$	200,000.00	February 12, 2024	June 30, 2026
City of Tamarac	Aquatic Center	Broward	\$	200,000.00	March 13, 2024	June 30, 2026
Town of Lantana	Bicentennial Park	Palm Beach	\$	200,000.00	March 13, 2024	June 30, 2026
Union County Board of Commissioners	Union County Softball Fields	Union	\$	190,000.00	February 5, 2024	June 30, 2026
City of Clermont	Eighth Street Pier	Lake	\$	200,000.00	February 9, 2024	June 30, 2026
City of Green Cove Spings	City Of Green Cove Springs	Clay	\$	112,500.00	February 5, 2024	June 30, 2026
					•	

Florida Forever Approved Commitments Continued

				Purchase Price/	Anticipated Board	Anticipated Closing/
Project	Parcel/Capital Project Title	County	Acres	Contract Amount	Approval/Contract Date	Expenditure Date
Town of Zolfo Springs	Carmen Vasquez Park Improvements	Hardee	\$	200,000.00	March 13, 2024	June 30, 2026
Town of Pomona Park	Improvements To Mayor'S Park	Putnam	\$	200,000.00	February 5, 2024	June 30, 2026
City of Marathon	Community Park Basketball Court Resurfacing & Fencing	Monroe	\$	122,950.00	February 1, 2024	June 30, 2026
City of Crystal River	Copeland Park Improvement Project Phase I	Citrus	\$	112,500.00	February 5, 2024	June 30, 2026
Gilchrist County	Springs Park Phase Ii	Gilchrist	\$	50,000.00	January 19, 2024	June 30, 2026
Town of Cross City	Wheeler Park Improvements, Phase I	Dixie	\$	50,000.00	January 19, 2024	June 30, 2026
Village of North Palm Beach	Tennis Courts Phase Ii	Palm Beach	\$	50,000.00	March 13, 2024	June 30, 2026
Gilchrist County	Hart Springs Rv Park Phase I	Gilchrist	\$	50,000.00	January 24, 2024	June 30, 2026
City of Wildwood	Martin Luther King Jr. Park	Sumter	\$	50,000.00	December 15, 2023	June 30, 2026
City of Lake Wales	Northwest Neighborhood Sports Complex Improvements	Polk	\$	50,000.00	January 19, 2024	June 30, 2026
Cedar Key Speical Water	Cemetery Point Park Phase Ii	Levy	\$	50,000.00	January 19, 2024	June 30, 2026
Town of Altha	Altha Town Hall Park	Calhoun	\$	50,000.00	March 11, 2024	June 30, 2026
City of Lauderdale Lakes	Northgate Park	Broward	\$	50,000.00	December 15, 2023	June 30, 2026
University of South Florida	Citrus Grove Park	Palm Beach	\$	50,000.00	March 13, 2024	June 30, 2026
City of Seminole	Seminole Recreation Center Soccer Fields	Pinellas	\$	50,000.00	February 7, 2024	June 30, 2026
University of South Florida	Kidscape Park	Palm Beach	\$	50,000.00	March 13, 2024	June 30, 2026
Gadsden Board of County Commissioners	Robertsville Park Improvements	Gadsden	\$	50,000.00	February 5, 2024	June 30, 2026
City of North Miami	Keystone Park Improvements	Miami-Dade	\$	50,000.00	February 5, 2024	June 30, 2026
City of West Miami	Cooper Park Exercise Equipment	Miami-Dade	\$	50,000.00	January 19, 2024	June 30, 2026
City of Green Cove Spings	Augusta Savage Friendship Park, Phase I	Clay	\$	50,000.00	December 15, 2023	June 30, 2026
City of Key Colony Beach	1st Street Park	Monroe	\$	50,000.00	January 19, 2024	June 30, 2026
Village of Palm Springs	Frost Lake Park	Palm Beach	\$	50,000.00	January 19, 2024	June 30, 2026
City of Opa-Locka	Segal Park	Miami-Dade	\$	50,000.00	January 19, 2024	June 30, 2026
Village of Palm Springs	Greenbrier Park	Palm Beach	\$	50,000.00	January 19, 2024	June 30, 2026
City of Margate	Coral Gate Park	Broward	\$	50,000.00	December 15, 2023	June 30, 2026
City of Margate	Firefighters Park	Broward	\$	50,000.00	December 15, 2023	June 30, 2026
City of Lake Worth Beach	Bryant Park Playground Improvements Phase I	Palm Beach	\$	50,000.00	January 19, 2024	June 30, 2026
City of Lake Worth Beach	South Palm Park Playground Improvements	Palm Beach	\$	50,000.00	January 19, 2024	June 30, 2026
City of Opa-Locka	Sherbondy Park	Miami-Dade	\$	50,000.00	January 19, 2024	June 30, 2026
City of Clermont	Palatlakaha Park	Lake	\$	50,000.00	February 5, 2024	June 30, 2026
Clay County Board of County Commission	Moccasin Slough Trail	Clay	\$	200,000.00	March 13, 2024	June 30, 2026

Grand Total \$ 22,010,016.50



Florida Forever Anticipated Acquisitions, Capital Project Expenditures, Incidentals Cost by Board Approval or Contract Date



Project	Parcel/Capital Project Title	County	Acres	Purchase Price/ Contract Amount	Anticipated Board Approval/Contract Date	Anticipated Closing/ Expenditure Date		
NO ANTICIPATED PROJECTS AT THIS TIME								



DEPARTMENT OF ENVIRONMENTAL PROTECTION Office of Greenways & Trails





Expenditure Type	Acres Acquired
Fee Acquisitions	2,573.32
Conservation Easements	-
TOTAL	2,573.32

TOTAL APPROPRIATED	
FUNDS EXPENDED	\$ 40,725,000.00

^{*} In accordance with F.S. 259.105 (3)



DEPARTMENT OF ENVIRONMENTAL PROTECTION Office of Water Policy

Florida Forever Expenditure Acres



TOTAL APPROPRIATED
FUNDS EXPENDED \$ 20,000,000.00

Please Note - acres acquired are shown on SFWMD Expenditure Acres Report

* In accordance with F.S. 259.105 (3)

FISH & WILDLIFE CONSERVATION COMMISSION



Florida Forever Expenditure Acres



Expenditure Type	Acres	Acquired
Fee Acquisitions		13,324.86
Conservation Easements		-
TOTAL		13,324.86

TOTAL APPROPRIATED	
FUNDS EXPENDED	\$ 41,122,275.00

^{*} In accordance with F.S. 259.105 (3)



DEPARTMENT OF AGRICULTURE & CONSUMER SERVICES Florida Forest Service

Florida Forever Expenditure Acres



Expenditure Type	Acres Acquired
Fee Acquisitions	18,549.12
Conservation Easements	1,377.66
TOTAL	19,926.78

^{*} In accordance with F.S. 259.105 (3)



DEPARTMENT OF AGRICULTURE & CONSUMER SERVICES Florida Forest Service



Florida Forever Approved Commitments

				Pu	rchase Price/	Anticipated Board	Anticipated Closing/
Project	Parcel/Capital Project Title	County	Acres	Con	tract Amount	Approval/Contract Date	Expenditure Date
Blackwater River State Forest	Peaden G Dwight & Patricia A	Santa Rosa	40.70	\$	37,750.00	April 23, 2024	August 21, 2024
		Grand Total	40.70	\$	37,750.00		

DEPARTMENT OF AGRICULTURE & CONSUMER SERVICES Florida Forest Service





Florida Forever Anticipated Acquisitions, Capital Project Expenditures, Incidentals Cost by Board Approval or Contract Date

				Purchase Price/	Anticipated Board	Anticipated Closing/
Project	Parcel/Capital Project Title	County	Acres	Contract Amount	Approval/Contract Date	Expenditure Date
NO APPROVED COMMITMENTS AT THIS TIME						

Pursuant to Section 259.041, Florida Statutes appraisal reports are confidential & exempt from Section 119.07(1), Florida Statutes.

DEPARTMENT OF AGRICULTURE & CONSUMER SERVICES Florida Forest Service RURAL AND FAMILY LANDS PROTECTION PROGRAM



Florida Forever Expenditure Acres

Expenditure Type	Acres Acquired
Conservation Easement Acres acquired with funds appropriated in FFS budget for Rural and Family Lands	5,599.41
Conservation Easement Acres acquired with funds appropriated in DSL budget for Rural and Family Lands	27,423.35
TOTAL CONSERVATION EASEMENT ACRES ACQUIRED	33,022.76

Funds expended to acquire Conservation Easements with funds appropriated in FFS budget for Rural and Family Lands	\$ 11,025,000.00
Funds expended to acquire Conservation Easements with funds appropriated in DSL budget for Rural and Family Lands	\$ 40,000,000.00
TOTAL APPROPRIATED FUNDS	
EXPENDED	\$ 51,025,000.00



^{*} In accordance with F.S. 259.105 (3)

NORTHWEST FLORIDA WATER MANAGEMENT DISTRICT



Florida Forever Expenditure Acres

Expenditure Type	Acres Acquired
Fee Acquisitions	15,461.83
Conservation Easements	6,131.65
TOTAL	21,593.48

TOTAL APPROPRIATED	
FUNDS EXPENDED	\$ 70,087,500.00



^{*} In accordance with F.S. 259.105 (3)

SOUTH FLORIDA WATER MANAGEMENT DISTRICT



Florida Forever Expenditure Acres



Expenditure Type	Acres Acquired
Fee Acquisitions	13,341.11
Conservation Easements	1,890.83
TOTAL	15,231.94

TOTAL APPROPRIATED	
FUNDS EXPENDED	\$ 277,075,000.00

^{*} Acres acquired in the Indian River Lagoon South project, with funds appropriated in the Office of Water Policy, are included here.

^{*} In accordance with F.S. 259.105 (3)

ST. JOHNS RIVER WATER MANAGEMENT DISTRICT



Florida Forever Expenditure Acres



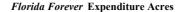
Expenditure Type	Acres Acquired		
Fee Acquisitions	57,573.03		
Conservation Easements	32,011.79		
TOTAL	89,584.82		

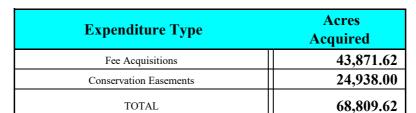
TOTAL APPROPRIATED	
FUNDS EXPENDED	\$ 233,625,000.00

^{*} In accordance with F.S. 259.105 (3)

SUWANNEE RIVER WATER MANAGEMENT DISTRICT







TOTAL APPROPRIATED FUNDS		
EXPENDED	\$	70,087,500.00



^{*} In accordance with F.S. 259.105 (3)

SOUTHWEST FLORIDA WATER MANAGEMENT DISTRICT

Florida Forever Expenditure Acres





Expenditure Type	Acres	Acquired
Fee Acquisitions		34,727.88
Conservation Easements		26,389.66
TOTAL		61,117.54

TOTAL APPROPRIATED	
FUNDS EXPENDED	\$ 233,625,000.00

^{*} In accordance with F.S. 259.105 (3)