Drycleaning Solvent Cleanup Program (DSCP) Progress and Funding Status

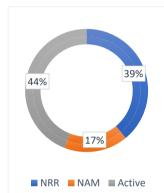
March 1, 2022

| Completed (19%) 274 | | | Active 268 | 260 | | | Awaiting (62%) 877 | | | | | | | | | | | | | | |
|------------------------|--|----|------------|-----|-----|-----|-----------------------|-----|-----|-----|-----|-----|-----|-----|-----|-----|-----|-----|-----|-----|------|
| | | | | | | | | | | | | | | | | | | | | | |
| 0% | | 5% | 10% | 15% | 20% | 25% | 30% | 35% | 40% | 45% | 50% | 55% | 60% | 65% | 70% | 75% | 80% | 85% | 90% | 95% | 100% |

DSCP Sites Closed by Remedy

Total Closed to Date: 273

March 1, 2022



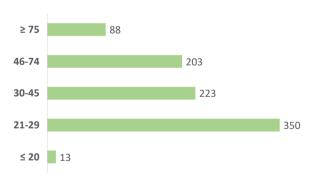
| type* | closures | % of total |
|--------|----------|------------|
| NRR | 107 | 39% |
| NAM | 46 | 17% |
| Active | 121 | 44% |

*NRR: No Remedy Required

*NAM: Natural Attenuation Monitoring

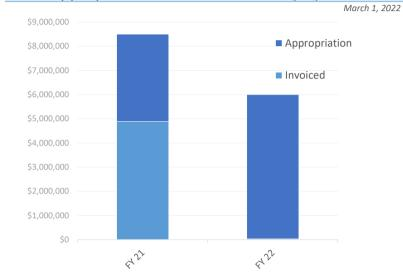
*Active: Active Remediation

Current Site Scores Awaiting Cleanup



* The DSCP is currently working on sites scored 83 or higher

DSCP Appropriation and Invoice Activity by FY



*Prior fiscal years invoiced in full

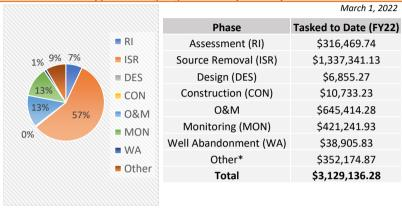
| | FY 21 | FY 22 |
|-------------------|----------------|----------------|
| Appropriation | \$8,500,000 | \$6,000,000 |
| Invoiced | \$4,888,675.74 | \$34,603.80 |
| Remaining Balance | \$3,611,324.26 | \$5,965,396.20 |

DSCP Available Encumbrance Snapshot

| Available for Tasking* | Encumbered in Contracts | Unencumbered |
|------------------------|--------------------------------|--------------|
| \$5,600,720.30 | \$5,318,231.59 | \$282,488.71 |

^{*}Includes carry-over from previous fiscal years

DSCP Tasking Activity by Phase (FY22)



*includes property management, DOH well survey, offsite notices, critical response

DSCP Site Closures by Fiscal Year

