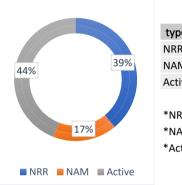
# Drycleaning Solvent Cleanup Program (DSCP) Progress and Funding Status

May 31, 2022



DSCP Sites Closed by Remedy



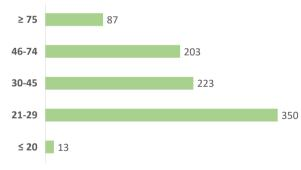
**Total Closed to Date: 274** 

type*	closures	% of total			
NRR	107	39%			
NAM	46	17%			
Active	121	44%			
*NRR: No Remedy Required					

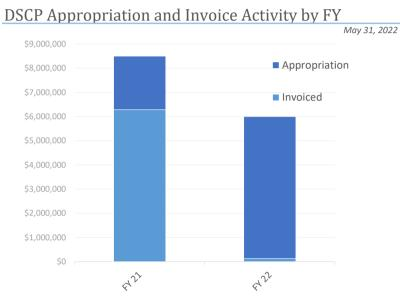
May 31, 2022

\*NAM: Natural Attenuation Monitoring \*Active: Active Remediation

## Current Site Scores Awaiting Cleanup



\* The DSCP is currently working on sites scored 83 or higher



#### \*Prior fiscal years invoiced in full

	FY 21	FY 22
Appropriation	\$8,500,000	\$6,000,000
Invoiced	\$6,289,008.70	\$127,265.48
Remaining Balance	\$2,210,991.30	\$5,872,734.52

#### DSCP Available Encumbrance Snapshot

Available for Tasking*	Encumbered in Contracts	Unencumbered			
\$3,974,495.81	\$3,283,472.54	\$691,023.27			
*Includes carry-over from previous fiscal years					

### DSCP Tasking Activity by Phase (FY22)

			May 31, 2022
		Phase	Tasked to Date (FY22)
1% 9% 7% 13% 57%	RI	Assessment (RI)	\$443,023.46
	ISR 🛛	Source Removal (ISR)	\$1,758,322.82
	■ DES	Design (DES)	\$6,855.27
	CON	Construction (CON)	\$8,808.23
	■ 0&M	0&M	\$1,008,888.12
0%	MON	Monitoring (MON)	\$1,205,474.21
0%	■ WA	Well Abandonment (WA)	\$49,008.11
		Other*	\$485,682.78
	Other	Total	\$4,966,063.00

\*includes property management, DOH well survey, offsite notices, critical response

## DSCP Site Closures by Fiscal Year

