

Florida Disease Response Coral Rescue and Propagation -NSU



Florida Disease Response Coral Rescue and Propagation - NSU

Final Report

Prepared By:

D. Abigail Renegar, Ph.D. Kyle Pisano, MSc. Amanda Travers, MPSc.

Nova Southeastern University

06/15/24

Completed in Fulfillment of [C0080F;PR6760] for

Florida Department of Environmental Protection Coral Protection and Restoration Program 8000 N Ocean Dr. Dania Beach, FL 33004

This report should be cited as follows: Renegar D.A., Pisano K.K., Travers A. 2024. Florida Disease Response Coral Rescue and Propagation - NSU. Nova Southeastern University. Dania Beach, Florida, USA. 1-25

This report was prepared for the Florida Department of Environmental Protection's (DEP) Coral Protection and Restoration Program by Nova Southeastern University. Funding was provided by the DEP Award No. [C0080F;PR6760]. The views, statements, findings, conclusions, and recommendations expressed herein are those of the authors and do not necessarily reflect the views of the State of Florida or any of its sub-agencies.



Management Summary (300 words or less)

The NSU Onshore Coral nursery is a multipurpose, *ex-situ* onshore coral nursery dedicated to support the preservation and restoration of the Florida reef tract. The nursery is a hub for coral nursery activities; housing corals for grow-out/microfragmentation and out planting and providing logistical support for a variety of other reef restoration activities through close collaborations and communication with restoration partners. The onshore nursery currently holds 4,894 corals in total; 1,258 colonies and 3,636 fragments. A total of 152 corals have been outplanted from the onshore nursery systems since the start of 2024.

Executive Summary (max 1 page)

The NSU Onshore Coral Nursery's mission is to serve as a multipurpose, ex-situ onshore facility dedicated to support the preservation and restoration of the Florida reef tract. The nursery is a hub for coral nursery activities, providing a biosecure space for the care of new colonies, diseased/agitated colonies, and fragment grow-out. The nursery facilities support the restoration activities of other NSU researchers including Dr. Gilliam (NSU), Dr. Walker (NSU), and Dr. Figueiredo (NSU). Additionally, we also provide essential support to agencies such as the Army Core of Engineers & Florida Fish & Wildlife (FWC). The nursery husbandry team also maintains inter-organization and public communication activities, including interactions with other intermediate holding and AZA facilities, participation in weekly conference calls, and troubleshooting and problem solving through email and telephone conferences with partners. FWC & NSU are continuing to utilize the SEACOR system as quarantine space for maintenance animals (such as sea urchins, shrimps, snails, etc.) that are distributed to other coral rescue facilities.

Our primary focus continues to be the care and maintenance for the endemic corals in our systems and support for ongoing coral outplant and transport activities, including acclimation of incoming corals to nursery conditions, direct transportation from collection to other project partners when needed, and short-term housing for corals that are pending transplantation. We continue to improve our onshore nursery facilities, such as enhancing filtration and system water volume, and replacing weather-worn equipment such as pumps and water chillers, to improve our utility and husbandry.

The onshore nursery currently holds 4,894 corals in total; 1,258 colonies and 3,636 fragments. A total of 152 corals have been outplanted from the onshore nursery systems since the start of 2024. Recent coral collections from construction sites as well corals of opportunity coming into the nursery have positioned us to greatly expand our fragmentation efforts, which have been limited this year by the number of available parent colonies.

Acknowledgements

The NSU husbandry team consists of a dedicated group of NSU students and employees who ensure the well-being of corals in the nursery, including Onshore Nursery manager Kyle Pisano; current staff aquarists Austin Blakeslee, Ellen Skelton, Cailey Dornan and Amanda Travers.

Table of Contents

1.	Dese	cription1	
2.	Met	hods2	
	2.1.	Task 1: Care and maintenance of existing and new rescue corals	
	2.2.	Task 2: Inter-organization and public communication 2	
	2.3. nursery	Task 3: Microfragmentation and grow-out of microfragments in land-based y2	
	2.4.	Task 4: 2023 Bleaching Response Coral Holding	
3.	Resu	ults	
	3.1.	Task 1: Care and maintenance of existing and new rescue corals	
	3.2.	Task 2: Inter-organization and public communication	
	3.3. nursery	Task 3: Microfragmentation and grow-out of microfragments in land-based y7	
	3.4.	Task 4: 2023 Bleaching Response Coral Holding 8	
4.	Disc	sussion	

List of Figures

List of Tables

List of Acronyms

AAGA=Agaricia agaricites AZA=Association of Zoos and Aquariums DEP=Florida Department of Environmental Protection FWC= Florida Fish & Wildlife MCAV=Montastraea cavernosa NSU = Nova Southeastern University OFAV=Orbicella faveolata PSTR=Pseudodiploria strigosa SCTLD=stony coral tissue loss disease SINT= Stephanocoenia intersepta SSID=Siderastrea siderea

1. Description

Since the beginning of this project, naïve and endemic rescue corals have been housed at NSU in the land-based main building nursery (eight 400-gallon raceways and a comprehensive life support system), the SEACOR system (30 individual tanks, each with fully independent filtration and life support systems) and 2 indoor propagation systems (each with two 200-gallon raceways and independent life support systems).

NSU's role in broader coral rescue and reef restoration efforts has been multifaceted. While primarily acting as a receiving and quarantine facility for incoming corals, NSU has also assisted with logistics issues regarding both rescue and non-rescue coral transportation, shipping supply storage needs, and has provided volunteers support for coral receiving, coral shipping, and other miscellaneous tasks and preparations as needed. We have increased our capabilities to hold other corals beyond the scope of the original non-endemic coral field collections. This effort has included both the SEACOR system and the 4,000-gallon main onshore building nursery at NSU; providing both short-term and long-term housing for corals which are, for example, rescued as part of building and maintenance projects (i.e. Port Everglades maintenance dredging and bulkhead replacements) or corals quarantined before transfer to other facilities. The available facilities are unique in terms of the capability to provide ample short-term quarantine care and long-term life support.

The project scope was expanded, in collaboration with Dr. Figueiredo, Dr. Walker, and Dr. Gilliam's efforts in coral propagation, to include micro-fragmentation of key reefbuilding species. Asexually reproducing corals through fragmentation has the advantage of quickly increasing coral biomass available to restoration efforts, but it does not contribute to increased genetic diversity. Fragmentation consists of breaking adult colonies into multiple smaller pieces, which are then grown in land-based and/or offshore nurseries. Smaller fragments present faster growth rates than larger colonies. This has been hypothesized to be because smaller corals allocate more energy towards growth and away from reproduction, or simply because the perimeter to area ratio is more advantageous for the growth of modular organisms. Microfragmentation of reef-building species impacted by the SCTLD outbreak needs to be optimized and intensified in land-based and offshore nurseries to significantly enhance their density on the reef, enhance fertilization success, and ultimately promote recruitment success.

The overall goal of this project is to provide continuing support for ongoing coral rescue and propagation (via fragments and microfragments). This effort focused on growout of coral fragments and microfragments for outplanting, and utilized four dedicated personnel for care of corals and supplies for holding and maintenance of >1000 rescue corals and coral fragments.

The outcomes of this project will be incorporated into an ongoing coral disease response effort which seeks to improve understanding of the scale and severity of the coral disease outbreak on Florida's Coral Reef, identify primary and secondary causes, identify management actions to remediate disease impacts, restore affected resources, and ultimately prevent future outbreaks. As such, collaboration amongst partners is encouraged when appropriate to avoid duplication of efforts and ensure alignment of needs. Coordination with other Principal Investigators is recommended and required, as appropriate.

2. Methods

2.1. Task 1: Care and maintenance of existing and new rescue corals

One senior and two staff aquarists are responsible for the care and maintenance of existing and new rescue corals, overseen by the project PI. This task includes maintenance of water quality via weekly water changes in the NSU Building Nursery and SEACOR coral rescue holding systems, daily equipment checks and repairs as necessary to ensure that all systems are operating normally. Regular health inspections are conducted on all colonies in holding. Corals receive regular health inspections on all colonies in holding, are fed three times weekly, and pests, epiphytes, and algae are removed from coral colonies. Any damaged, bleached, or diseased corals are maintained in a separate system(s) for quarantine care and treatment. A daily log of coral care and maintenance activities is maintained. This task also includes acclimation of incoming corals to nursery conditions, as well as preparation and packaging of corals for transport between intermediate facilities and long-term holders. Monthly updates of the number of corals maintained in the NSU Building Nursery and the SEACOR systems were provided to DEP.

2.2. Task 2: Inter-organization and public communication

This task includes interactions with other intermediate holding and AZA facilities, including participation by the senior aquarist in weekly conference calls, and troubleshooting and problem-solving through email and telephone conferences with AZA partners. Many of the corals involved in the rescue project have rarely been held in captivity. Sharing observations with holding partners about the behaviors and needs of each of these species has been essential to the success of the project thus far. Public outreach interactions and education about Florida's Coral Reef and the rescue project are also a part of this task.

2.3. Task 3: Microfragmentation and grow-out of microfragments in land-based nursery

One senior and one staff aquarist are responsible for generating coral fragments and their care and maintenance, overseen by the project PI. Corals of several species which have been affected by STCLD have been fragmented or microfragmented; this includes corals collected for research purposes in previous years and corals of opportunity which have been collected and brought to NSU. Coral fragments and microfragments are maintained in the NSU Building nursery, Temperature is maintained with a heat exchanger and process chilled water. Filtration consists of a protein skimmer with ozonation, a UV sterilizer, and a media/carbon reactor. A calcium reactor is used to maintain calcium levels and facilitate coral growth. In-tank circulation is provided by submersible powerheads and wave timers. Coral fragments and microfragments are also maintained in two indoor propagation systems (each with two 200-gallon raceways and independent life support systems). For the indoor systems, temperature is maintained with in-line chillers and submersible heaters. Filtration consists of protein skimmers and media/carbon reactors. Calcium reactors are used to maintain calcium levels and facilitate coral growth. In-tank circulation submersible powerheads and wave timers, and lighting is provided by Ecotech Radion XR30 Pro LED lights. Corals are visually assessed for general health condition daily and fed three times weekly ad libitum to promote growth and enhance survival rates. Water quality is maintained via weekly water changes, with daily equipment checks and maintenance as necessary to ensure that the system is operating normally.

Seventeen corals of opportunity have been fragmented and monitored monthly for growth. The colonies consisted of two *Agaricia agaricites* (AAGA), one *Montastraea cavernosa* (MCAV), three *Orbicella faveolata* (OFAV), one *Pseudodiploria strigosa* (PSTR), three *Stephanocoenia intersepta* (SINT), and seven *Siderastrea siderea* (SSID). To measure size and growth of the fragments, scale referenced photographs were processed using Image J's polygon selection and measurement features, using the metric ruler in each image for scale. The change in amount of living tissue on each fragment is tracked and shown as the average cm² for each colony's fragments, the parent colony's surface area is also shown if the whole colony was not used to make fragments.

2.4. Task 4: 2023 Bleaching Response Coral Holding

This task fulfills the emergency assistance request of the Florida's Coral Reef Resilience Program (FCRRP) and is consistent with State of Florida Restoration Priorities for Florida's Coral Reef: 2021-2026 and Florida's Bleaching Response Plan. NSU will provide infrastructure for corals evacuated during the 2023 thermal stress event on Florida's Coral Reef. This may include temporary or long-term holding until in situ conditions stabilize and they can be returned to their respective point of origin. Funds for this task will solely be used to purchase supplies as needed for the additional maintenance of these corals in holding. We did not receive any corals for emergency holding during the 2023 thermal event.

3. Results

3.1. Task 1: Care and maintenance of existing and new rescue corals

NSU currently no longer holds any naive rescue corals, as they have all been transported to Association of Zoos & Aquariums (AZA) facilities or other approved holders, where they are held long term. NSU's onshore nursery operations continue to facilitate not only our goals but also other labs such as Dr. Gilliam (NSU), Dr. Walker (NSU), and Dr. Figueiredo (NSU), and we continue to provide a biosecure space for the care of new colonies brought in as corals of opportunity, diseased/agitated colonies, as well as growing fragments, and providing a secure, reliable and flexible space for emergency storage of corals from other facilities. The onshore nursery currently holds 4,894 corals in total; 1,258 colonies and 3,636 fragments, representing 26 stony coral species. This includes a variety of corals comprised of corals of opportunity, endemic rescue corals, corals propagated from within the nursery, and corals recently brought in from construction sites around Port Everglades. Additionally, we also provide essential support to government agencies such as the Army Core of Engineers & Florida Fish & Wildlife (FWC), taking in coral from environmental contractors when corals moved for mitigation cannot be immediately transplanted. A summary of the

current coral inventory is provided in Table 1, and detailed inventory of colonies and fragments in the Onshore Nursery is provided in Figure 1.

	Colonies	Fragments	Total
Building Nursery			
Acropora cervicornis	2	300	302
Diploria labyrinthiformis	1	0	1
Montastraea cavernosa	22	226	248
Orbicella faveolata	0	4	4
Porites astreoides	3	8	11
Porites porites	66	19	85
Pseudodiploria clivosa	7	0	7
Pseudodiploria strigosa	3	8	11
Siderastrea radians	39	0	39
Siderastrea siderea	126	231	357
Solenastrea bournoni	71	138	209
Stephanocoenia intersepta	29	22	51
Agaricia agaricites	13	0	13
Dichocoenia stokesi	1	0	1
Scolymia cubensis	18	0	18
Total	401	956	1357
SEACOR Systems			
Agaricia agaricites	1	22	23
Astrangia solitaria	172	0	172
Cladocora arbuscula	43	0	43
Coenocyathus humanni	1	0	1
Colingia sp.	1	0	1
Colpophyllia natans	6	44	50
Dichocoenia stokesi	1	0	1
Diploria labyrinthiformis	34	262	296
Madcracis decactis	76	0	76
Madracis pharensis	130	0	130
Oculina diffusa	25	0	25
Orbicella faveolata	70	521	591
Orbicella franksi	2	132	134
Phyllangia americana	106	0	106

 Table 1: Current coral inventory in the NSU On-Shore Coral Nursery

Porites astreoides	32	10	42
Pseudodiploria clivosa	4	221	225
Pseudodiploria strigosa	2	7	9
Rhizomilia maculate	9	0	9
Siderastrea intersepta	1	30	31
Siderastrea radians	30	0	30
Siderastrea siderea	74	9	83
Solenastrea bournoni	2	0	2
Total	851	1288	2139
Indoor Systems			
Colpophyllia natans	1	0	1
Montastrea cavernosa	2	10	12
Porites astreoides	3	174	177
Orbicella faveolata	0	56	56
Porites divaricata	0	83	83
Stephanocoenia intersepta	0	134	134
Siderastrea siderea	0	273	273
Acropora cervicornis	0	662	662
Total	6	1392	1398
Overall totals	1258	3636	4894

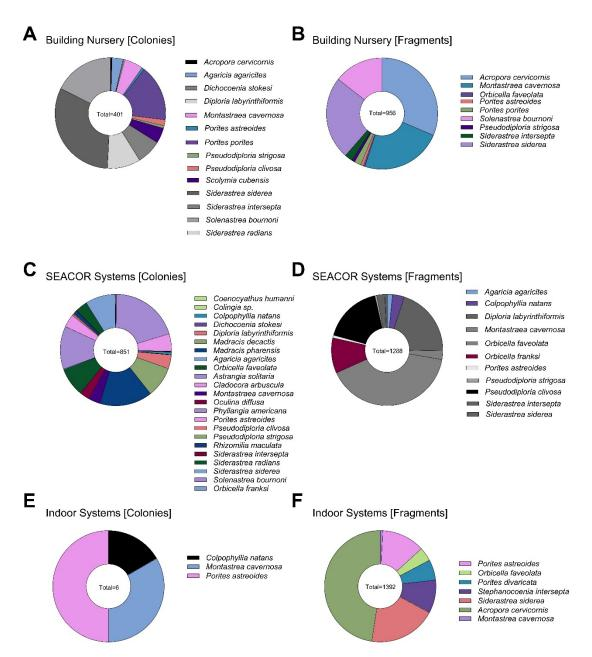


Figure 1. A) Species colony inventory in the Building Nursery, B) species fragment inventory in the Building Nursery, C) species colony inventory in the SEACOR Systems, D) species fragment inventory in the SEACOR Systems, E) species colony inventory in the Indoor Systems, and F) species fragment inventory in the Indoor Systems.

3.2. Task 2: Inter-organization and public communication

The NSU team continues to participate in public outreach interactions and education regarding the rescue project. This includes communication with aquaculture industry partners, 3rd party environmental contractors, and participating in weekly conference calls with the AZA and our partners in FWC and NOAA. We accept

6

master's program level volunteers once or twice a week (under direct supervision of the husbandry team) to provide opportunities to learn about the coral rescue effort and coral husbandry. Volunteers assist in cleaning systems, re-mounting coral on tiles, and target feeding. NSU's husbandry team welcomed the management team from John Pennekamp State Park for a consultation on coral nursery development at Pennekamp State Park. NSU hosted a press conference for Debbie Wasserman-Schultz and provided coral nursery tours for the congresswoman and other VIPs. We continue to nurture relationships with our existing partners, and forge new relationships with the Army Core of Engineers, Environmental Contractors/Advisors such as Pinnacle Scientific, and Non-profits such as the Reef Discovery Center.

3.3. Task 3: Microfragmentation and grow-out of microfragments in land-based nursery

The onshore nursery currently holds a large number of coral fragments from 26 species. Seventeen corals of opportunity have been fragmented and are being monitored monthly for growth. The fragment survivorship and tissue area is shown in Figure 2, and the fragment growth rate is shown in Figure 3. All monitored fragments were doing well until the start of 2024, however contamination caused by painters in the nursery filtration room resulted in significant fragment mortality. Activated carbon and resin were used immediately, but this did not completely mitigate the impacts. New protocols for physical plant maintenance of the nursery spaces have since been established so an incident of this nature cannot occur again.

More SSID fragments have been generated since this event, but fragments of the other species have not been replenished due to a lack of stock tissue. New fragments representing these, and more species, will be generated during summer 2024.

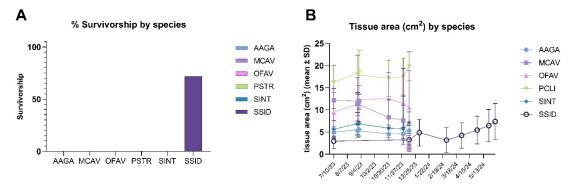


Figure 2. A) % survivorship by species, and B) growth rate by species from 07/01/23 to 06/15/24. Please note that survivorship for all species other than Siderastrea siderea were 100% prior to January 2024.

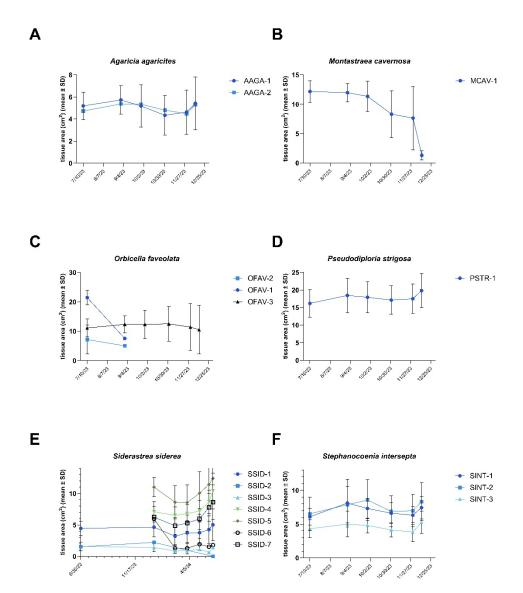


Figure 3. Growth rate for fragments of A) Agaricia agaricites colonies, B) Montastraea cavernosa colonies, C) Orbicella faveolata colonies, D) Pseudodiploria strigosa colonies, E) Siderastrea siderea colonies, and F) Stephanocoenia intersepta colonies.

3.4. Task 4: 2023 Bleaching Response Coral Holding

Our nursery space was not utilized for the bleaching response outside of an overnight holding event for corals being transferred for gene banking. However, we remain prepared given the current forecast for the coming summer.

4. Discussion

The mission of the NSU Onshore Coral nursery is to serve as a multipurpose, *ex-situ* onshore coral nursery dedicated to support the preservation and restoration of the Florida

8

reef tract. The nursery is a hub for coral nursery activities; hosting corals for growout/micro-fragmentation, holding corals for out planting, holding endemic corals that are pending shipment to other holders, providing support for nearby coral holders, and quarantining maintenance animals. The nursery provides a biosecure space for the care of new colonies, diseased/agitated colonies, and fragment grow-out. This facilitates not only our own specified goals but also other labs such as Dr. Gilliam (NSU), Dr. Walker (NSU), and Dr. Figueiredo (NSU). Additionally, we also provide essential support to government agencies such as the Army Core of Engineers & Florida Fish & Wildlife (FWC), taking in coral from environmental contractors when corals moved for mitigation cannot be immediately transplanted. Going forward, our focus continues to be the care and maintenance for the endemic corals in our systems and support for ongoing coral transfer activities, including acclimation of incoming corals to nursery conditions, and preparation and packaging of corals, direct transportation from collection to other project partners when needed, and short-term housing for corals that are pending transplantation. We continue to make improvements to our onshore nursery facilities, such as enhancing filtration and system water volume, to improve our overall utility and improve husbandry.

The nursery husbandry team maintains inter-organization and public communication activities, including interactions with other intermediate holding and AZA facilities, participation in weekly conference calls, and troubleshooting and problem solving through email and telephone conferences with partners. FWC & NSU are continuing to utilize the SEACOR system as quarantine space for maintenance animals (Such as sea urchins, shrimps, snails, etc.) that can be distributed to other coral rescue facilities.

The onshore nursery currently holds 4,894 corals in total; 1,258 colonies and 3,636 fragments. There are 26 stoney coral species represented by these nearly 5,000 corals. A total of 152 corals grown in the nursery have been outplanted since the start of 2024. Recent coral collections from construction sites as well corals of opportunity coming into the nursery have positioned us to greatly expand our fragmentation efforts, which has been limited this year by the number of viable parent colonies to cut from.