

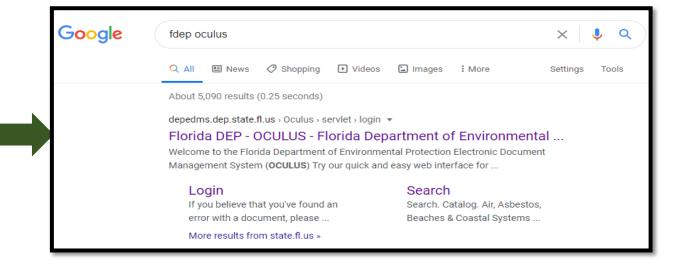
- The Florida Department of Environmental Protection's Electronic Document Management System (EDMS)
- Used by DEP to store documents.
- Accessible to the public to review permitting and compliance records.



Online tool can be reached at:

http://depedms.dep.state.fl.us/Oculus/servlet/login

OR:
Perform a search
for "FDEP Oculus"





- Anyone can access
 OCULUS through the
 "Public OCULUS Login"
 button.
- No login ID or password is needed.

Welcome to the Florida Department of Environmental Protection Electronic Document Management System (OCULUS) Try our quick and easy web interface for finding and viewing information about sites and facilities including online documents at the DEP Enterprise Information Portal or login to OCULUS web application below. Section 508 Compliance Disclaimer: The Florida Department of Environmental Protection is committed to making its electronic and information technologies accessible to individuals with disabilities in accordance with Section 508 of the Rehabilitation Act (29 U.S.C. 794d), as amended in 1998. Send feedback related to the accessibility of this website to the Florida Department of Environmental Protection IT Service Desk, 850-245-7555. CULUS **OCULUS 6.15** Login ID: Password: Remember me Change Password Login Public Users please ase the button below to log an ectly into OCULUS. PUBLIC OCULUS LOGIN Changes in the new version of OCULUS - DEP Users: Public Users For OCULUS support, please e-mail: servicedesk@dep.state.fl.us



- Help using OCULUS is available on the main page below the Public OCULUS Login button.
- Viewing TIFF documents.
- Online help.
- Document taxonomy.
- Email address for assistance.

Welcome to the Florida DEP Consolidated OCULUS Electronic Document Management System.

The following programs have designated OCULUS as their official and public database for its documents and records. Unless otherwise noted or indicated, the following documents or records are public records pursuant to law and administrative rules. Please keep in mind, some documents or records are not included in this database as they are, or their contents are deemed protected under rule or statute.

Division of Waste Management (DWM)

Hazardous Waste Solid Waste Storage Tanks (Petroleum Restoration) Waste Cleanup

Division of Water Resource Management (DWRM) ERP - Environmental Resource

Permitting NPDES Storm Water Potable Water Systems Underground Injection Control

Wastewater Water Facility Funding Beaches & Coastal Systems Mining & Minerals Regulation Oil & Gas

Division of Air Resource Management (DARM) Air Asbestos SCO - Siting Coordination Office

Division of State Lands (DSL) DSL Public Lands

Assistance (DWRA)
Non-Point Source Management
State Revolving Fund
Water and Springs Restoration
Program
Water Supply Restoration

Division of Water Restoration

Office of Ecosystem Projects (OEP) OEP - Office of Ecosystem Projects

Help using OCULUS

We have several tools available to assist in using the OCULUS Document Management System. At any point, users can click the help menu to open the Online help system. For help finding documents in OCULUS, please see the Public Document Taxonomy. If you believe that you've found an error with a document, please contact servicedesk@dep.state.fl.us to report the problem.

At times Microsoft Office updates may cause users to lose the ability to "View" TIF documents in OCULUS and limit their options to 'Save' or 'Cancel' when trying to view them. If your computer is experiencing this problem, please try the steps outlined in this document.

If you can open documents correctly but find black pages while viewing 'TIF' documents from OCULUS or you are having other trouble viewing documents, please follow these instructions for help installing an alternative viewer.

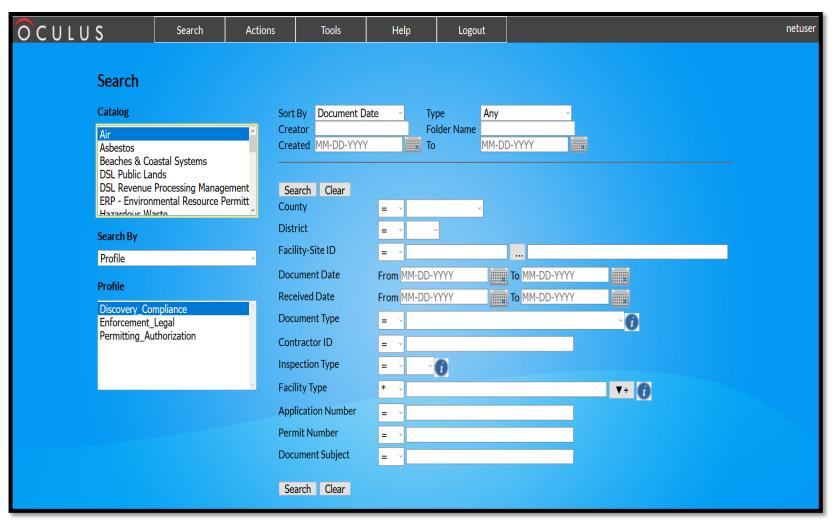
If you find that you cannot view or open a document type of '.MSG', '.PST', or '.OST', email formats, you may not have compatible software for these file types.

Please visit <u>.MSG viewer download page</u> to download the free Mail Viewer or visit <u>.PST or .OST viewer download page</u> to download the free Outlook Viewer for viewing these file formats outside of MS Outlook.

f you're still having trouble, please contact servicedesk@dep.state.fl.us for assistance.



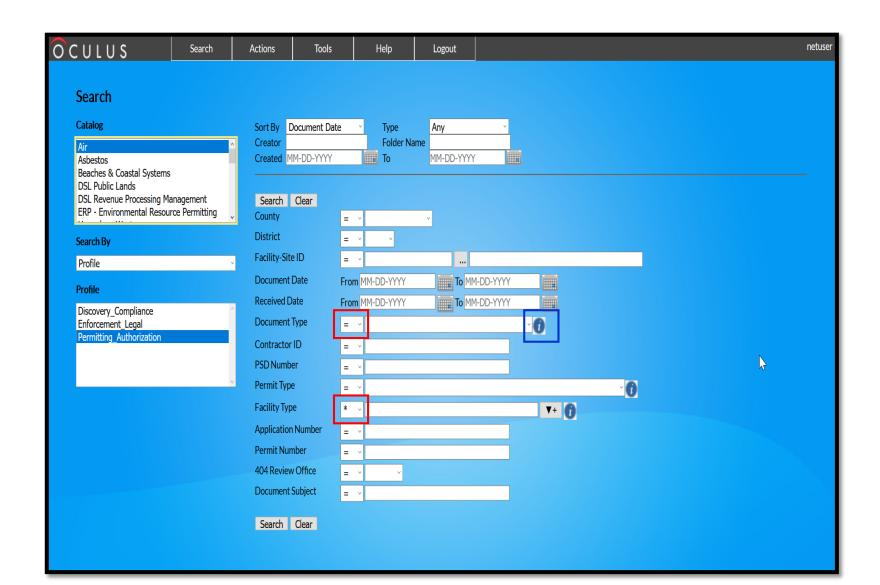
- After logging in, the search screen will populate.
- The drop down menus on the left of the page are the Catalog and Search By. This is how you begin your search.
 - Select the desired program(s) under Catalog.
 - You can choose to search by either *Profile* or *Property* under the Search By field.





Search Screen

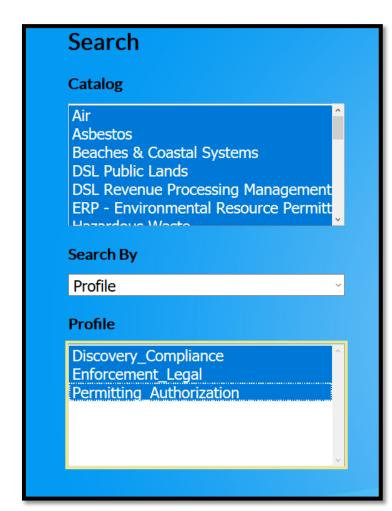
- The drop down search options just to the right of the catalog include a * or
 - The = will return a search with only those matching exactly what you type.
 - The * will return a search including everything that has what you typed.
- The fields with the *i* on the right side mean you can filter the search.

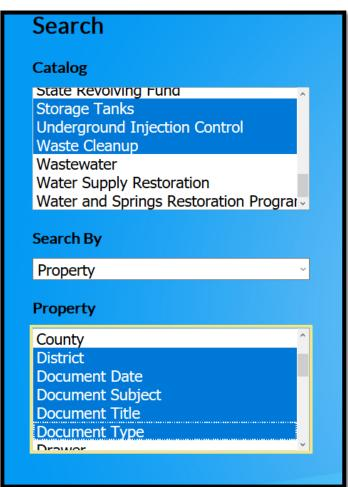




Multiple Search Features

- Users may search multiple catalogs, profiles or properties all at once or a few at a time.
- To select all, click on the first catalog/profile/property, hold down Shift, then press End.
 Select multiple by holding down the Ctrl key as you select individual entries.
- All selected items are in blue.







Available Catalog

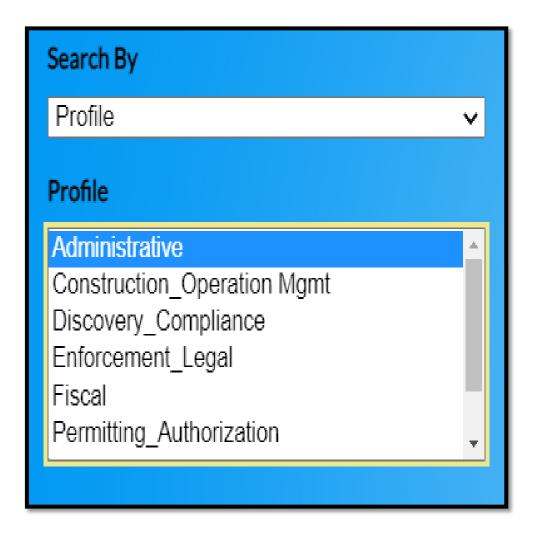


- The Catalog is where the user may select the desired department programs under which to search. These include:
 - Air
 - Asbestos
 - Beaches & Coastal System
 - DSL Public Lands
 - DSL Revenues Processing Management
 - ERP Environmental Resource Permitting
 - Hazardous Waste
 - Mining & Minerals Regulation
 - NPDES Storm Water
 - Nonpoint Source Management
 - OEP Office of Ecosystem Projects
 - Oil & Gas





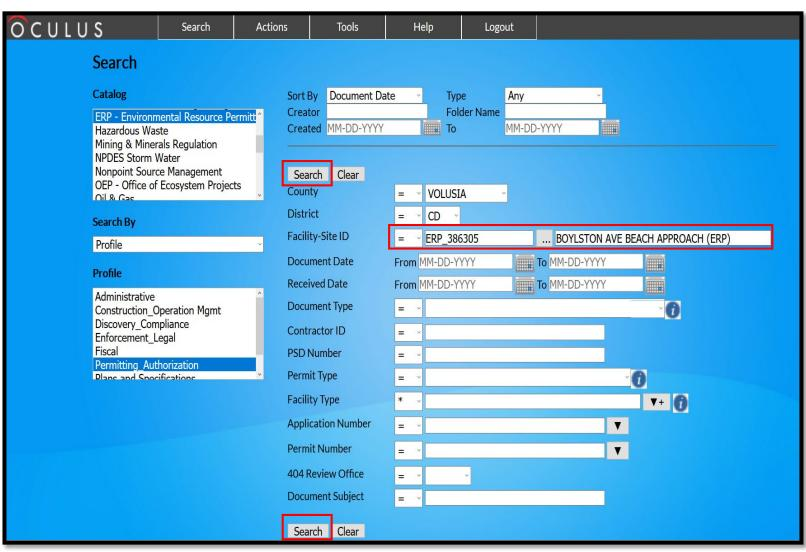
- DEP Programs (continued):
 - Potable Water System
 - SCO Siting Coordination Office
 - Solid Waste
 - State 404 Programs
 - State Revolving Fund
 - Storage Tanks
 - Underground Injection Control
 - Waste Cleanup
 - Wastewater
 - Water Policy
 - Water Supply Restoration
 - Water and Springs Restoration Program



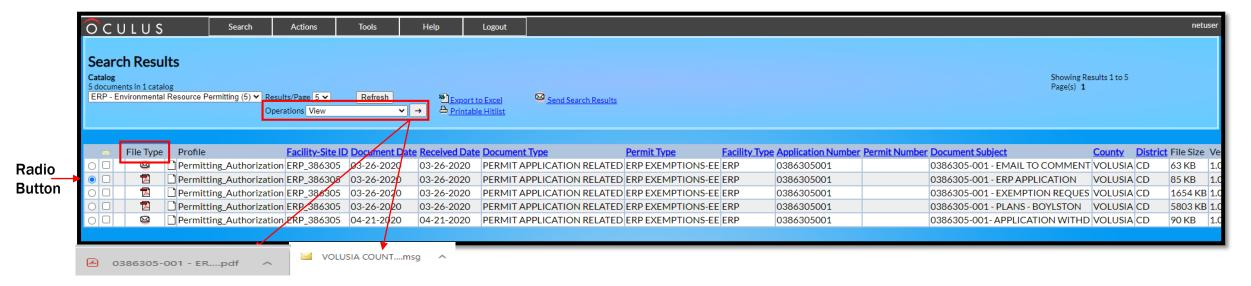
- Available profile choices are specific and vary based on the catalog selected.
- Useful when searching for a specific type of document.



- Select a catalog.
- 2. Select the profile.
- 3. Enter facility/site ID # and press tab to populate the facility/site name.
- 4. The user may narrow the search by selecting the / fields drop down menu in either or all three document, permit and facility type.
- 5. Click Search.







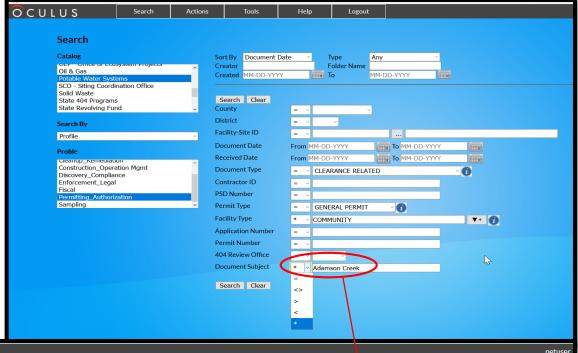
- Select the desired document you want to view by either clicking on the radio button, the icon under "File Type" or the row of a document.
- Click the arrow button next to view in the operations drop-down menu to open and view the document in its native format.
- Most OCULUS documents are in .pdf format. Acrobat Reader is required to read the document. The free reader can be downloaded from www.adobe.com/products/reader.html



Search Results

Search By Profile Using Document Subject

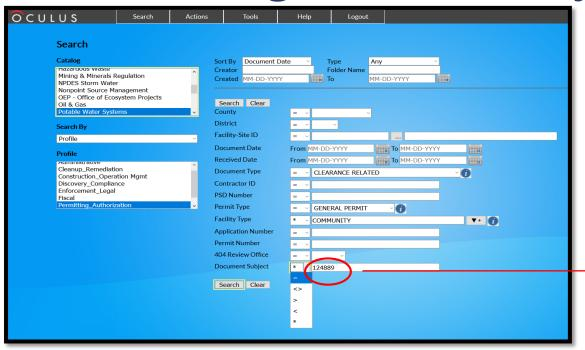
- Search for document subject by entering the project name.
- Changing the = sign to * in the drop down menu will return results with only those matching what has been typed.
- The user may narrow the search by selecting the / fields in either or all three document, permit and facility Type drop down menu.

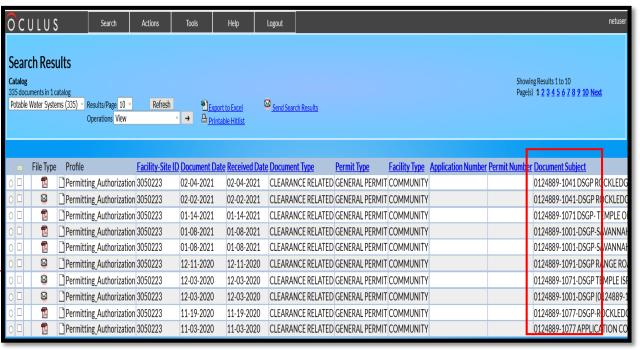


OCULUS Search Actions Tools Help Logout Search Results Showing Results 1 to 2 2 documents in 1 catalog Potable Water Systems (2) V Results/Page 5 V Export to Excel Send Search Results Operations View Facility Type Application Number Permit Number Document Subje File Size Version Facility-Site ID Document Date Received Date Document Type Permitting_Authorization 3050223 11-27-2018 11-27-2018 CLEARANCE RELATED GENERAL PERMIT COMMUNITY 0124889-1021-DGP-ADAMSON CREE BREVARD CD 156 KB | 1.0 Permitting_Authorization 3050223 11-21-2018 0124889-1021-DSSP ADAMSON CREE BREVARD CD 3529 KB 1.0 11-21-2018 CLEARANCE RELATED GENERAL PERMIT COMMUNITY

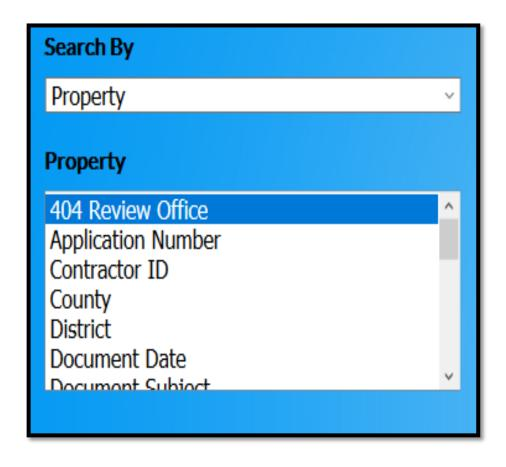


Search By Profile Using Document Project Number





- Search for document subject by entering the project ID#.
- Changing the = sign to * in the drop down menu will return results with only those matching what has been typed.
- The user may narrow the search by selecting the / fields in either or all three document, permit and facility type drop down menu.

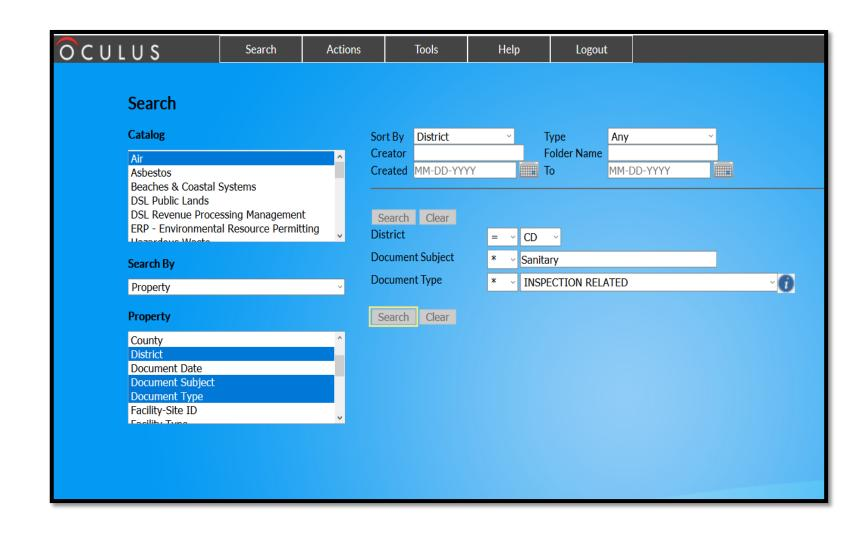


- Available Property choices are specific and vary based on the catalog selected.
- Useful when document type is unknown or searching for all site-related documents.



Search By Property

- Select a catalog.
- 2. Select the property.
- 3. Enter the document subject name or number (In this example, we are searching multiple properties).
- 4. By changing the = sign to
 * in the drop down menu,
 results will return only
 those matching a search
 to exactly what has been
 typed.
- 5. Click Search.



Search Results Using Property

<u>Ό</u> C L	JLUS	Search	Actions	Tools	Help	Logout								netuser
Search Results Catalog 494 documents in 1 catalog Potable Water Systems (494) Operations View Showing Results 1 to 10 Page(s) 1 2 3 4 5 6 7 8 9 10 Next Send Search Results Send Search Results Send Search Results														
	File Type	Profile	Facility-Site ID	Document Da	te Received Date	Document Type	e <u>Inspection Type</u>	Permit Type Facility Type	<u>Document Subject</u>	County	Distric	File Size	Versio	on Maste
0 🗆		Discovery_Compliance	3425185	02-03-2021	02-03-2021	INSPECTION RI	ELATED SANITARY SURVEY	NONCOMMUNITY	01-08-21 SANITARY SURVI	EY MARIO	V CD	376 KB	1.0	Υ
$\circ \Box$	₫ [Discovery_Compliance	3480664	01-21-2021	01-21-2021	INSPECTION RI	ELATED SANITARY SURVEY	NONCOMMUNITY	01-19-21 SANITARY SURVI	EY ORANG	E CD	446 KB	1.0	Υ
	₫ [Discovery_Compliance	3484317	01-21-2021	01-21-2021	INSPECTION RI	ELATED SANITARY SURVEY	NONCOMMUNITY	01-19-21 SANITARY SURVI	EY ORANG	E CD	452 KB	1.0	Υ
0 🗆		Discovery_Compliance	3591286	02-18-1997	02-18-1997	INSPECTION RI	ELATED SANITARY SURVEY	NONTRANSIENT NO	NCOMMUNITY 01-30-1997 SANITARY SUF	RVEY REP SEMIN	DLE CD	736 KB	1.0	Υ
		Discovery_Compliance	3591286	02-19-1981	02-19-1981	INSPECTION RI	ELATED SANITARY SURVEY	NONTRANSIENT NO	NCOMMUNITY 02-06-1981 - SANITARY SU	JRVEY SEMIN	DLE CD	818 KB	1.0	Υ
0 🗆	₺ [Discovery_Compliance	6604831	03-01-2012	03-01-2012	INSPECTION RI	ELATED SANITARY SURVEY	NONTRANSIENT NO	NCOMMUNITY 02-2012 SANITARY SURVE	Y REPORT SUMTE	R CD	2687 KE	1.0	Υ
		Discovery_Compliance	6604833	03-01-2012	03-01-2012	INSPECTION RI	ELATED SANITARY SURVEY	NONCOMMUNITY	02-2012 SANITARY SURVE	Y REPORT SUMTE	R CD	770 KB	1.0	Υ
0 🗆		Discovery_Compliance	3424819	04-09-2020	04-09-2020	INSPECTION RI	ELATED SANITARY SURVEY	NONCOMMUNITY	03-04-2020 3424819 SALT	SPRING MARIO	V CD	354 KB	1.0	Υ
0 🗆		Discovery_Compliance	3424952	04-28-2020	04-28-2020	INSPECTION RI	ELATED SANITARY SURVEY	NONCOMMUNITY	03-2-2020 3424952 FAITH	BAPTIS MARIO	V CD	424 KB	1.0	Υ
$\circ \Box$		Discovery_Compliance	3421503	04-28-2020	04-28-2020	INSPECTION RI	ELATED SANITARY SURVEY	NONCOMMUNITY	03-20-2020 COMPLIANCE	LETTERS MARIO	V CD	342 KB	1.0	Υ

- Showing all results matching what you selected in the search fields.
- Click on the radio button or the file type to view a document.
- Click the arrow button next to view in the operations drop-down menu to open and view the document in its native format.



The Ellipsis Tab

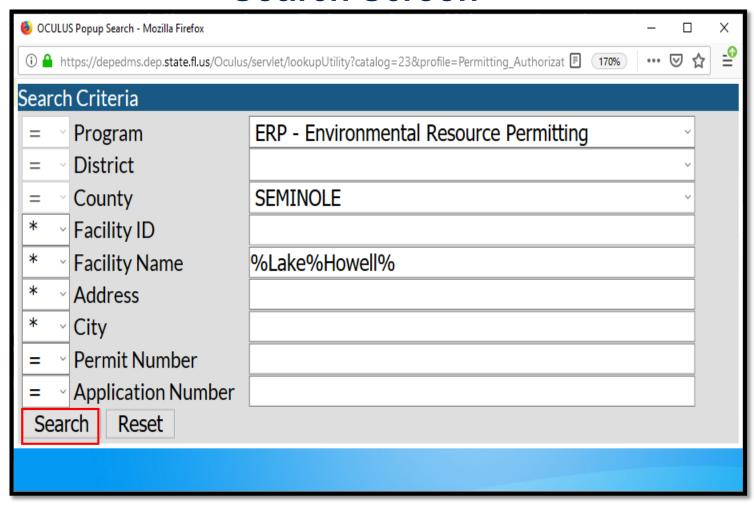
	<u>By</u>	By Property										
OCULUS Search	Actions Tools	Help	Logout		OCULUS	Search	Actions	Tools	Help	Logout		
Search												
Catalog	Sort By Document Da	te Type	Any ~		Search							
Air Asbestos	Created MM-DD-YYYY				Scarcii							
Beaches & Coastal Systems DSL Public Lands					Catalog	I I I I I I I I I I I I I I I I I I I	Sort By County Creator	~	Type Folder Name	Any	v	
DSL Revenue Processing Management ERP - Environmental Resource Permitt	Search Clear County	= *	~		ERP - Environmental Resor	urce Permitti	Created MM-DD-Y	YYY	_	MM-DD-YYYY		
Search By	District	= ~ ~			Mining & Minerals Regulati	ion						
Profile	Facility-Site ID Document Date	From MM-DD-YYYY	PD 1000		NPDES Storm Water Nonpoint Source Managem	nent	Search Clear					
Profile	Received Date	From MM-DD-YYYY			OEP - Office of Ecosystem		County	= ~	v			
Administrative Construction_Operation Mgmt	Document Type	= *		0	Search By		District	= ~	v			
Discovery_Compliance Enforcement_Legal Fiscal	Contractor ID	= -			Property	·	Document Type	= *			0	
Permitting_Authorization	PSD Number Permit Type	= '					Facility-Site ID	= -				
	Facility Type	* ,		O	Property					_		
	Application Number	= -			County District		Search Clear					
	Permit Number	=, *			Document Date							
	404 Review Office	=			Document Subject Document Type	_						
	Document Subject	= *			Facility-Site ID							
	Search Clear				Facility Typo	٧						

- If the location of the file or the exact site name is unknown, select the ellipsis (three dots) in the gray square tab.
- Select the catalog and search by profile or property options and click the tab which will bring up a new window.



- Search any program, any district, any county, any property and any profile all at once.
- The button options on the left include either a * or =.
- The = will return a search with only those matching exactly what you type in the field.
- The * will return a search that includes any words typed into the search field.

Search Screen





- This will bring up the facilities associated with the search criteria selected.
- Click on the radio button for the selected facility/site ID to populate it in the main search screen.
- The user has the option to search again.

Search Results						
PROGRAM	ID	NAME	CITY	COUNTY	DISTRICT	ADDRESS
ERP - Environmental Resource Permitting	ERP_137257	LAKE HOWELL ARMS (ERP)	N/A	SEMINOLE	CD	N/A
ERP - Environmental Resource Permitting	_	LAKE HOWELL ARMS	CASSELBERRY	SEMINOLE	CD	SR 436
FRP - Environmental Resource Permitting	ERP_209195	LAKE HOWELL ARMS CONDOMINIUM, LTD.	CASSELBERRY	SEMINOLE	CD	700 GEORGETOWN DRIVE
ERP - Environmental Resource Permitting	ERP_364084	LAKE HOWELL SHORELINE	CASSELBERRY	SEMINOLE	CD	608 DESOTO DR
ERP - Environmental Resource Permitting	ERP_380598	LAKE HOWELL LANE - CANAL CROSSING	MAITLAND	SEMINOLE	CD	LAKE HOWELL LANE
ERP - Environmental Resource Permitting	ERP_393348	LAKE HOWELL CONDOMINIUM	CASSELBERRY	SEMINOLE	CD	700 GEORGETOWN
ERP - Environmental Resource Permitting	PATS_105597	LAKE HOWELL CENTER	N/A	SEMINOLE	CD	N/A
ERP - Environmental Resource Permitting	PATS_109577	LAKE HOWELL SQUARE	N/A	SEMINOLE	CD	N/A
ERP - Environmental Resource Permitting	PATS_110690	LAKE HOWELL SQUARE	N/A	SEMINOLE	CD	N/A
ERP - Environmental Resource Permitting	PATS_49858	LAKE HOWELL ARMS CONDOS	N/A	SEMINOLE	CD	N/A
ERP - Environmental Resource Permitting		BONAIRE DEVELOPMENT/LAKE HOWELL	N/A	SEMINOLE	CD	N/A



The Ellipsis Tab

Logout

06-27-2019

06-27-2019

Facility/Site ID# Populated Search Screen

O C U L U S

- The user may re-select a property or refresh the page by clicking the search button on the top of the page next to the logo.
- Click Search to populate results.

Search Results

ERP - Environmental Resource Permitting (6) V Results/Page 10 V

Permitting_Authorization ERP_209195 05-01-2012

Permitting_Authorization ERP_209195 05-07-2012

Permitting Authorization ERP 209195 06-27-2019

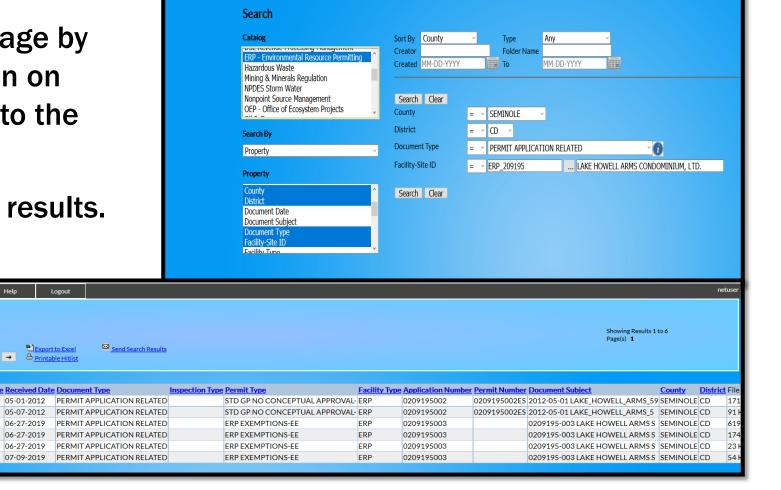
Permitting Authorization ERP_209195 06-27-2019

Permitting Authorization ERP 209195 06-27-2019

Permitting Authorization ERP_209195 07-09-2019

OCULUS

Search Results

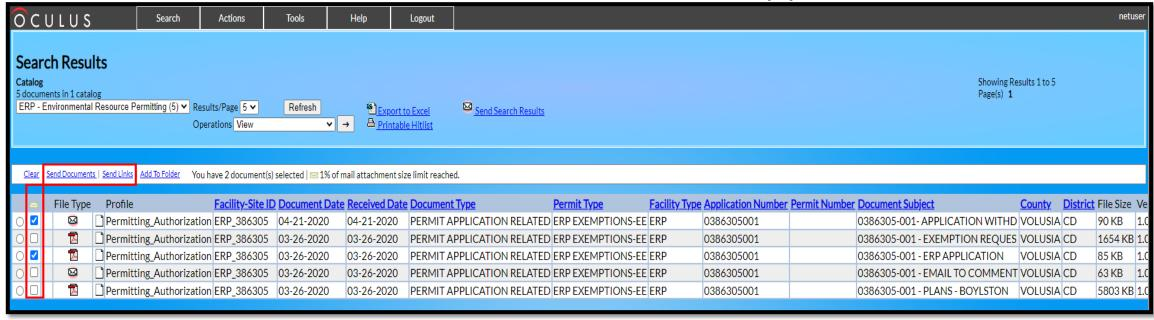


Help

Actions



Send a Document or a Link(s)



- Click the check box between the radio button and file type for each desired document.
- Click either "Send Documents" or "Send Links."
- Check how much of the total size limit the documents would reach as e-mail attachments.

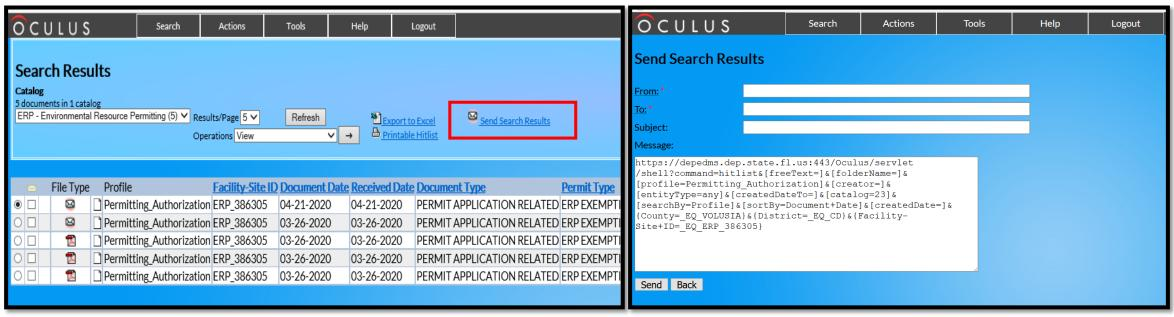


	Send	a Doc	<u>ument</u>			Send a Link(s)							
OCULUS	Search	Actions	Tools	Help	Logout	OCULUS	Search	Actions	Tools	Help	Logout		
Send Document						Send Link							
From: *						From: *							
<u>To:</u> *						<u>To:</u> *							
Subject:						Subject:							
Message:						Message:							
						https://depedms.dep.state.f command=getEntity&[guid=23. [profile=Permitting_Authori https://depedms.dep.state.f command=getEntity&[guid=23. [profile=Permitting_Authori	776736.1]& zation] l.us:443/Oculus/ 765816.1]&						
Attachment: RE Send* Back	_ Electronic Notificatio	on of receipt_BOY	LSTON AVE BEAC	H API		Send Back			<u> </u>				

- Fill in the "From:" with the sender's email address, the "To:" with the recipient's email address, the "Subject," and any desired text into the Message box (if sending link(s), click enter before or after the link(s) to create space for the message).
- Click Send.
- A link to an individual document always ends with a "]".
- You can also copy and paste links into other applications.



Send an Entire File

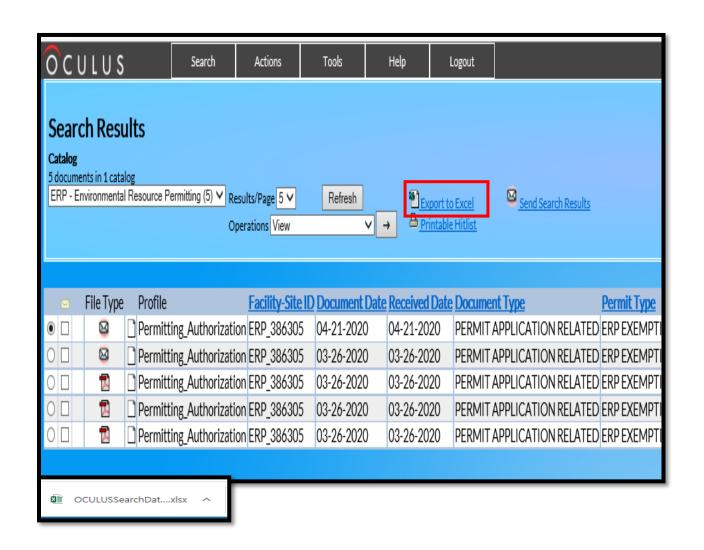


- Click "Send Search Results."
- Fill in the "From:" with the sender's email address, the "To:" with the recipient's email address, the "Subject," and any desired text into the Message box (if sending link(s), click enter before or after the link(s) to create space for the message).
- Click Send.
- This link ends with a }. If it ends with a], click Back and recreate the link by clicking Send Search Results.
- You can also copy and paste links into other applications.



Export to Excel

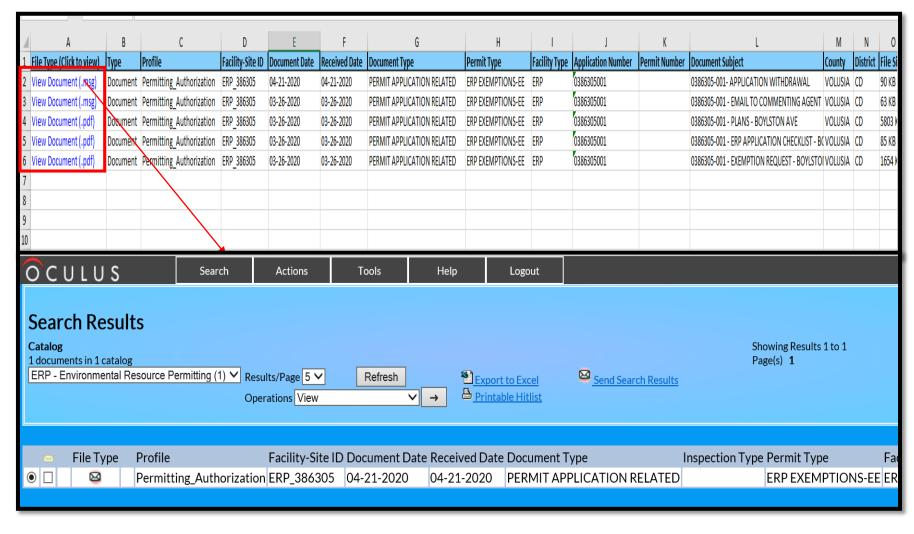
- 1. Click Export to Excel.
- 2. Download and save to view OR email as an attachment.





Export to Excel

 Click on column A of the file. Click
 View Document to view the document in OCULUS.





- Always clear the search before beginning.
- The user may type "today" in the date box instead of the current date.
- The broader the search the better.
- You can type in the date as mmddyyyy instead of using the calendar feature.
- If a document type within a specific profile does not appear, the wrong catalog may have been chosen.
- If OCULUS appears not to be working, give it 10 minutes and try again.
- OCULUS mass uploads are done at night which slows down OCULUS considerably.



- Maintained by DEP.
- Accessible via internet.
- Document management system.
- Links to every database.
- Updates instantly and nightly.
- Is required by statute.
- Can export searches.
- Over 25,000 different formats acceptable; however, to date, movies or voice records cannot go into OCULUS.
- There is a size limitation on documents going into OCULUS (250 MB). This is especially important when using the business portal for document submittal.



- Air facility ID numbers always start as AIR_0 followed by six digits 0090049
 - For Permit No. 0090049-011-AF or 0090254-001-AC
 - Search as AIR_0090049 or AIR_0090254
- Environmental Resource Permitting (ERP)
 - Permit No. 64-386305-001 or 0386305-001-EE
 - Search as ERP_386305
- National Pollutant Discharge Elimination Systems (NPDES) Storm Water
 - FLR20BX53-001-CGDL or FLR05H994-001-MSP
 - Search as FLR20BX53 or FLR05H994
- State 404 Programs
 - 0398428-001-SFI-32 or 0397077-001-SFG-40
 - Search as ST404_398428 or ST404_397077



Wastewater:

- For Industrial Waste = FLA = IW FLA934437-002-IW9B
 - Search as FLA934437
- For Domestic Waste = FLA/FLO = DW FLA349739-004-DW3P/FL0172090-032-DW1P
 - Search as FLA349739/FL0172090
- For Dewatering = FLG07 = DEW FLG072722-002-IWF/MT
 - Search as FLG072722
- For Petroleum = FLG9 = PES FLG914942-001-IWPT
 - Search as FLG914942
- For Concrete Batch Plant = FLG11 = CBP FLG110825-003-IWCB
 - Search as FLG110825

OCULUS Examples of H

Examples of How to Use Permit ID Numbers

- Search in Document Subject and change the = to * from the drop down box for:
 - Wastewater Collection Systems 0384209-005-DWC/CG search as 0384209-005
 - Potable Water 0025192-1794-DSGP or search as 0025192-1794
 - Solid Waste 0161263-021-SC-01 search as 0161263-021
 - Underground Injection Control 0345378-004-UC search as 0345378-004

