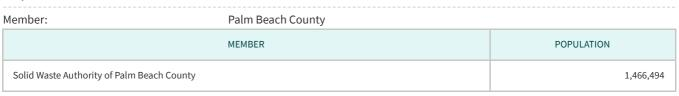
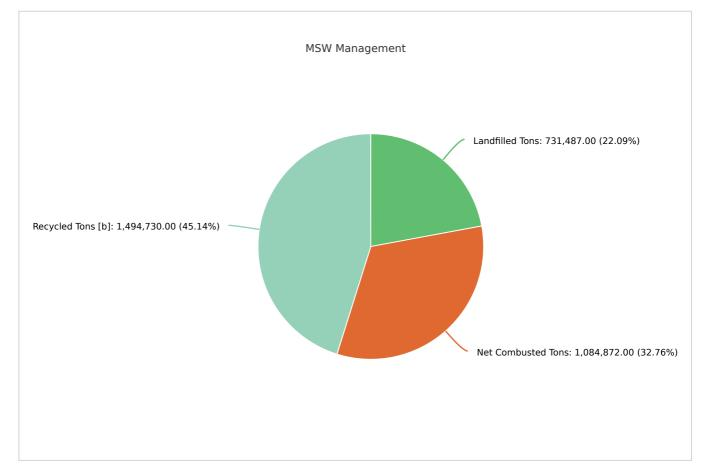
FLORIDA DEP COUNTY REPORTS COUNTY OVERVIEW REPORT

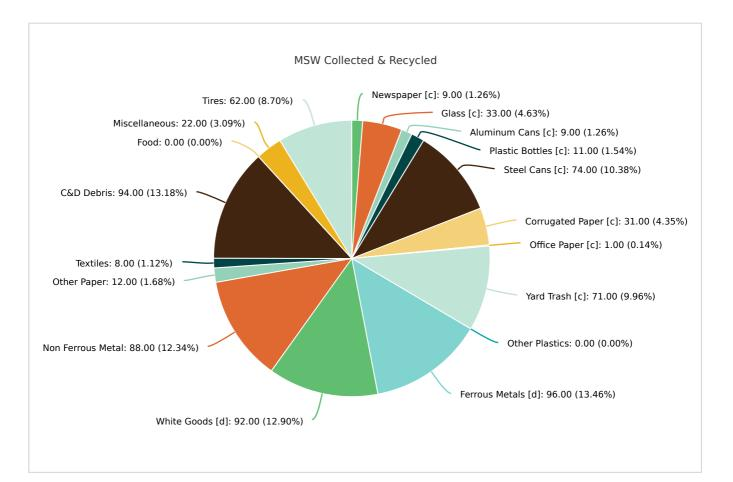
Population





MSW Management

Member:		Palm Beach County				
	LANDFILLED TONS	NET COMBUSTED TONS	RECYCLED TONS [B]	STOCKPILED TONS	TOTAL	TOTAL POUNDS PER CAPITA PER DAY
	731,487.00	1,084,872.00	1,494,730.00		3,311,089.00	12.37



MSW Collected & Recycled

Member:	Palm Beach County		
MATERIAL TYPE	TONS OF MSW COLLECTED	TONS OF MSW RECYCLED	% MSW RECYCLED
Newspaper [c]	30,462.00	2,610.00	9%
Glass [c]	69,533.00	22,662.00	33%
Aluminum Cans [c]	20,529.00	1,865.00	9%
Plastic Bottles [c]	64,235.00	6,978.00	11%
Steel Cans [c]	11,258.00	8,313.00	74%
Corrugated Paper [c]	194,030.00	60,649.00	31%
Office Paper [c]	60,262.00	501.00	1%
Yard Trash [c]	469,513.00	331,876.00	71%
Other Plastics	271,509.00	804.00	0%
Ferrous Metals [d]	98,339.00	94,810.00	96%
White Goods [d]	19,535.00	18,027.00	92%
Non Ferrous Metal	25,826.00	22,764.00	88%
Other Paper	325,811.00	38,211.00	12%
Textiles	76,155.00	5,740.00	8%
C&D Debris	815,190.00	765,908.00	94%
Food	320,845.00	0	0%

Miscellaneous	395,675.00	86,667.00	22%
Tires	42,382.00	26,345.00	62%
Process Fuel [e][f]		0	
Total	3,311,089.00	1,494,730.00	45.14

Traditional Recycling Rate

lember:	Palm Beach County			
		RECYCLING RATE (%)	UNIT	
A. Adjusted County Recycling	g Rate Calculation (excluding renewable energy credits)	·		
i. Unadjusted County Recycli	ng Rate by means other than renewable energy	46.58	%	
ii. Total tons of waste used fo	or process fuel. (Process Fuel only)	0	tons	
iii. Process Fuel		0	%	
iv. Line A(i) minus line A(iii)		46.58	%	
Adjusted Recycling Rate		46.58	%	
B. Adjusted County Recycling Rate Calculation				
i. Unadjusted County Recycli	ng Rate (including renewable energy)	74.41	%	
ii. Process Fuel		0	%	
iii. Line B(i) minus line B(ii)		74.41	%	
Adjusted Recycling Rate		74.41	%	
C. Overall County Adjusted Recycling Rate				
		74.41	%	

Renewable Energy Recycling

Member: F		Palm Beach County		
		TONS	RECYCLING CREDIT (%)	
	Waste to Energy [jj]	921,232.84	37%	

Yard Trash Disposed in a Landfill

Member: Palm Beach County			
		TONS	RECYCLING CREDIT (%)
Landfill Ga	as used to Generate something other than Electricity [ss]	47,719.19	2%

Participation Rates

Member: Palm Beac	h County	
	# UNITS	PARTICIPATION RATE (%)
Residential Single Family (curbside only)	326,657.00	50%
Residential Multi Family (curbside only)	365,594.00	50%
Commerical	· · · · · · · · · · · · · · · · · · ·	

Scheduled Recycling Service Collection	83,775.00	60%
On Call Recycling Service Collection	0	